RESEARCH



Kinetic modeling of a heterogeneous Fenton-type oxidative treatment of complex industrial effluent

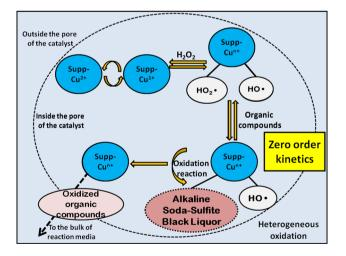
Laura Covinich¹ · Fernando Felissia¹ · Paola Massa² · Rosa Fenoglio² · María C. Area¹

Received: 12 October 2017 / Accepted: 6 September 2018 © The Author(s) 2018

Abstract

This work proposes a kinetic model for the reactions involved in the heterogeneous copper-based Fenton-type oxidation of mixed recalcitrant compounds in a real industrial effluent from the alkaline sulfite treatment of wood. This kind of treatment is unusual in this industry due to the complexity of the effluents and the high costs involved in total mineralization of the organic matter. Nevertheless, conversion of recalcitrant to degradable compounds and catalyst recovery can make the difference. The complexity of the effluent and the great number of compounds formed as intermediates, make extremely difficult the identification and quantification of the individual reactions that occur during oxidation. To solve this drawback TOC parameter was used as a representative measurement. To verify the level of TOC degradation produced by the heterogeneous catalysis reaction, experiences of homogeneous catalysis and adsorption were accomplished. The studied temperature range was 45-80 °C. A "two-step" kinetic model was applied to TOC reduction in heterogeneous and homogeneous oxidations, admitting two sequential steps of oxidation: a first fast stage ("seconds stage") followed by a slow one ("minutes stages"). Kinetic constants were obtained for both processes and activation energies were also determined for the "minutes stage" step (33.17 kJ/mol and 15.13 kJ/mol, respectively). Homogeneous catalysis studies confirm mass transfer limitations in heterogeneous oxidations. Experiences of adsorption of organic matter on CuO/γ -Al₂O₃ catalyst demonstrated that this phenomenon is exothermic and cannot be neglected. The activation energy of adsorption was determined as 7.32 kJ/mol. Catalysts were characterized through SEM, EDS, XRD, FTIR, and TGA.

Graphical Abstract



Keywords Advanced oxidation · Alkaline sulfite wood treatment · Heterogeneous Fenton type reactions · Recalcitrant compounds · Kinetics



Extended author information available on the last page of the article

Cellulose, hemicelluloses, and lignin are the main components of wood. Cellulose is a polymer consisting of D-glucopyranosyl units. Hemicelluloses are a mixed group of both linear and branched sugars heteropolymers. Lignin is an amorphous, aromatic, water-insoluble, heterogeneous, three-dimensional, and cross-linked polymer. Wood has also other minor components named as extractives, as they are easily extracted by water or solvents. One of the usual processing of wood for printing paper production is the alkaline sulfite pulping process, in which wood chips are impregnated with sodium hydroxide and sodium sulfite (pH 9–10), and they are subsequently mechanically refined. This treatment, named as chemimechanical process, combines chemical action prior to mechanical action. Since the chemical charge and the organic dissolved matter is not enough as to implement a chemical recovery system, diluted spent liquors are generally treated in the effluent system [1-5].

Advanced Oxidation Processes (AOP) have proved to be interesting options to degrade or mineralize hazardous compounds present in this kind of effluent. These processes differ from each other in the source of radicals HO·, which is their main feature. Hydroxyl radicals (HO·) present high reactivity and low selectivity during oxidation [1], [6-9].

Classical Fenton was developed in the 1890s and consists of iron species combined with hydrogen peroxide to oxidize organic matter [10]. Iron catalysts require strong acidic conditions (pH < 4) to avoid leaching and sludge formation. On the contrary, the copper-based catalyst can work within a broad range of pH and offer good operational stability, so they are an excellent choice for the degradation and oxidation of organic recalcitrant matter [11] (see Table 1).

Heterogeneous catalysts use solid supports to deposit the active phase which activates the H_2O_2 , thereby avoiding the complexity and economical cost of separate the catalyst from the reaction medium. Among the possible options, mesoporous γ -Al₂O₃ presents high surface area and strong interactions active phase-support. As support of CuO particles, it minimizes copper ions leaching into the reaction medium [23–25].

No information has been found regarding the application of the system CuO/γ -Al₂O₃-H₂O₂ on effluents from the industrial alkaline sulfite treatment of wood, known as chemimechanical pulping. As these processes do not have a chemical recovery system, spent liquors are generally discharged into the receiving body. The catalytic oxidation

Table 1 Summary of several copper-based systems which have been used in oxidation reactions

Catalyst	Target compound	Experimental conditions	Outcomes	Ref
CuSO ₄	Benzylic alcohols (3 mmol)	1 mol% of catalyst, 1 mL of H ₂ O ₂ [30%], 80 °C	Conversion=90%	[12]
Copper oxide nanoparticles	Methylene blue, basic cationic dye, (14.4 µM)	1.0 ± 0.1 mg of catalyst, 0.15 mL/min of H ₂ O ₂ , 25 °C	Conversion > 90%	[13]
Cu/MCM-41	Phenol (100 mg/L)	0.15 g of catalyst, 0.306 ml of H ₂ O ₂ [35%], 20 °C, UV of 8 W and 365 nm	Conversion > 70%	[14]
[Cu(sal-ambmz)Cl]-zeolite	Styrene (0.005 mol)	15 mg of catalyst, 0.15 mmol of H_2O_2 [30%], 75 °C	Conversion = 56.7%	[15]
[Cu(sal-ambmz)Cl]-zeolite	Methyl phenyl sulfide (0.005 mol)	5 mg of catalyst, 0.005 mmol of H_2O_2 [30%], 75 °C	Not reported	[15]
[Cu(sal-ambmz)Cl]-zeolite	Phenol (0.05 mol)	25 mg of catalyst, 0.05 mol H ₂ O ₂ [30%], 80 °C	Conversion = 42%	[15]
Copper complexes	Methyl orange, azo dye $(2 \ 10^{-5} \text{ M})$	3.11 10^{-6} M of catalyst, 2.40 10^{-2} M of H ₂ O ₂ , UV light, 300 W	Conversion = 80%	[16]
Ordered mesoporous $CuFe_2O_4$	Imidacloprid (10 mg/L)	0.3 g/L of catalyst, 40 mM of H ₂ O ₂ [30%], 30 °C	Conversion > 90%	[17]
Cu ₂ (OH)PO ₄	Direct Brown 2 ($(NH_4)_2HPO_4$) (20 mg/L)	100 mg of catalyst, 0.8 mL of H ₂ O ₂ [30%], 50°C	Conversion=93.2%	[18]
CuO/ γ-Al ₂ O ₃	Phenol (200 mg/L)	20 g/L of catalyst, 15 mM of H ₂ O ₂ [30%], 70°C	Conversion= 97%	[19]
CuSO ₄ / glucaric acid	Remazol Brilliant Blue R, Anthraqui- none (100 mg/L)	10 mM/ 15 mM of catalyst, 200 mM of H ₂ O ₂ [30%]	Conversion=98%	[20]
CuO/γ-Al ₂ O ₃	Black 5, azo dye (100 mg/L)	0.20 g of catalyst, 40 mM of H ₂ O ₂ [30%], 21 °C	Removal = 90%	[21]
CuO/ Li_2O - γ - Al_2O_3	Methylene blue (0.025 mM)	33.6 mg/L of the copper active phase, 0.05 M of H ₂ O ₂ [30%], 25 °C	Conversion > 90%	[22]



of mixed recalcitrant compounds in industrial effluents is unusual because of the complexity of the effluents and the high costs involved in the total mineralization of the organic matter. Nevertheless, the conversion of recalcitrant to easily degradable compounds and the recovery of the catalysts can make the difference. Therefore, the study of the behavior of the industrial effluent with this oxidative system and the determination of the kinetic parameters for its application is a key step for the subsequent design of a treatment plant.

The amount and complex nature of compounds formed as intermediates during the oxidation process make extremely difficult the identification and quantification of the individual reactions produced during oxidation. The aim of this work was to propose a kinetic model for the reactions involved in the heterogeneous copper-based Fenton-type oxidation of mixed recalcitrant compounds in an industrial effluent from the alkaline sulfite treatment of wood, using Total Organic Carbon (TOC) as representative of the quantitative evolution of organic matter throughout oxidation.

Homogeneous systems are more efficient in the oxidation of compounds because of the single phase [26], [27]. Studying this system allows to know the maximum conversion (always considering that metal species are different in both systems) and to check for mass transfer resistance as result of the introduction of another phase. Homogeneous copperbased oxidations were, therefore, analyzed to verify the catalyst effect on the oxidation rate and to evaluate eventual mass transfer limitations because of the heterogeneous system.

Adsorption on the support as result of attractive forces is always possible [28], so it is also important to verify whether TOC reduction is only produced by oxidation or if there is any adsorption component, and how it varies at different temperature and pH conditions.

Materials and methods

Industrial effluent

The study involved a pulp and paper integrated mill, "Papel Prensa S.A.", located in San Pedro, Argentina, which produces 132,000 ton/year of soda-sulfite chemimechanical pulps from a mixture of willows, poplar, and eucalyptus, and recycled newspaper. The effluent of the mill comprises several streams: (1) liquid waste from deinking plant; (2) water from wood treatment; (3) black liquor from the chemical treatment of wood (pH 7–8, deep red color, mainly composed of extractives and lignin derived from the product of the chemical reaction between wood and pulping liquor); (4) effluent from chemimechanical pulp washing; (5) effluent from the bleaching plant; (6) white water from the paper making section. As stream 3 contains the highest polluting load, this work was performed simulating the effluent with dilutions of spent liquor 3), using a liquor/water ratio of 1/50. The liquor was stored in plastic containers and it was used without filtration. The temperature of this real effluent in the point of the treatment is about 60–70 °C.

Synthesis and characterization of supported catalysts

Commercial γ -Al₂O₃ (SASOL) pellets (1.8 mm in diameter and 200 m²/g of surface area) were used as support and were impregnated using an aqueous solution of Cu(NO₃)·2.5H₂O (Riedel-de Haën, p.a.) as precursor. The incipient wetness impregnation method comprises mixing the support with an aqueous solution containing an appropriate amount of salt so that, after calcination, the catalyst contains the required metal content. The volume of the prepared solution is equal or slightly smaller than the pore volume of the support. The maximum load is limited by the solubility of the precursor in the solution. Solids were air dried for 24 h, oven dried during 24 h at 120 °C, and finally calcined during 4 h at 900 °C in air atmosphere.

The support and the catalysts were characterized using the following techniques: Surface areas were calculated from N₂ adsorption isotherms at – 196 °C. Oxide structures and cluster size of the synthesized metal oxides supported on alumina were determined by techniques of powder XRD. The main peaks corresponding to the aluminum oxide (gamma phase) are $2\theta = 66.7^{\circ}$ (100), 46.1° (80), 37.4° (60), and 39.7° (30). The surface morphology and elemental composition of the catalysts were examined by means of a scanning electron microscope (SEM) and by energy dispersive X-ray spectroscopy (EDS).

The organic matter removal from the used catalysts was accomplished by Thermogravimetric Analysis, the measurements were carried out from 25 to 900 °C under air current (20 mL/min; 10 °C/min). The nature of carbonaceous deposits was explored by Fourier-transformed infrared spectroscopy and recorded over the spectral range 4000–600 cm⁻¹. Solid samples were prepared by the KBr pellet method.

Fenton-type oxidations and adsorption trials

The stoichiometric H_2O_2 concentration respect to the Chemical Oxygen Demand (COD) value was 1.98 g/L. It was calculated assuming complete mineralization of COD to CO_2 and H_2O . The theoretical amount of hydrogen peroxide estimated for total TOC oxidation is 2.43 g/L. The studied initial doses of H_2O_2 were: sub-stoichiometric I (1.78 g/L; H_2O_2 :COD ratio of 0.9:1), over-stoichiometric II (2.43 g/L; H_2O_2 :COD ratio of 1.2:1), and over-stoichiometric III (3.54 g/L; H_2O_2 :COD ratio of 1.8:1).

A PYREX glass batch reactor of 250 mL with a glass stopper equipped with a condenser, a thermocouple, and



pH meter was used. To minimize external mass transport effects, experiments were carried out with a high-speed stirring. Testing was performed in contact with air, at atmospheric pressure. The reaction volume was 100 mL.

Heterogeneous experiments were conducted using catalyst pellets. Initial time was recorded when the catalyst was added to the liquid inside the batch reactor, and the system reached the reaction temperature. Time zero was recorded when H_2O_2 was added, initiating the oxidation reaction.

A series of preliminary tests (blank trials) were carried out with the effluent and the support to be used for the preparation of the catalyst (γ -Al₂O₃ + H₂O₂ + industrial liquor; H_2O_2 + industrial liquor; γ -Al₂O₃ + industrial liquor). Due to the lack of background of the Fenton-type treatment for the oxidation of this kind of industrial liquor, the presence and/ or the influence of non-catalytic processes such as adsorption onto γ -Al₂O₃ were analyzed. In addition, the thermal decomposition of the liquor was analyzed under extreme temperature conditions (80-85 °C).

Adsorption studies of the industrial liquor-CuO/y-Al₂O₃ system were also performed without hydrogen peroxide addition.

Homogeneous oxidations were performed with 0.0365 g of Cu(NO₃)·2.5H₂O (Riedel-de Haën, p.a.), equivalent to 100 ppm of supported copper used in heterogeneous reactions.

Liquid samples of 2.5 mL were taken according to appropriate time intervals and were immediately analyzed. Total oxidation time was 240 min. The analyzed response throughout the reaction was the percentage of total organic carbon reduction (TOC % reduction).

Analytical methods

Solids were determined according to Tappi T629. The inorganic content was assessed by determining the ashes at 525 °C according to Tappi T211. The color of the effluent was measured by the absorbance at 450 nm (TECHCOMP spectrometer). COD was measured following the technique SM 5220-B (Standard Methods for the Examination of Water and Wastewater, 17th edition). Organic acids and peroxide consumption during the reaction, were quantified by HPLC (Waters Corp. Massachusetts, USA) using an Aminex-HPX87H column under the following conditions: 4 mM H₂SO₄ as eluent, flow rate of 0.6 mL/ min, 35 °C, and UV Diode Array detector (organic acids at 210 nm and aromatic compounds at 254 nm). Total Organic Carbon (TOC) technique was used to measure the organic compounds, using a TOC analyzer (Shimadzu, TOC-VCPN model).

Kinetic study of Fenton-type reactions

The rate and the order of the heterogeneous catalytic oxidation reactions were obtained using the linear form of "n" order reactions. The order of the reaction was determined by fitting the equations to the experimental data, verifying the coefficient of determination (R^2) . Statgraphics software was used for curves fitting.

Results and discussion

Effluent characterization

Initial TOC and COD of the simulated effluent were 433 mg/L and 931 mg/L, respectively. The main characteristics of the industrial spent liquor are shown in Table 2.

The hardwood mixture used by the mill is characterized by their extractives rich in hydrolyzable tannins, condensed tannins, flavonoid-based steroids (some esterified with fatty acids) and triterpenes. The industrial effluent contains sugars, low molecular weight polyoses, and several recalcitrant compounds to microbiological treatment. COD of stream 3 is composed mainly of aromatic derivatives from extractives and labile lignin fractions, and acetic acid, most of them with unknown chemical structure [1].

Catalyst characterization

The analysis of X-ray diffraction (Fig. 1) of calcined CuO/ γ -Al₂O₃ catalyst (before and after reaction) revealed only the presence of the characteristic peaks of the γ -Al₂O₃ phase, probably due to the low concentration of impregnated active phase and its good dispersion onto the support [29]. Despite the high calcination temperatures, the effects of sintering by the thermal treatment were negligible, evidenced by the final BET area of the homemade catalyst (170 m^2/g). The composition of the prepared catalyst via spectrometry and

Table 2 Chemical characteristics of the spent liquor

Parameter	Value	SD
Total soluble solids (g/L)	61.1	0.0
pH	7.4	0.0
COD (mg/L)	46,550	0.1
TOC (mg/L)	21,665	0.3
Ashes at 525 °C (% of total soluble solids)	52.3	0.0
Acetic acid (g/L)	23.6	0.0
Formic acid(g/L)	0.3	0.0
Propionic acid (g/L)	0.6	0.0

SD standard deviation



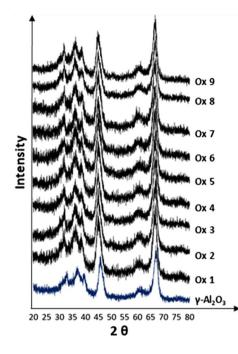


Fig. 1 XRD pattern for the catalyst used in the kinetic study (Ox1 to Ox 9 are defined bellow in Table 3)

energy dispersive X-ray determined by surface mapping and as the average of 330 points from the surface to the center of the pellets is shown in Fig. 2. Active phase remained almost constant through all the distance, indicating a uniform distribution of copper species [30]. This diffusion of active species to inner zones of the support is probably a consequence of the high calcination temperature [31]. According to Fig. 2, the average pore size is nearly identical to the alumina support, indicating adequate diffusion of copper species.

Kinetic study of TOC evolution by heterogeneous oxidation

The control trials performed showed a negligible TOC conversion (less than 0.3% of conversion in all trials), therefore, there is no adsorption mechanism onto the catalytic support. No thermal decomposition of the liquor was verified (evidenced by the negligible TOC and COD reduction of the liquor). Catalyst mass and active phase content were analyzed in a previous work through an experimental design, to find their impact on TOC and COD reductions. Between the two tested points, the catalyst mass did not have a significant effect on TOC and COD reduction, and the higher active phase tested showed better performance in oxidation trials [32], then, 0.5 g/L of 2.5% CuO/ γ -Al₂O₃ were used.

The identified species in the chemimechanical black liquor (such as acetic acid, oxalic acid, sulfur compounds, sodium carbonate and other salts) [4], [5] are recalcitrant and interfere the Fenton oxidation process [33], avoiding a total mineralization [34], [35]. As complete mineralization would be then very expensive to achieve, the intention of this work was to reduce the organic content of the effluent (not its complete elimination), allowing the application of this process at the mills. As a consequence, initial doses of H_2O_2 were applied considering the feasibility of reducing costs.

The reaction temperature and H_2O_2 concentration are critical issues in Fenton and Fenton-type reactions [36], [37]. Since the oxidant reagent depletion is one of the main factors that influences oxidation efficiency, oxidation reaction conditions for the kinetic study were analyzed in terms of hydrogen peroxide consumption trough the " η parameter" used by several authors [38], [39]. It is defined here as the reagent consumption, considered as the amount of TOC (mg/L) and COD (mg/L) converted per unit of consumed H₂O₂ (g/L).

Substantial amounts of hydrogen peroxide were still present at the end of the experience at low temperature, reflecting a slow formation of radicals with the concomitant low reductions of TOC and COD (Fig. 3). On the contrary, high temperatures contribute to a faster copper-catalyzed conversion of H_2O_2 into radicals, which enhances black liquor oxidation degree, evidenced by high TOC and COD conversions [38].

The percentage of lixiviated copper was also reported in Fig. 3. Some authors state that the reactivity of the compounds to be treated is the main cause of leaching in heterogeneous reactions [40]. The optimum pH to prevent Cu from leaching from the support is close to neutrality [11] [41], Since the pH of the reactions oscillates between 6 and 7, it is possible that leaching is a consequence of the compounds reactivity. The catalytic reactions could have some homogeneous contributions if the leached copper is still catalytically active. According to Fig. 3, a strategy to reduce leaching is to increase the severity of the conditions of reaction, which also prevents the accumulation of compounds on the surface of the catalyst. This is a plausible option since unproductive reactions were not verified in the working conditions as the use of H₂O₂ was still efficient and the analyzed parameters (for example, COD) decreased. However, as the effect of copper leaching on the heterogeneous kinetic analysis was out of the scope of this study, homogeneous catalysis contributions are not going to be taken into account when determining heterogeneous kinetics models. Leaching of copper and its influence on TOC, COD and H₂O₂ reduction, are subject of a future work.

According to TOC evolution with time, two different tendencies of TOC depletion were found (Fig. 4): (1) An abrupt decrease up to 0.1 min (named "seconds stage"); (2) A smooth decrease from 0.1 to 240 min (named "minutes stage").

This mechanism probably indicates that the "seconds stage" corresponds to higher-order kinetics, and/or other



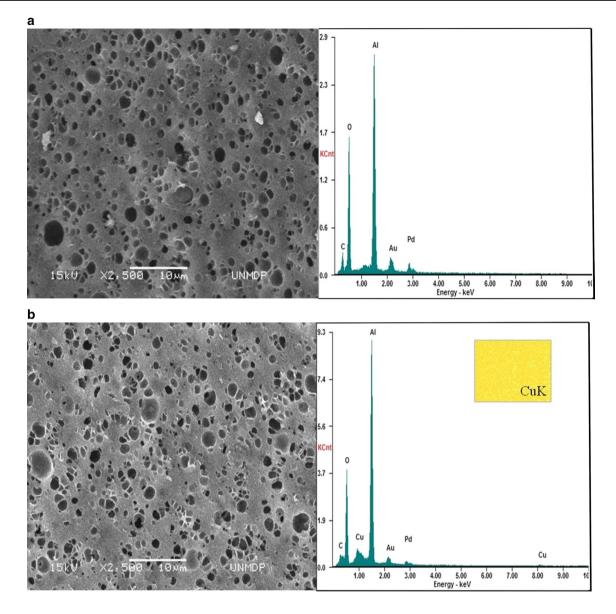


Fig. 2 SEM ($\times 2500$) image, EDS spectra and surface mapping of a. γ -Al₂O₃ and b. CuO/ γ -Al₂O₃ catalyst

reaction mechanisms take place [42]. The "two-step kinetic model" [43] which can be applied to TOC reduction, admits two sequential steps of oxidation, suggesting that reactions should be responsible for TOC degradation [44]. The reactions could be represented as follows:

$$A + H_2 O_2 \xrightarrow{k_{ss}} B \tag{1}$$

$$B + H_2 O_2 \stackrel{k_{ms}}{\to} C \tag{2}$$

Where unstable species easily oxidized are named as A, pollutants that are difficult to oxidize are designed as B, the desired final products (CO_2 and H_2O) are commonly

referred as C; k_{ss} and k_{ms} correspond to the "seconds stage" and the "minutes stage" kinetics constants, respectively.

As can be seen in Fig. 4, the rapid decrease in TOC concentration observed within the first 0.1 min approximately is so fast that would require specialized equipment and a more exhaustive analysis, to determine the order and the exact mechanism of the reaction.

TOC reduction during the first 0.1 min is a direct consequence of the severity of the initial conditions. The decrease during the first 0.1 min is attributed to the oxidation of extremely easily oxidizable compounds present in the black liquor. The same trend is observed during tests in homogeneous phase (discussed below). Unlike what happens in

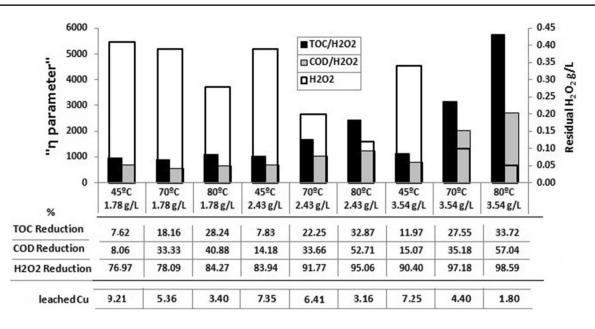


Fig. 3 " η parameter" at different temperatures and H₂O₂ doses

the oxidation reaction, this trend is not observed during the adsorption process (reaction without H_2O_2), so this TOC decrease should not be attributed to the adsorption of organic compounds on the catalyst surface (also discussed below).

This "two-step" kinetic behavior was also observed by other authors [45], who found that the kinetics of COD removal in a real stream (mix of several compounds) by heterogeneous Fenton oxidation presents an initial abrupt decrease of COD, followed by a smooth one. The "seconds stage" oxidation rate is fast probably due to the great availability of active sites in the catalyst [46]. The critical aspect of heterogeneous systems probably is the reaction between H_2O_2 and supported copper (Fig. 5). At the beginning of the reaction, all active sites on the surface are available, so HO· production and oxidation of the recalcitrant compounds occurs fast [47]. As the oxidation proceeds, the reaction in the pores is partially blocked, as evidenced by the slow reaction rate in the "minutes stage".

Considering TOC_A as the initial TOC value, TOC_B represents its value immediately after the "seconds stage".

Simple regression models for the "seconds stage" were tested to determine TOC_{B} dependence of the reaction conditions for each experimental point. TOC reduction was found to obey the following equation, where "Temp" is the working temperature, and " $[\text{H}_2\text{O}_2]_0$ " is the initial concentration of hydrogen peroxide (R^2 : 0.982):

$$TOC_B = \frac{1}{(2.21 * 10^{-3} + 1.13 * 10^{-6} * Temp * [H_2O_2]_0)}$$
(3)

Figure 6 compares the experimental and predicted TOC values from the "seconds stage", confirming the validity of the model.

Time-concentration curves for TOC reduction obtained for the oxidation reactions in the "minutes stage" period were fitted to potential models to obtain kinetic equations. In all cases, the oxidation rates can be described by pseudo-zero order kinetics. This kinetic model was observed at catalyst surface saturation by the reactants [48] and suggests that the rate of reaction in this study does not vary with the concentration of organic components.

Since the oxidation kinetics of the studied effluent corresponds to a pseudo-zero order model, some assumptions are needed to develop the kinetics analysis. It is assumed that HOconcentration reach a virtually constant value [49], that is, HOconcentration is considered in a pseudo steady-state condition [50]. The global kinetic of the reaction can be represented as follows:

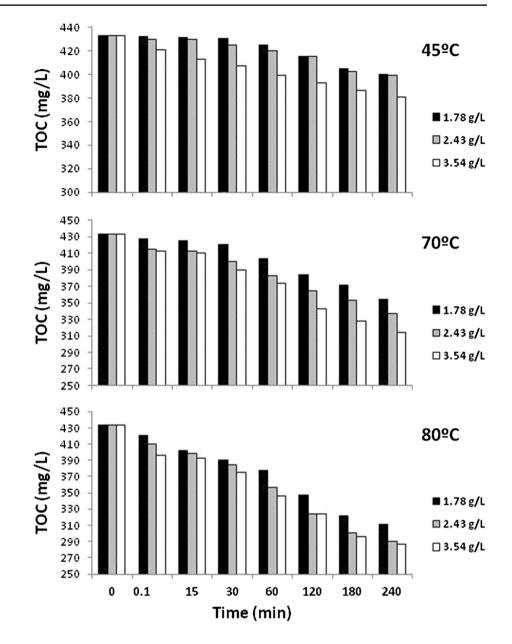
$$-\frac{\mathrm{d}C}{\mathrm{d}t} = -r = k_{OH}[\mathrm{HO}\cdot] = k \tag{4}$$

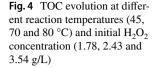
Where "*C*" represents the concentration of TOC species in Eq. (2), "*r*" is the reaction rate, " k_{OH} " is reaction kinetic rate constant and " k_{ms} " is the apparent pseudo-zero order kinetic constant.

Thus, the kinetic reaction for the "minutes stage" can be represented as (the parameter $R_{H_2O_2}$ in the following equation is defined bellow, in Eq. 6):

$$-r_{\text{TOC}_{C}} = -\frac{\text{dTOC}_{B}}{\text{d}t} = \frac{k_{\text{ms}}}{R_{\text{H}_{2}\text{O}_{2}}}$$
(5)







To assess the feasibility of reducing the treatment cost by reducing the H_2O_2 charge, a committed relationship between the maximization of H_2O_2 efficiency and the highest possible levels of TOC conversion was sought (Fig. 2). $R_{H_2O_2}$ can be defined as the ratio between the working hydrogen peroxide concentration " $[H_2O_2]_{0.Work}$ " and the over-stoichiometric concentration III " $[H_2O_2]_{0.Vork}$ " and the over-stoichiometric concentration III " $[H_2O_2]_{0.Vors}$ ", as:

$$R_{\rm H_2O_2} = \frac{\left[{\rm H_2O_2}\right]_{\rm 0Work}}{\left[{\rm H_2O_2}\right]_{\rm 0Over - stochiometric III}}$$
(6)

The final kinetic expression can be obtained from the integration of the Eq. (5) as follow:

$$TOC_{\rm C} = TOC_{\rm B} - \frac{k_{\rm ms}}{R_{\rm H_2O_2}} * time$$
(7)

Where TOC_{B} is the initial Total Organic Carbon of the minutes stage, and TOC_{C} is the final Total Organic Carbon at a certain time. Since this model does not discriminate between the refractory pollutants (mainly acetic acid) and oxidizable compounds in the initial mixture, the remaining TOC along the reaction is due to the presence of both.

Percentages of TOC reduction after 240 min of oxidation and kinetic constants of the respective equations at different experimental conditions are shown in Table 3. All catalytic reactions were accomplished without pH adjustment to record the natural tendency of the catalyst system.



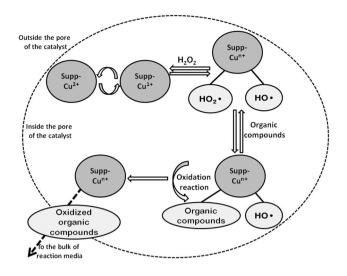


Fig. 5 Proposed mechanism of the oxidation reaction between H_2O_2 and supported copper Adapted from [22], [47]

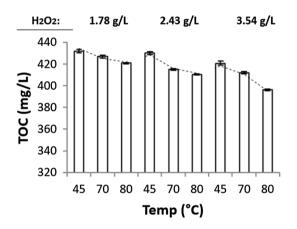


Fig. 6 Parity plot for TOC in the "seconds stage". The bars correspond to the experimental values, and the dotted lines correspond to the values calculated with the model

The pH values of the oxidation reactions were close to 7.3 in all cases, possibly due to both the recalcitrance of liquor compounds and to the interference of acetic acid and oxalic acid (presents as sodium salts), sulfur compounds, sodium carbonate and other salts on Fenton oxidation.

The Arrhenius expression, showing the relationship between the reaction temperature and the specific kinetic rate is expressed as follows:

$$k = A e^{\left(-\frac{E}{R*Temp}\right)}$$
(8)

Where

"k" is the kinetic rate constant (mg/L min).

"A" is the Arrhenius factor (mg/L min).

"E" is the Arrhenius activation energy (J/mol).

Table 3 TOC reduction after 240 min of reaction and experimental kinetic constants of the "minutes stage" reactions for each experimental condition

Trial	Temp (°C)	$\left[\mathrm{H_2O_2}\right](g/L)$	% TOC Red ^a	$k_{\rm ms}^{\rm b}$	R^2
Ox 1	45	1.78	7.62	0.145	0.977
Ox 2	70	1.78	18.16	0.313	0.983
Ox 3	80	1.78	28.24	0.447	0.963
Ox 4	45	2.43	7.83	0.136	0.977
Ox 5	70	2.43	22.25	0.329	0.965
Ox 6	80	2.43	32.87	0.513	0.944
Ox 7	45	3.54	11.97	0.151	0.917
Ox 8	70	3.54	27.55	0.245	0.953
Ox 9	80	3.54	33.72	0.479	0.947
Ox 10	45	2.43	22.97	0.343	0.964
Ox 11	70	2.43	41.45	0.416	0.907
Ox 12	80	2.43	47.34	0.482	0.913

Ox 1to Ox 9 corresponds to heterogeneous oxidations

Ox 10 to Ox 12 corresponds to homogeneous oxidations

^aTotal percentage of TOC reduction

 ${}^{b}k_{ms}$ in (mg/L min) for Ox 1 to Ox 9, and k_{ms} in (1/min) for Ox 10 to Ox 12

"R" is the gas constant (8.314 J/mol K).

"Temp" is the temperature of reaction (absolute).

Arrhenius activation energy indicates the minimum energy that the reactants must have for the reaction to proceed. It can also be interpreted as the energy barrier that molecules must overcome to transform reactants into products. For these oxidation processes the activation energy "E" resulted to be 33.17 kJ/mol, obtained by plotting $(\ln k_{\rm ms}/R_{\rm H_2O_2})$ vs $(1/{\rm Temp}(K))$ (R^2 :0.904).

The kinetic constant can be obtained from the experimental data as a function of the operating temperature by plotting $k_{\rm ms}$ vs Temp (K) (R^2 :0.999), confirming that the process is governed by the Arrhenius law:

$$k_{\rm ms} = 2 * 10^{-6} * e^{0.0356 * {\rm Temp}(K)}$$
(9)

The relationship between experimental and predicted TOC values from the "minutes stage", confirm the validity of the model, as shown in Fig. 7.

The kinetic constants of the simulated effluent degradation are significantly affected by temperature and $[H_2O_2]_0$, being higher at high values of these two parameters (Table 3). As the applied thermal energy increases, the rate of reaction increases according to the Arrhenius law. In these conditions, diffusion of reactants to active sites of the catalyst and diffusion of product from the active sites back to the reaction medium are favored [51], [52]. The increase in rate constants with [H₂O₂]₀ suggests that the percentage of TOC removal increases with the ratio H₂O₂:COD, due to the



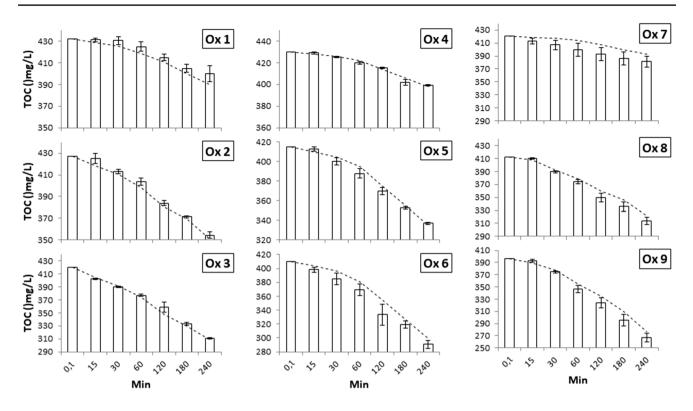


Fig. 7 Parity plot for TOC in the "minutes stage". The bars correspond to the experimental values, and the dotted lines correspond to the values calculated with the model

additional generation of HO· radicals [53]. No scavenging effect of HO· was observed by H_2O_2 in all the studied range.

A set of experiments were carried out to determine the effect of catalyst load in the heterogeneous system. The surface rate constant (k_{suf}) can be obtained from the ratio between the apparent rate constant for the minutes stage (k_{ms}) and the surface area of the catalyst [52].

$$k_{\rm suf} = \frac{k_{\rm ms}}{\rm SA}_{\nu} \tag{10}$$

$$SA_{v} = SA * C_{Cu}$$
(11)

Where:

"SA_v" is the catalyst surface area (m^2/L).

"SA" is the specific surface area (m^2/g) .

" C_{Cu} " is the copper content.

The values of $k_{\rm ms}$ were proportional to copper oxide concentrations in the reaction mixture and increased linearly with the increase of catalyst concentration: $i_{\rm ms}$: 5.39 10^{-04} for 0.1 g/L; $k_{\rm ms}$: 6.76 10^{-04} for 0.3 g/L; and $k_{\rm ms}$: 6.76 10^{-04} for 0.5 g/L. Final TOC as function of the amount of catalyst at 70 °C and H₂O₂ over-stoichiometric II concentration (as defined in II) correspond to: 379.9 mg/L, 359.0 mg/L, and 336.7 mg/L, respectively.

The long-term stability was analyzed in a series of five consecutive reactions, without thermal treatment between

🖉 Springer

reactions (performed at 70 °C and over-stoichiometric II concentration of H_2O_2). The catalysts used were filtered from the reaction medium (at the working temperature to prevent re-adsorption of compounds) and dried at room temperature during 24 h. TOC and H_2O_2 concentration (in % of reduction) at the end of each catalytic test can be seen in Fig. 8. Throughout the five cycles of oxidative treatment, a small induction phase was observed, which was more noticeable during the consecutive treatments. According to Fig. 8,

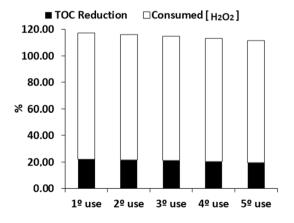


Fig. 8 TOC reduction and H_2O_2 consumed in five consecutive oxidation cycles

the catalyst remains catalytically active, with respect to the elimination of TOC and the efficient consumption of the oxidizing agent.

TOC reduction by homogeneous oxidations

In homogeneous catalysis, the catalyst is the same phase that the organic matter to oxidize. In these systems, the highest possible conversion of TOC can be found. Homogeneous and heterogeneous oxidation rates and activation energies

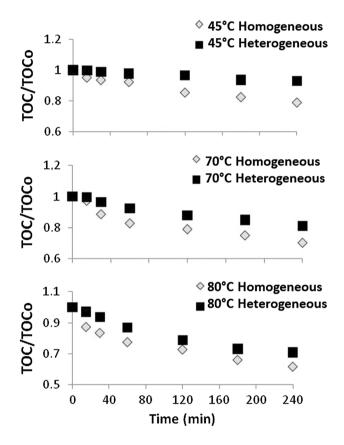


Fig. 9 Heterogeneous vs. Homogeneous oxidations (100 ppm of copper supported on γ -Al₂O₃ and in solution respectively, over-stoichiometric II doses of H₂O₂ in all trials)

were then compared to see the efficiency of the studied heterogeneous system.

As in heterogeneous oxidations, the variation of total organic carbon versus time can be divided into two stages: the first, in which TOC decreases abruptly (from 0 up to 0.1 min of reaction), and the second, in which it decreases smoothly (from 0.1 min until the end of reaction time). The time-concentration curves for the second stage were fitted to a pseudo first-order kinetic model. Several authors have also found a "two-step" kinetic in the homogeneous oxidation of real effluent streams (a fast first stage followed by a slower second stage) [49], [44].

Activation energy in homogeneous experiments resulted to be 15.13 kJmol⁻¹ (R^2 : 0.985). From the comparison of heterogeneous and homogeneous catalytic oxidations (see Fig. 9 and Table 3), it was confirmed that the reaction rate of heterogeneous oxidations was lower than that observed for the homogeneous ones, whereas the activation energy was higher, with the concomitant lower TOC conversion values. The results agree with those obtained by other authors [26], [54–56] and may be due to the reduced accessibility of H₂O₂ to copper, as the active phase is supported on γ -Al₂O₃.

Estimation of TOC reduction by adsorption

Adsorption experiences were accomplished to verify possible adsorption contributions during the oxidation reactions. The adsorption of the simulated effluent components onto the CuO/ γ -Al₂O₃ catalyst was evaluated by analyzing the system behavior at different pH and temperatures in absence of H₂O₂.

A set of experiments were carried out at 70 °C to analyze the relationship between the system pH and the adsorption of organic compounds over γ -Al₂O₃ (see Table 4). Trials were made as a function of the point of zero charge (PZC) of γ -Al₂O₃ (7-9), corresponding to the pH at which its surface is neutral [57], [58]. The pH of the experiments was controlled by adding H₂SO₄ or NaOH to the reaction volume; since γ -Al₂O₃ tends to dissolve in strong systems (either

Table 4 TOC reduction after240 min of reaction and	Trial	
experimental kinetic constants for the adsorption reactions	Ads 2 Ads 2	

Trial	Temp (°C)	РН	(%) TOC Red	k ^a _{ads}	R^2	q^{b}
Ads 1	70	3	20.78	_	_	105.882
Ads 2	70	5	12.14	_	-	61.882
Ads 3	70	7 (Uncontrolled)	9.49	4,18E-04	0.986	48.352
Ads 4	70	8	0.48	_	-	2.470
Ads 5	70	10	2.86	_	-	14.588
Ads 6	45	7 (Uncontrolled)	11.06	5,09E-04	0.966	56.352
Ads 7	80	7 (Uncontrolled)	9.12	3,87E-04	0.968	46.470

 $^{a}k_{ads}$ in (1/min)

 ^{b}q in mg/m²



acidic or basic), these trials were performed within a pH range that was kept between 3 and 10.

At pH values lower or higher than the PZC, the surface is increasingly protonated or deprotonated, respectively [59]. Because negligible adsorption over the catalyst was verified at pH 8 it can be presumed that this pH value might correspond to the PZC of CuO/ γ -Al₂O₃ system (see Table 4). Nevertheless, when initial pH was adjusted to 3 TOC reduction was higher than at pH 7. When initial pH increased to 7, the adsorption performances exhibit a continuous decreasing tendency along with the rise of pH, probably due to electrostatic attraction (Table 4) [60]. The spent liquor from the alkaline treatment of wood behaves as an anionic stream, which is easily adsorbed on the active sites of the alumina surface, highly protonated at low pH [61]. On the contrary, the adsorption is less favored at high pH because of the great amount of OH⁻ ions in alumina surface [62]. In this conditions, more active sites at the surface are available for the catalyzed decomposition of H_2O_2 [63]. As oxidation trials in this study were carried out at near neutral pH, adsorption by pH effect can be considered as negligible.

The effect of temperature on the adsorption of organic matter of the simulated effluent onto the CuO/γ -Al₂O₃ system was studied by carrying out temperature-controlled experiments (45, 70 and 80 °C). The percentage of TOC removal decreased with increasing temperature (Table 4), evidencing an exothermic process [64], [65]. Some authors argue that molecules tend to pass from the solid phase to the bulk phase when increasing temperature [66]. The amount of adsorbed compounds increased during the 240 min of reaction (no plateau was observed), so saturation of catalyst surface was not reached under the studied conditions.

The amount of adsorbed organic compounds $(q, mg/m^2)$ was calculated by the equation:

$$q = \frac{\left(\text{TOC}_0 - \text{TOC}\right) * V}{C_{\text{Cu}} * \text{SA}}$$
(12)

Where TOC_o is the initial concentration of total organic carbon in solution, TOC (mg/L) is the concentration at a specific time and V (L) is the volume of reaction (Table 4). The time-concentration curves for the adsorption experiments were fitted to a pseudo first-order kinetic model. The magnitude of the activation energy indicates whether the adsorption is mainly physical (5–40 kJ/mol) or chemical (40–800 kJ/mol) [67], [68]. TOC depletion due to adsorption processes was best described by a pseudo first-order kinetic model and the activation energy resulted to be 7.32 kJ/mol (R^2 : 0.941), which confirms the nature of physisorption onto the CuO/ γ -Al₂O₃ surface.

Oxidation experiments were carried out assuming that TOC decreased only by an oxidation mechanism, that is, without considering an eventual adsorption of organic

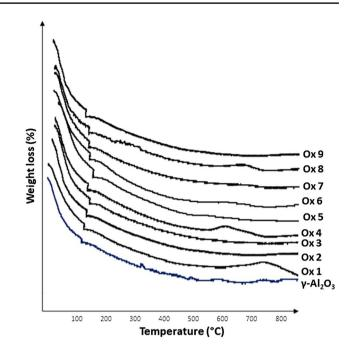


Fig. 10 TG curves for used catalysts in the oxidation trials

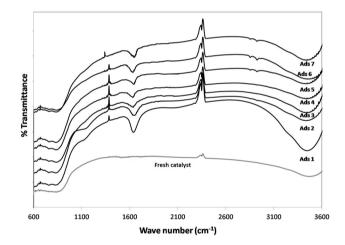


Fig. 11 FTIR spectra of CuO/ γ -Al₂O₃ catalyst, used in adsorption trials

compounds on the catalyst. The veracity of this assumption was assessed by the thermogravimetric characterization of catalysts from all trials. The TGA profiles (Fig. 10) showed two main steps: the release of pre-adsorbed water (near 150 °C) and the loss of reversible carbonaceous deposits (near 500 °C) [69]. In case of oxidations trials (Ox 1 to Ox 9), a mass loss of nearly 1% was registered (in the range of 400–600 °C). Thermogravimetric curves show an increase in mass loss according to the experimental conditions described previously.

Catalysts used in all adsorption trials were characterized by FTIR to determine the nature of adsorbed organic compounds (see Fig. 11). The shoulder at 833 cm⁻¹ indicates the presence of γ -Al₂O₃ [70]. Bands around 1618 cm⁻¹ are probably due to the combination of aromatic C=C and conjugated carbonyl C=O stretching [51]. The amount of adsorbed compounds decreases as the pH increases, which is evidenced by the reduction in the intensity of the bands. This effect agrees with results presented in Table 4 (Ads 1 to Ads 5). Temperature effect over the amount adsorbed compounds onto the catalyst (Ads 3, 6 and 7) was in accordance with the experimental conditions described previously. Bands around 2300 cm⁻¹ correspond to CO₂ due to atmospheric carbon dioxide that could be removed from the spectra [71]. Samples after calcination present O–H stretching vibration evidenced by the bands around 3430 cm⁻¹ representing a strong hydrophilicity [60].

Based on these results, adsorption effects over the CuO/ γ -Al₂O₃ surface cannot be neglected. Important differences are observed between these results and those of the control trials as shown in Table 4. This difference in the results of the adsorption test corresponds to differences in a number of compounds adsorbed on the surface of the catalyst, before and after impregnation of the active phase [28]. Several authors attribute this high amount of organic adsorbed compounds onto the active phase/ γ -Al₂O₃ system to the crystal-line structure of the active phase (dependent on the impregnated copper load and the calcination temperature), which could exhibit vacant, to accommodate neutral molecules or compounds with anionic characteristics, while γ -Al₂O₃ has a virtually zero adsorption capacity [72].

Conclusions

A two-step kinetic model was applied to TOC reduction in heterogeneous and homogeneous oxidations, admitting two sequential steps of oxidation, a first fast stage ("seconds stage") followed by a slow one ("minutes stages").

The heterogeneous oxidation process was evaluated by examining temperature and catalyst loading. Temperature affected dramatically the reaction and the kinetics constant increased linearly with the increase of catalyst load. The oxidation rate in the "minutes stage" can be described by a pseudo-zero order kinetics and the activation energy resulted to be 33.17 kJ/mol.

TOC conversions and reaction rates of homogeneous oxidations were higher than those observed for the heterogeneous reactions, confirming mass transfer limitation. The homogeneous oxidation rate for the "minutes stage" was fitted to a pseudo first-order kinetic model and the activation energy resulted 15.13 kJ/mol.

The simulated effluent from the alkaline treatment of wood behaves as an anionic stream, with an easy adsorption to the active sites of alumina surface at lower pH. Adsorption of organic compounds onto CuO/ γ -Al₂O₃, of physical nature and exothermic, cannot be neglected. It was best described by a pseudo first order kinetic model with an activation energy of 7.32 kJ/mol.

Acknowledgements To the Consejo Nacional de Investigaciones Científicas y Técnicas (CONICET) for the doctoral scholarship, and to the Agencia Nacional de Promoción Científica y Tecnológica (ANPCyT) for the financial support.

Compliance with ethical standards

Conflict of interest The authors declare no competing financial interest.

Open Access This article is distributed under the terms of the Creative Commons Attribution 4.0 International License (http://creativecommons.org/licenses/by/4.0/), which permits unrestricted use, distribution, and reproduction in any medium, provided you give appropriate credit to the original author(s) and the source, provide a link to the Creative Commons license, and indicate if changes were made.

References

- Meza P, Felissia FE, Area MC (2010) Reduction of the recalcitrant COD of high yield pulp mills effluents by AOP. Part 1. Combination of ozone and activated sludge. BioResources 6(2):1053–1068
- Pokhrel D, Viraraghavan T (2004) Treatment of pulp and paper mill wastewater–a review. Sci Total Environ 333(1–3):37–58
- Kamali M, Khodaparast Z (2015) Review on recent developments on pulp and paper mill wastewater treatment. Ecotoxicol Environ Saf 114:326–342
- Area MC, Valade JL (1998) Revisión de la composición de los licores residuales de los procesos de pulpado y su aprovechamiento. El Papel La Rev Pap para España y América Lat 1:67–70
- Area MC, Valade JL (1998) Hacia una utilización integral de la madera. Revisión de los procesos de pulpado con acción química. El Papel. La Rev Pap para España y América Lat 1:47–51
- Andreozzi R, Caprio V, Insola A, Marotta R (1999) Advanced oxidation processes (AOP) for water purification and recovery. Catal Today 53:51–59
- Covinich LG, Bengoechea DI, Fenoglio RJ, Area MC (2014) Advanced oxidation processes for wastewater treatment in the pulp and paper industry : a review. Am J Environ Eng 4(3):56–70
- Hermosilla D, Merayo N, Gascó A, Blanco Á (2014) The application of advanced oxidation technologies to the treatment of effluents from the pulp and paper industry: a review. Environ Sci Pollut Res 22(1):168–191
- Collivignarelli MC, Pedrazzani R, Sorlini S, Abbà A, Bertanza G (2017) H₂O₂ based oxidation processes for the treatment of real high strength aqueous wastes. Sustainability 9(2):1–14
- 10. Martinez NSS, Fernadez JF, Segura XF, Ferrer AS (2003) Preoxidation of an extremely polluted industrial wastewater by the Fenton's reagent. J Hazard Mater 101(3):315–322
- Covinich LG, Massa P, Fenoglio RJ, Area MC, Covinich LG, Massa P, Fenoglio RJ, Area MC (2016) Oxidation of hazardous compounds by heterogeneous catalysis based on Cu/Al2O3 system in Fenton-type reactions. Crit Rev Environ Sci Technol 46(23–24):1745–1781



- 12. Ahmad JU, Räisänen MT, Leskelä M, Repo T (2012) Copper catalyzed oxidation of benzylic alcohols in water with H_2O_2 . Appl Catal A Gen 411–412:180–187
- Angi A, Sanli D, Erkey C, Birer Ö (2014) Catalytic activity of copper (II) oxide prepared via ultrasound assisted Fenton-like reaction. Ultrason Sonochem 21(2):854–859
- Hu X, Lam F, Cheung L, Chan K, Zhao X (2001) Copper/MCM-41 as catalyst for photochemically enhanced oxidation of phenol by hydrogen peroxide. Catal Today 68:129–133
- Maurya MR, Chandrakar AK, Chand S (2007) Oxidation of phenol, styrene and methyl phenyl sulfide with H2O2 catalysed by dioxovanadium(V) and copper(II) complexes of 2-aminomethylbenzimidazole-based ligand encapsulated in zeolite-Y. J Mol Catal A Chem 263(1–2):227–237
- Fei B-L, Yan Q-L, Wang J-H, Liu Q-B, Long J-Y, Li Y-G, Shao K-Z, Su Z-M, Sun W-Y (2014) Green oxidative degradation of methyl orange with copper(II) schiff base complexes as photofenton-like catalysts. Z Anorg Allg Chem 640(10):2035–2040
- Wang Y, Zhao H, Li M, Fan J, Zhao G (2014) Magnetic ordered mesoporous copper ferrite as a heterogeneous Fenton catalyst for the degradation of imidacloprid. Appl Catal B Environ 147:534–545
- Zhan Y, Li H, Chen Y (2010) Copper hydroxyphosphate as catalyst for the wet hydrogen peroxide oxidation of azo dyes. J Hazard Mater 180(1–3):481–485
- Jibril BY, Atta AY, Al-Waheibi YM, Al-Waheibi TK (2013) Effect of copper loadings on product selectivities in microwaveenhanced degradation of phenol on alumina-supported copper oxides. J Ind Eng Chem 19:1800–1804
- Verma P, Shah V, Baldrian P, Gabriel J, Stopka P, Trnka T, Nerud F (2004) Decolorization of synthetic dyes using a copper complex with glucaric acid. Chemosphere 54(3):291–295
- Bradu C, Frunza L, Mihalche N, Avramescu S-M, Neață M, Udrea I (2010) Removal of reactive black 5 azo dye from aqueous solutions by catalytic oxidation using CuO/Al2O3 and NiO/Al2O3. Appl Cata B Environ 96(3–4):548–556
- Ndolomingo MJ, Meijboom R (2015) Kinetic analysis of catalytic oxidation of methylene blue over γ-Al₂O₃ supported copper nanoparticles. Appl Catal A Gen 506:33–43
- Zhang G, Wang S, Zhao S, Fu L, Chen G, Yang F (2011) Oxidative degradation of azo dye by hydrogen peroxide electrogenerated in situ on anthraquinonemonosulphonate/polypyrrole composite cathode with heterogeneous CuO/γ-Al₂O₃ catalyst. Appl Catal B Environ 106(3–4):370–378
- 24. Caudo S, Centi G, Genovese C, Perathoner S (2007) Copper- and iron-pillared clay catalysts for the WHPCO of model and real wastewater streams from olive oil milling production. Appl Catal B Environ 70(1–4):437–446
- Lyu L, Zhang L, Wang Q, Nie Y, Hu C (2015) Enhanced fenton catalytic efficiency of #-Cu-Al2O3 by σ-Cu2⁺-ligand complexes from aromatic pollutant degradation. Environ Sci Technol 49:8639–8647
- Punzi M, Mattiasson B, Jonstrup M (2012) Treatment of synthetic textile wastewater by homogeneous and heterogeneous photo-Fenton oxidation. J Photochem Photobiol A Chem 248:30–35
- Zapico RR, Marín P, Díez FV, Ordóñez S (2015) Influence of operation conditions on the copper-catalysed homogeneous wet oxidation of phenol: development of a kinetic model. Chem Eng J 270:122–132
- Doumic L, Salierno G, Cassanello M, Haure P, Ayude M (2015) Efficient removal of orange G using Prussian Blue nanoparticles supported over alumina. Catal Today 240:67–72
- Kim S-K, Kim K-H, Ihm S-K (2007) The characteristics of wet air oxidation of phenol over CuOx/Al2O3 catalysts: effect of copper loading. Chemosphere 68(2):287–292

- Lekhal A, Glasser BJ, Khinast JG (2001) Impact of drying on the catalyst profile in supported impregnation catalysts. Chem Eng Sci 56:4473–4487
- Di Luca C, Ivorra F, Massa P, Fenoglio R (2012) Alumina supported fenton-like systems for the catalytic wet peroxide oxidation of phenol solutions. Ind Eng Chem Res 51(26):8979–8984
- Covinich L, Felissia F, Fenoglio R, Area MC (2017) Removal of recalcitrant organic compounds from an industrial complex effluent by heterogeneous Fenton-type treatment. Clean Soil Air Water 45(3):1500451
- Brillas E (2014) A review on the degradation of organic pollutants in waters by UV photoelectro-fenton and solar photoelectrofenton. J Braz Chem Soc 25(3):393–417
- Zazo JA, Casas JA, Molina CB, Quintanilla A, Rodriguez JJ (2007) Evolution of ecotoxicity upon Fenton's oxidation of phenol in water. Environ Sci Technol 41(20):7164–7170
- Pignatello JJ, Oliveros E, MacKay A (2006) Advanced oxidation processes for organic contaminant destruction based on the Fenton reaction and related chemistry. Crit Rev Environ Sci Technol 36(1):1–84
- Zeinaly F, Shakhes J, Zeinali N (2013) Multi stage peroxide and activated peroxide bleaching of kenaf bast pulp. Carbohydr Polym 92(2):976–981
- Santos MSF, Alves A, Madeira LM (2011) Paraquat removal from water by oxidation with Fenton's reagent. Chem Eng J 175:279–290
- Zazo JA, Pliego G, Blasco S, Casas JA, Rodriguez JJ (2011) Intensification of the Fenton process by increasing the temperature. Ind Eng Chem Res 50:866–870
- Inchaurrondo NS, Massa P, Fenoglio R, Font J, Haure P (2012) Efficient catalytic wet peroxide oxidation of phenol at moderate temperature using a high-load supported copper catalyst. Chem Eng J 198–199:426–434
- Inchaurrondo N, Cechini J, Font J, Haure P (2012) Strategies for enhanced CWPO of phenol solutions. Appl Catal B Environ 111–112:641–648
- Bokare AD, Choi W (2014) Review of iron-free Fenton-like systems for activating H2O2 in advanced oxidation processes. J Hazard Mater 275:121–135
- 42. Buffle M-O, Schumacher J, Salhi E, Jekel M, von Gunten U (2006) Measurement of the initial phase of ozone decomposition in water and wastewater by means of a continuous quench-flow system: application to disinfection and pharmaceutical oxidation. Water Res 40(9):1884–1894
- Martins RC, Lopes RJG, Quinta-Ferreira RM (2010) Lumped kinetic models for single ozonation of phenolic effluents. Chem Eng J 165(2):678–685
- 44. Nieto LM, Hodaifa G, Rodríguez S, Giménez JA, Ochando J (2011) Degradation of organic matter in olive-oil mill wastewater through homogeneous Fenton-like reaction. Chem Eng J 173(2):503–510
- Dantas TLP, Mendonça VP, José HJ, Rodrigues AE, Moreira RFPM (2006) Treatment of textile wastewater by heterogeneous Fenton process using a new composite Fe2O3/carbon. Chem Eng J 118(1–2):77–82
- Idrissi M, Miyah Y, Benjelloun Y, Chaouch M (2016) Degradation of crystal violet by heterogeneous Fenton-like reaction using Fe/ Clay catalyst with H₂O₂. J Mater Environ Sci 7(1):50–58
- 47. Lázaro Martínez JM, Leal Denis MF, Piehl LL, de Celis ER, Buldain GY, Dall' Orto VC (2008) Studies on the activation of hydrogen peroxide for color removal in the presence of a new Cu(II)-polyampholyte heterogeneous catalyst. Appl Catal B Environ 82(3–4):273–283
- 48. Umar Ibrahim Gaya (2014) Heterogeneous photocatalysis using inorganic semiconductor solids. Springer, Dordrecht



- 49. Mitsika EE, Christophoridis C, Fytianos K (2013) Fenton and Fenton-like oxidation of pesticide acetamiprid in water samples: kinetic study of the degradation and optimization using response surface methodology. Chemosphere 93(9):1818–1825
- Sun J-HH, Sun S-PP, Fan M-HH, Guo H-QQ, Qiao L-PP, Sun R-XX (2007) A kinetic study on the degradation of p-nitroaniline by Fenton oxidation process. J Hazard Mater 148(1–2):172–177
- 51. Karthikeyan S, Gupta VK, Boopathy R, Titus A, Sekaran G (2012) A new approach for the degradation of high concentration of aromatic amine by heterocatalytic Fenton oxidation: Kinetic and spectroscopic studies. J Mol Liq 173:153–163
- 52. Hou B, Han H, Jia S, Zhuang H, Xu P, Wang D (2015) Heterogeneous electro-Fenton oxidation of catechol catalyzed by nano-Fe3O4: kinetics with the Fermi's equation. J Taiwan Inst Chem Eng 56:138–157
- 53. Badawy MI, Ghaly MY, Gad-Allah TA (2006) Advanced oxidation processes for the removal of organophosphorus pesticides from wastewater. Desalination 194(1–3):166–175
- Blanco M, Martinez A, Marcaide A, Aranzabe E, Aranzabe A (2014) Heterogeneous Fenton catalyst for the efficient removal of azo dyes in water. Am J Anal Chem 5(8):490–499
- 55. Farnetti E, Di Monte R, Kašpar J (1999) Inorganic and bio-inorganic chemistry, vol II. EOLSS Publications, Italy
- Cole-Hamilton DJ (2003) Homogeneous catalysis-new approaches to catalyst separation, recovery, and recycling. Science 299(5613):1702–1706
- 57. Gaigneaux JPAE, De Vos DE (2002) Scientific bases for the preparation of heterogeneous catalysts. Elsevier, Amsterdam
- Kosmulski M (2009) Compilation of PZC and IEP of sparingly soluble metal oxides and hydroxides from literature. Adv Colloid Interface Sci 152(1–2):14–25
- 59. Richards R (2006) Surface and nanomolecular catalysis. Group Tay, Boca Raton
- 60. Shen J, Li Z, Wu Y, Zhang B, Li F (2015) Dendrimer-based preparation of mesoporous alumina nanofibers by electrospinning and their application in dye adsorption. Chem Eng J 264:48–55
- Khosla E, Kaur S, Dave PN (2013) Mechanistic study of adsorption of acid orange-7 over aluminum oxide nanoparticles. J Eng 2013:1–8
- 62. El Boujaady H, Mourabet M, Bennani-Ziatni M, Taitai A (2014) Adsorption/desorption of direct yellow 28 on apatitic phosphate:

mechanism, kinetic and thermodynamic studies. J Assoc Arab Univ Basic Appl Sci 16:64–73

- 63. He J, Yang X, Men B, Bi Z, Pu Y, Wang D (2014) Heterogeneous Fenton oxidation of catechol and 4-chlorocatechol catalyzed by nano-Fe3O4: role of the interface. Chem Eng J 258:433–441
- Franco CA, Nassar NN, Cortés FB (2014) Removal of oil from oil-in-saltwater emulsions by adsorption onto nano-alumina functionalized with petroleum vacuum residue. J Colloid Interface Sci 433:58–67
- Naiya TK, Bhattacharya AK, Das SK (2009) Adsorption of Cd(II) and Pb(II) from aqueous solutions on activated alumina. J Colloid Interface Sci 333(1):14–26
- 66. Gupta VK, Gupta B, Rastogi A, Agarwal S, Nayak A (2011) A comparative investigation on adsorption performances of mesoporous activated carbon prepared from waste rubber tire and activated carbon for a hazardous azo dye-Acid Blue 113. J Hazard Mater 186(1):891–901
- Hameed BH, Ahmad AA, Aziz N (2007) Isotherms, kinetics and thermodynamics of acid dye adsorption on activated palm ash. Chem Eng J 133(1–3):195–203
- Nollet H, Roels M, Lutgen P, Van Der Meeren P, Verstraete W (2003) Removal of PCBs from wastewater using fly ash. Chemosphere 53(6):655–665
- Hu Z, Zhang D, Wang J (2011) Direct synthesis of amine-functionalized mesoporous silica for CO₂ adsorption. Chin J Chem Eng 19(3):386–390
- Oréfice R, Vasconcelos W (1997) Sol-Gel transition and structural evolution on multicomponent gels derived from the alumina-silica system. J Sol Gel Sci Technol 9(3):239–249
- 71. Socrates G (2001) Infrared and Raman characteristic group frequencies: tables and charts, 3rd edn. Wiley, New York
- 72. Centi G, Perathoner S, Biglino D, Giamello E (1995) Adsorption and reactivity of no on copper-on-alumina catalysts. (I) formation of nitrate species and their influence on reactivity in NO and NH₃ conversion. J Catal 152(1):75–92

Publisher's Note Springer Nature remains neutral with regard to jurisdictional claims in published maps and institutional affiliations.

Affiliations

Laura Covinich¹ · Fernando Felissia¹ · Paola Massa² · Rosa Fenoglio² · María C. Area¹

Laura Covinich lgcovinich@gmail.com

- ¹ Programa de Celulosa Y Papel, Instituto de Materiales de Misiones, IMAM (UNaM-CONICET), Félix de Azara 1552, Posadas, Argentina
- ² Dpto. de Ingeniería Química/Div. Catalizadores Y Superficies, INTEMA (CONICET-UNMdP), Juan B. Justo 4302, Mar Del Plata, Argentina