Towards an Argument Interchange Format

Carlos Chesñevar,¹ Jarred McGinnis,² Sanjay Modgil,³ Iyad Rahwan,^{4,2} Chris Reed,⁵ Guillermo Simari,⁵ Matthew South,³ Gerard Vreeswijk,⁸ Steven Willmott⁹

- ¹ Universitat de Lleida, Catalunya, Spain
- ² University of Edinburgh, UK
- ³Cancer Research UK, UK
- ⁴British University in Dubai, UAE
- ⁵ University of Dundee, UK
- ⁶ Universidad Nacional del Sur, Argentina
- ⁷ Universiteit Utrecht, The Netherlands
- ⁸ Universitat Politècnica de Catalunya, Catalunya, Spain

Abstract

The theory of argumentation is a rich, interdisciplinary area of research straddling the fields of artificial intelligence, philosophy, communication studies, linguistics, and psychology. In the last years, significant progress has been made in understanding the theoretical properties of different argumentation logics. However, one major barrier to the development and practical deployment of argumentation systems is the lack of a shared, agreed notation or "interchange format" for argumentation and arguments. This article describes a draft specification for an Argument Interchange Format (AIF) intended for representation and exchange of data between various argumentation tools and agent-based applications. It represents a consensus 'abstract model' established by researchers across fields of argumentation, artificial intelligence and multi-agent systems.¹ In its current form, this specification is intended as a starting point for further discussion and elaboration by the community, rather than an attempt at a definitive, all encompassing model. However, to demonstrate proof of concept, a use case scenario is briefly described. Moreover, three concrete realisations or 'reifications' of the abstract model are illustrated.

1 Introduction and Background

The theory of argumentation is a rich, interdisciplinary area of research straddling the fields of philosophy, communication studies, linguistics, and psychology. Its techniques and results have found a wide range of applications in both theoretical and practical branches of artificial intelligence and computer science as outlined in various recent reviews (Carbogim, et al. 2000, Chesñevar, et al. 2000, Prakken & Vreeswijk 2002, Rahwan, et al. 2003, Reed & Norman 2004). These applications involve a wide range of areas such as specifying semantics for logic programs (Dung 1995), natural language processing (Elhadad 1995), recommender systems technology (Chesñevar, et al. 2006), legal reasoning (Bench-Capon 1997), decision-support for multi-party human decision-making (Gordon & Karacapilidis 1997) conflict resolution (Sycara 1992), as well as recent applications in multi-agent systems (Rahwan 2005, Rahwan, et al. 2005, Parsons, et al. 2006) in both the autonomous reasoning of individual agents (Kakas &

¹This article started life as a skeleton for contributions from participants at an AgentLink Technical Forum Group meeting in Budapest in September 2005, receiving additional input from third parties. The results were subsequently improved and added to by online discussion to form a more substantial consensus.

Moraitis 2003) (and particularly defeasible reasoning (García & Simari 2004)), and the structure of interactions between them (McBurney & Parsons 2002).

While significant progress has been made in understanding the theoretical properties of different argumentation logics (Prakken & Vreeswijk 2002) and in specifying argumentation dialogues (McBurney & Parsons 2003), there remain major barriers to the development and practical deployment of argumentation systems. One of these barriers is the lack of a shared, agreed notation or "interchange format" for argumentation and arguments. In the last years a number of different argument mark-up languages have been proposed in the context of tools developed for argument visualisation and construction (see (Kirschner, et al. 2003) for a review). Thus, for example, the Assurance and Safety Case Environment (ASCE)² is a graphical and narrative authoring tool for developing and managing assurance cases, safety cases and other complex project documentation. ASCE relies on an ontology for arguments about safety based on claims, arguments and evidence (Emmet & Cleland 2002). Another mark-up language was developed for Compendium,³ a semantic hypertext concept mapping tool. The Compendium argument ontology enables constructing Issue Based Information System (IBIS) networks, in which nodes represent issues, positions and arguments (Conklin & Begeman 1988).

The analysis and study of human argument has also prompted the development of specialised argument mark-up languages and tools. Two particularly relevant developments in this direction are ClaiMaker (Shum, et al. 2006) and AML (Reed & Rowe 2004). ClaiMaker and related technologies (Shum et al. 2006) provide a set of tools for individuals or distributed communities to publish and contest ideas and arguments, as is required in contested domains such as research literatures, intelligence analysis, or public debate. This system is based on the ScholOnto ontology (Shum, et al. 2000), which can express a number of basic reasoning schemes (causality, support) and relationships between concepts found in scholarly discourse (e.g. similarity of ideas, taxonomies of concepts, etc.). The argument-markup language (AML) used by the Araucaria system, is an XML-based language (Reed & Rowe 2004) designed for the markup of analysed human argument. The syntax of AML is specified in a Document Type Definition (DTD) which imposes structural constraints on the form of valid AML documents. AML was primarily produced for use in the Araucaria tool, though has more recently been adopted elsewhere.

These various attempts at providing argument mark-up languages share two major limitations. Firstly, each particular language is designed for use with a specific tool (usually for the purpose of facilitating argument visualisation) rather than for facilitating inter-operability of arguments among a variety of tools. As a consequence, the semantics of arguments specified using these languages is tightly coupled with particular schemes to be interpreted in a specific tool and according to a specific underlying theory. Thus, for example, arguments in the Compendium concept mapping tool are to be interpreted in relation to a rigorous theory of issue-based information systems. Clearly, in order to enable true interoperability of arguments and argument structures we need an argument description language that can be extended beyond a particular argumentation theory, enabling us to accommodate a variety of argumentation theories and schemes. Another limitation of the above argument mark-up languages is that they are primarily aimed at enabling users to structure arguments through diagrammatic linkage of natural language sentences (Kirschner et al. 2003). Hence, these mark-up languages are not designed to process formal logical statements such as those used within multi-agent systems. For example, AML imposes structural limitations on legal arguments, but provides no semantic model. Such a semantic model is a natural requirement in order to enable the automatic processing of argument structures by software agents.

²http://www.adelard.co.uk/software/asce/

 $^{^3\}mathtt{http://www.compendiuminstitute.org/tools/compendium.htm}$

⁴http://araucaria.computing.dundee.ac.uk/

In order to address these limitations, a group of researchers interested in 'argument and computation' gathered for a workshop⁵ whose aim was to sketch an $Argumentation\ Interchange\ Format\ (AIF)$ which consolidates –where possible– the work that has already been done in argumentation mark-up languages and multi-agent system frameworks. The main aims of the AIF were:

- to facilitate the development of (closed or open) multi-agent systems capable of argumentation-based reasoning and interaction using a shared formalism;
- to facilitate data interchange among tools for argument manipulation and argument visualization.

This article describes and analyzes the main components of a draft specification for AIF. It must be remarked that AIF as it stands represents a consensus 'abstract model' established by researchers across fields of argumentation, artificial intelligence and multi-agent systems. In its current form, this specification is intended as a starting point for further discussion and elaboration by the community, rather than an attempt at a definitive, all encompassing model. In order to demonstrate the power of the proposed approach, we describe use cases which show how AIF fits into some argument-based tools and applications. We also illustrate a number of concrete realisations or 'reifications' of the proposed abstract model.

The rest of this article is structured as follows. In Section 2 we describe our overall approach to development of an Argument Interchange Format. The core abstract AIF model describing basic concepts and their relationships is described in Section 3. Then, in Section 4 we describe use cases illustrating how AIF fits into some argument-based tools and applications in the context of the ASPIC project. Section 5 then describes three particular reifications/syntax instantiating the model described in Section 3. Finally, Section 6 presents the main conclusions obtained and discusses some open issues.

2 Overall Approach

An Argumentation Interchange Format, like any other data representation, requires a well defined syntax and semantics. The syntax is required as a concrete representation of statements relating to arguments, and the semantics conveys the meaning of statements made using the syntax. However, beyond this basic requirement, there are a wide range of approaches which could be taken for defining both syntax and semantics. In particular, semantics may be explicit (using some previous formal notation with its own syntax and semantics) or implicit (hard coded into a piece of software which subsequently behaves in a given way for each combination of inputs), machine readable or targeted at a human audience (written notes for human consumption), formal or informal, etc. Further questions arise as to whether there should be one single AIF format defined, whether variations should be allowed for, how extensions should be dealt with, etc. Given this range of possibilities the approach taken in this document adheres to the following overall principles:

- Machine readable syntax: AIF representations are specifically targeted at machine read/write operations rather than human level documentation. While using formats which are human readable is desirable (e.g., for debugging purposes), the primary aim of the format is data interchange between software systems.
- Explicit and (where possible) machine processable semantics: The semantics of AIF statements are to be stated explicitly in specification documents, so that such statements can be implemented by multiple tool/system providers. Secondly, where possible, the nature of the semantic definition should enable the implementation of processing tools such as reasoners (e.g., using some existing logical framework).

⁵AgentLink Technical Forum Group meeting, Budapest, Hungary, September 2005.

⁶http://www.argumentation.org

- Unified abstract model, multiple reifications: the AIF should be defined in terms of: 1) an abstract model characterising the concepts which could be expressed in an AIF and their relationship to one other, and 2) a set of concrete reifications/concrete syntaxes which instantiate these concepts in a particular syntactic formalism (such as XML, Lisp-like S-expressions, etc.). That way, interoperability may still be facilitated by similarities at the abstract level even when dealing with different computational environments with particular syntactic requirements.
- Core concepts, multiple extensions: recognizing that different applications may require statements about a wide array of different argumentation related concepts, the AIF will be structured as a set of core concepts (i.e., those likely to be common to many applications) and extensions (those which are specialist to particular domains or types of applications). It is anticipated that: 1) the core will evolve over time as consensus changes on what is central and applications generate experience, and that 2) extensions could be generated by any user of the AIF and, if they turn out to be particularly useful, would be shared amongst large groups of users (potentially also being merged into the core).

3 Abstract Model / Core Ontology

The foundation for the AIF model is given by a set of definitions for high-level concepts related to argumentation which may need to be represented in the proposed format. These concepts are gathered into three main groups:

- 1. Arguments and Argument Networks: the core ontology for argument entities and relations between argument entities with the purpose of reification in an AIF (see Section 3.2).
- 2. Communication: the core ontology for items which relate to the interchange of arguments between two or more participants in an environment, including locutions and protocols (see Section 3.4).
- 3. Context: the core ontology for items associated with environments in which argumentation may take place. These include participants in argument exchanges (agents), theories contained in the environment that are used for argumentation, and other aspects which may affect the meaning of arguments/communication of arguments (see Section 3.5).

In the next subsections an overview of the above concepts is given. Definitions are drawn from existing theories when possible, but may diverge where alignment among theories is needed. The relationships between these groups of concepts are shown in Fig. 1.

3.1 The Notion of Argument

Before proceeding with these definitions, it is worth noting that we will not take a position on the precise definition of the notion of "argument" itself, even though later sections do provide structures for describing argument. The reason for this is that initially we found it too difficult to select a single definition acceptable to all. We contend that progress on such a definition might be better made once some consensus is reached on the necessary lower level concepts. A useful starting point for understanding philosophical notions of argument can however be found in David Hitchcock's input to the original AIF meeting.⁷

3.2 Arguments / Argument Networks

The following section defines the top level concepts to be considered for an ontology of arguments and relationships between arguments.

⁷http://www.x-opennet.org/aif/Inputs/aif2005_david_hitchcock_1.pdf

5

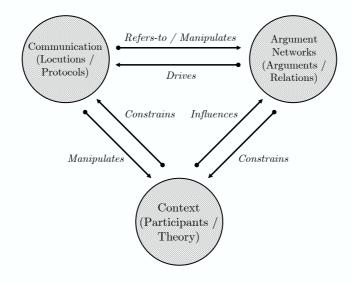


Figure 1 Overview diagram of main groups of concepts defined by the AIF Core Ontology

3.2.1 Concepts and Relations:

The starting point of this section is the assumption that argument entities can be represented as nodes in a directed graph (di-graph). This di-graph is informally called an *argument network* (AN). An example of an AN is displayed in Fig. 3. The rationale for not restricting ourselves to directed acyclic graphs (DAGs) or even trees is that argumentation formalisms vary to a great extent. A number of formalisms allow for cycles where others forbid them explicitly. One of our basic assumptions is that the core ontology should cater for these differences, and should be able to capture extreme cases.

3.2.2 Nodes

There are two kinds of nodes, namely *information nodes* (I-nodes) and scheme application nodes or *scheme nodes* (S-nodes) for short (see Fig. 2).

Whereas I-nodes relate to content and represent claims that depend on the domain of discourse, S-nodes are applications of *schemes*. Such schemes may be considered as domain-independent patterns of reasoning (which resemble rules of inference in deductive logics but broadened to include non-deductive logics that are not restricted to classical logical inference). The present ontology deals with three different types of schemes, namely *inference schemes*, *preference schemes* and *conflict schemes*. Potentially, other scheme types could exist, such as evaluation schemes and scenario schemes, which will not be addressed further here. Notice that presumptive argumentation schemes, such as those presented in by Walton (Walton 1996), constitute a subset of the set of possible inference schemes.

If a scheme application node is an application of an inference scheme it is called a *rule* of inference application node (RA-node). If a scheme application node is an application of a preference scheme it is called a *preference application node* (PA-node). Similarly, if an S-node is an application of a conflict scheme, it is called a *conflict application node* (CA-node). Informally, RA-nodes can be seen as applications of (possibly non-deductive) rules of inference, whereas CA-nodes can be seen as applications of criteria (declarative specifications) defining conflict, which may be logical or non-logical. PA-nodes, on the other hand, are applications of (possibly abstract) criteria of preference among evaluated nodes.

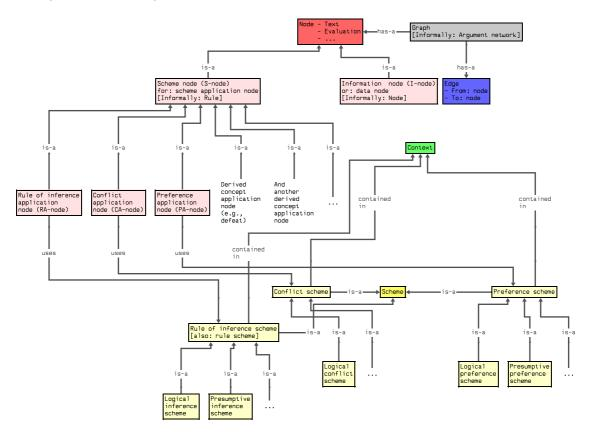


Figure 2 Concepts and relations for an ontology of arguments

3.2.3 Node Attributes

Nodes may possess different attributes such as title, text, creator, type (e.g. decision, action, goal, belief), creation date, evaluation (or strength, or conditional evaluation table), acceptability, and polarity (e.g. values such as "pro" or "con"). These attributes may vary and are not part of the core ontology. The term "conditional evaluation table" is inspired by its Bayesian analogue named "conditional probability table" (CPT), and may be used to capture information useful in evaluating individual arguments or groups of arguments. Most attributes are proper, that is, essential to the node itself, while others are derived. In this example, all attributes except acceptability are proper. It is imaginable that a derived attribute such as acceptability may be obtained from node-specific attributes through calculation. In this case, the acceptability of an argument may be obtained from evaluation through mechanical inference.⁸

3.2.4 Edges

In the context of a graph representing argument-based concepts and relations, a node A is said to support node B if and only if an edge runs from A to B. Edges do not need to be explicitly marked, labelled, or otherwise supplied with semantic pointers. If desired, edge types can be inferred from the nodes they connect. Basically there are two types of edges, namely $scheme\ edges$ and $data\ edges$. Scheme edges emanate from S-nodes and are meant to support conclusions that follow from the S-node. These conclusions may either be I-nodes or S-nodes. Data edges emanating from I-nodes, on the other hand, necessarily end in S-nodes, and are meant to supply data, or

⁸There are voices that advocate dropping derived node attributes altogether, for different algorithms may assign different values for such attributes to arguments within one and the same argument network.

| | to I-node | to RA -node | to PA-node | to CA-node |
|--------------|--------------------|-------------------|----------------------|-----------------------------|
| from I-node | | I-node data used | I-node data used in | I-node data in conflict |
| | | in applying an | applying a | with information in node |
| | | inference | preference | supported by CA-node |
| from RA-node | inferring a | inferring a | inferring a | inferring a conclusion in |
| | conclusion in the | conclusion in the | conclusion in the | the form of a conflict def- |
| | form of a claim | form of an | form of a preference | inition application |
| | | inference | application | |
| | | application | | |
| from PA-node | applying a | applying a | meta-preferences: | preference application in |
| | preference over | preference over | applying a | supporting PA-node in |
| | data in I-node | inference | preference over | conflict with preference |
| | | application in | preference | application in PA-node |
| | | RA-node | application in | supported by CA-node |
| | | | supported PA-node | |
| from CA-node | applying conflict | applying conflict | applying conflict | showing a conflict holds |
| | definition to data | definition to | definition to | between a conflict defini- |
| | in I-node | inference | preference | tion and some other piece |
| | | application in | application in | of information |
| | | RA-node | PA-node | |

Table 1 Semantics of support for node-to-node relationships in an argument network

information, to scheme applications. In this way, we can speak of I-to-S edges ("information," or "data" supplying edges), S-to-I edges ("conclusion" edges) and S-to-S edges ("warrant" edges).

Table 1 summarises the relations associated with the semantics of support. Notice that I-to-I edges are forbidden, because I-nodes cannot be connected without an explanation for why that connection is being made. There is always a scheme, justification, inference, or rationale behind a relation between two or more I-nodes that is captured in some form of S-node. Moreover, only I-nodes can have zero incoming edges, as all S-nodes relate two or more components (for RA-nodes, at least one antecedent is used to support at least one conclusion; for PA-nodes, at least one alternative is preferred to at least one other; and for CA-nodes, at least one claim is in conflict with at least one other).

Some further explanation is required with regard to S-to-S edges. These allow us to represent what might more properly be considered as modes of 'meta-reasoning'. For example, RA-to-RA and RA-to-PA edges might indicate some kind of meta-justification for application of an inference rule or particular criterion for defining preferences. Some instances of Toulmin backings (?), for example, could most accurately be captured through the use of RA-to-RA links. An RA-to-CA node could encode some rationale for why two I-nodes are in conflict. For example, that each I-node specifies two alternative actions for realising a goal (in which case arguments supporting each action are considered to be in conflict). Of course, once we consider these forms of meta-reasoning, then this paves the way for 'meta-argumentation' in that two preference applications might be in conflict (PA-to-CA and CA-to-PA), requiring the definition of a preference between preference applications (PA-to-PA) (Modgil 2005).

To distinguish scheme edges from data edges in diagrams, edges that emanate from S-nodes may be supplied with a closed arrowhead at the end, while edges that emanate from I-nodes may be supplied with an open arrowhead at the end. Edges may be further classified into different categories, such as *support edges* (that are associated or "coloured" by the scheme of the S-node they are connected to; for S-to-S edges, the nodes that they emanate from), *inference edges* (those edges that are connected to a RA-node, shown in black in Fig. 3), and *attack edges* (edges that are connected to a PA-node, shown in red in Fig. 3). Marking edges and applying arrowheads to edges is not part of the ontology but only meant to help human beings in its interpretation.

⁹Note that in the colour printed version of the document different colours are visible for edges for clarity – however, they are not essential to interpretation.

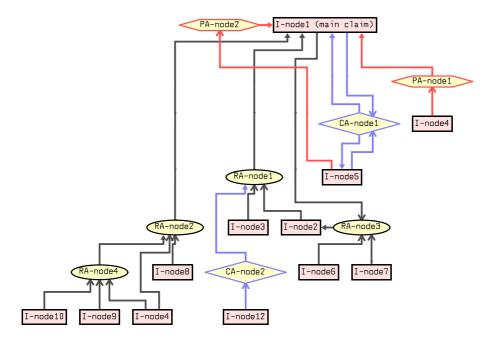


Figure 3 Sample argument network.

3.2.5 Derived concepts

Concepts from an extension ontology, in particular concepts such as *rebut*, *undercut*, *attack*, *defeat* and *defend* can in principle be derived from the concepts in the diagram that is displayed in Fig. 2. Thus, an argument qualified with derived concepts can in principle be described in terms of basic concepts in a mechanical manner. Nevertheless, such derived concepts may still have an important place that should be respected by their inclusion in an extension ontology that we might call "derived concepts" (see further discussions in Section 6).

3.3 Examples

This section presents three examples: an abstract example that shows most of the features of the ontology, a translation of Toulmin's scheme, and a simple concrete example.

3.3.1 Abstract example of an argument network

An abstract example of an argument network is displayed in Fig. 3. This network contains eleven I-nodes, namely I-node1,..., I-node11 and six rule application nodes, namely RA-node1, RA-node2, RA-node3, RA-node4, PA-node1, and PA-node2. This abstract example is meant to demonstrate the flexibility of the core ontology, stretching the limits of the model. Obviously, many existing argument formalisms would not support the constructions shown in this example. Some observations that can be drawn from the diagram are:

- 1. The main claim is supported by two inference applications, two preference applications, and one conflict application.
- 2. Scheme-to-conclusion (SC) edges are drawn with an arrowhead, while premise-to-scheme (PS) edges are drawn without arrowheads. The reason for doing this is to distinguish PS from SC edges, and to disambiguate direction when two S-nodes are connected by an SC edge (notice the SC-edge from RA-node4 to RA-node2). The arrowhead distinction is for diagrammatic purposes only, and it has no added value for representation and interchange formats.

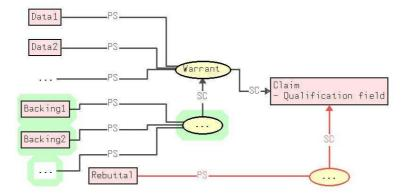


Figure 4 Toulmin scheme conceptualised as an argument network

- 3. I-node4 shows that our model allows for multiple node references. Thus, nodes may be referred to more than once. Consequently, argument networks are not restricted to tree-like structures as those used for modelling argument games or dialectical proof procedures (Amgoud & Cayrol 2002).
- 4. The two inference applications

```
I-node2, I-node3 -(RA-node1) \rightarrow I-node1 \pmod{\text{main claim}} I-node1, I-node6, I-node7 -(RA-node3) \rightarrow I-node2
```

show that in theory, cycles may occur.

- 5. CA-node1 links and supports both I-node1 and I-node5 reflecting the symmetrical nature of the conflict (many refer to this as a *rebut* attack). Also, PA-node2 emanating from I-node5 and supporting I-node1 indicates a preference for the former over the latter. One might therefore obtain the derived relationship that I-node5 defeats I-node1, given that it conflicts with (attacks) and is preferred to I-node1.
- 6. RA-node1 is asymmetrically attacked by I-node12 via CA-node2. An attack on an inference application is often referred to as an undercut (Pollock 1987). On the other hand a CA-node may also asymmetrically support (i.e., attack) an I-node. Such attacks are also referred to as undercuts in the literature (e.g., (Prakken & Sartor 1997) in which A undercuts A' if A proves (claims) what was assumed unprovable by A').

3.3.2 Argumentation à la Toulmin: an example

The scheme presented by Stephen Toulmin (Toulmin 1958) has been very influential in the computational modelling of argument. In its simplified form, Toulmin's scheme consistes of six essential elements, namely data (D), warrant (W), backing (B), qualifier (Q), rebuttal (R) and claim (C). These elements are usually depicted as follows:

$$D \longrightarrow Q, C$$

$$\mid \qquad \mid$$
since W unless R

$$\mid$$

$$B$$

A (somewhat liberal) translation of this scheme is displayed in Fig. 4. The shadow-encircled nodes together relate to the original backing B. Notice that in Fig. 4, R (rebuttal) attacks C (claim) rather than W (warrant). It is not clear from "The Uses of Argument" (Toulmin 1958) whether R should attack C or W. We have chosen the latter. Nevertheless, R can reasonably

be taken to attack C, to support not-C, to attack W, or to attack an implicit warrant. In this particular case our AIF approach does not advocate a specific mechanism for such translation, but merely that any of those translations should be representable in the present ontology.

3.3.3 A concrete and simple example

In Fig. 5 we show a concrete and simple example of an argument network for handling the well-known AI example of modelling the flying abilities of birds and penguins, and reasoning about whether a particular penguin opus can fly. In this case there are two arguments, one for fly(opus) and one for fly(opus), where "~" stands for negation.

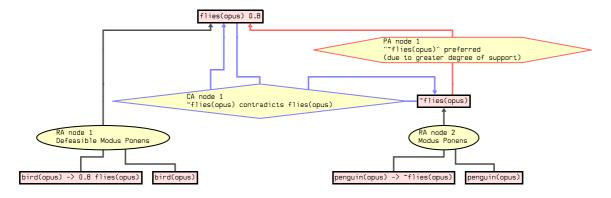


Figure 5 Modelling arguments "pro" and "con" flying abilities in birds: a concrete example of an argument network.

The argument for "flies(opus) is composed of one scheme-application, namely *Modus Ponens* (MP). A simplistic version of MP reads as follows: if there are two information nodes A(x) and A(x)->B(x) then conclusively infer B(x). The argument for flies(opus) is composed of one scheme-application, namely defeasible Modus Ponens (dMP). A simplistic version of dMP reads as follows: If there are two information nodes A(x) and A(x)-(qualifier)->B(x) then defeasibly infer B(x). The conflicting nodes flies(opus) and "flies(opus) are related by an intermediate CA-node linking the conflicting nodes in both directions. The argument for "flies(opus) is conclusive and therefore preferred to (and so defeats) the argument for flies(opus). Hence the intermediate PA-node linking "flies(opus) to flies(opus).

3.4 Communication: Locution / Protocols

The second group of concepts correspond to those which concern communication in the context of argumentation, for example, concepts which capture:

- The utterance of a statement containing an argument or argument network by an agent.
- A sequence of legal statements making reference to arguments/argument networks which could be made by a set of agents in order to make a decision or reach some other goal.

In turn, as with arguments/argument networks, communication also takes place in a context, elements of which may affect the interpretation of statements (such as references to the participants in a dialogue, the ontologies applying, the semantic models adopted, etc.). In this setting two main elements can be identified: *locutions*, which are individual words, phrases or expressions uttered by an agent, and *interaction protocols*, which are defined by sequences of locutions involving one or more (usually at least two) agents and normally designed to achieve a specific goal (such as reaching an agreement or giving information). Although locutions provide the basic building blocks of protocols, it is important to note that there are different "schools"

of thought" on how the semantics for locutions and protocols should be defined in terms of one another. One approach, such as FIPA ACL (FIPA 2001), holds that semantics are attributed to individual locutions; and the semantics of a protocol are a compound of the semantics of individual locutions. Another approach holds that the semantics of locutions vary depending on their context (e.g. the commitments made thus far) and hence their place in a particular protocol (Maudet & Chaib-draa 2003, Reed 2006).

3.4.1 Locutions

A rich literature exists on locutions of various types and their semantics. In terms of general agent communication, languages such as FIPA-ACL and KQML define sets of general locutions such as *inform*, request, query, tell and so on, each with an associated formal logical semantics. However, while these languages may provide useful resources, it is also clear from more specific argumentation literature that the types of locutions which occur frequently are more specific than (or different to) those found in FIPA-ACL/KQML. Typical examples include assert, accept, challenge, question, concede, and prefer.

While different authors use different labels for different locutions, there seem to often be similarities in semantics. Work such as that by McBurney, Parsons and Wooldridge (McBurney, et al. 2002), McBurney and Parsons (McBurney & Parsons 2002), Maudet and Chaib-draa (Maudet & Chaib-draa 2002) and McBurney, Hitchcock, and Parsons (McBurney, et al. 2005) provides a starting point for potentially determining a limited number of locutions which could form the core of an AIF, others potentially being added as extensions. In this setting, an AIF core ontology should include the generic notion of locution and distinguish a set of *individual locutions*, formed by a set of subclasses of the class of locutions listed at the beginning of this section. Locutions will have a number of associated properties. Based on the FIPA-ACL message structure specification (FIPA 2001), such properties might include: 10

- Sender: the agent uttering a locution (note that a distinction could also be made between the sender who makes an utterance and the originator(s) an agent or group of agents responsible for generating the utterance.)
- Receiver or Receivers: Agents "hearing" an utterance (distinctions could be made between intended recipients, those intentionally made aware of the message but not the intended recipients and those who unintentionally become aware of an utterance).
- Ontologies: the ontologies which define elements of the content.
- Language: the content language used in the content part of the message (which should itself have a formal semantics).
- *Protocol*: the protocol a locution is part of.
- Content: the object of the locution.
- Message management elements: items such as a message-identifier, a conversation-identifier, in-reply-to field etc.

3.4.2 Interaction Protocols

It is possible to construct comprehensive standards of language usage for computational systems that are widely used and relatively precise. This is the case for programming language standards (such as Prolog, dialects of ADA, etc.). By contrast, in areas where standardisation of more abstract concepts is required, consensus appears to be much harder to achieve, because abstract concepts are difficult to pin down uniquely in a simple way. In this circumstance it is often expedient to define precisely a core standard, containing only those elements essential to getting the job done, and then allow extensions to this core in a controlled (but perhaps less precise) way. An example of this form of standardisation is the Process Interchange Format (PIF) which is a

 $^{^{10}}$ Note that additionally one could add a slot for *semantics* which points to the defined formal semantics for the locution.

```
Model
                  \{Clause, \ldots\}
            :=
  Clause
                  Role :: Def
     Role
             :=
                  a(Type, Id)
                  Role | Message | Def then Def | Def or Def
      Def
                  M \Rightarrow Role \mid M \Rightarrow Role \leftarrow C \mid M \Leftarrow Role \mid C \leftarrow M \Leftarrow Role
Message
        C
                  Constant \mid P(Term, ...) \mid \neg C \mid C \land C \mid C \lor C
     Type
            :=
                  Term
        Id :=
                  Constant \mid Variable
        M
                  Term
    Term
                  Constant \mid Variable \mid P(Term, ...)
             :=
Constant
                  lower case character sequence or number
            :=
Variable
                  upper case character sequence or number
```

Figure 6 LCC syntax

standard for describing processes. The PIF core contains a small number of very generic concepts at the heart of that standard then allows those with specific process description needs to meet their own requirements by building on that core.

The definition of an interaction protocol language as part of an argument interchange format provides a number of advantages. If the protocol language can be used for computation then it can be effectively considered to be a programming standard, and history suggests that such standards tend to be durable because they connect to practice (or fail to connect and then die cleanly). If it is also declarative —and hence independent of current fashion in low level implementation languages or basic communications protocols—then it can support formal analysis and verification more readily. In addition, the use of a high level language arguably facilitates human readability. For software engineers there is a natural notion of pattern in the design of protocols and this is one approach to extension from a core protocol syntax to a (more interesting) set of extensions via patterns.

The design and analysis of protocols is an area where traditionally computer science has helped to supply standards. For example, Figure 6 defines the syntax of the Lightweight Coordination Calculus (LCC) that uses a combination of traditional specification drawn from CCS and logic programming (for details on LCC see (Robertson 2004)). An interaction model in LCC is a set of clauses, each of which defines how a role in the interaction must be performed. Roles are described by the type of role and an identifier for the individual agent undertaking that role. The definition of performance of a role is constructed using combinations of the sequence operator ('then') or choice operator ('or') to connect messages and changes of role. Messages are either outgoing to another agent in a given role (\Rightarrow) or incoming from another agent in a given role (\Leftarrow). Message input/output or change of role can be governed by a constraint defined using the normal logical operators for conjunction, disjunction and negation. Notice that there is no commitment to the system of logic through which constraints are solved –on the contrary, we would expect different agents to operate different constraint solvers. Hence the standardisation in LCC is on the generic language for describing interaction (only) and in this sense it is "core." This standardisation has also added benefit of having a style of description that is close to computation –in this case quite close to logic programming, despite the process operators—where there already exists a successful ISO standard.

3.5 Context: General Context/Participants/Theory

The third group of concepts in the ontology is that of elements which form the context in which argumentation takes place. In keeping with the distinction already made between concepts for

communication and those for arguments / argument networks, concepts related to context may also be usefully grouped into these two areas.

3.5.1 Communication Context

Here, context captures information relevant to argument-based dialogues. These include:

- Participants: Characterising participants in argument-based dialogues may require references to agents taking part in the dialogue, possibly including:
 - 1. Participant ID: an identifier for a participant.
 - 2. Participant role: the role of the participant in relation to the dialogue (e.g., pro, con, persuader, buyer, seller, etc.). This may influence the way dialogue proceeds.
- Dialogue topic: This refers to the main issue under discussion (e.g., the question under enquiry, or resource under negotiation).
- Dialogue type: a reference to the type of the dialogue (e.g., persuasion, negotiation (Walton & Krabbe 1995)). This can be simply a name, or it can be a pointer to a more elaborate dialogue typology.
- Background theory: This includes statements that participants agree upon (e.g., legal rules), and which may be used to construct arguments within the dialogue.
- Commitment stores: This is a data structure that allows agents to add and remove commitments during their dialogues (Hamblin 1970).
- Commitment rules: These are rules that specify how dialogue participants may modify the content of commitment stores.

3.5.2 Argument Network Context

Here, context captures information relevant to the interpretation and processing of the argument network.

- Argumentation theory rules: These are the rules that specify the way arguments are constructed and interpreted. In a way, they represent the underlying formal argumentation theory. These include:
 - 1. Inference rules: These can be thought of as the specifications of the types of inference application nodes that can be used in the argument network.
 - 2. Conflict rules: These can be thought of as domain specific declarative specifications of what it is for two pieces of information to be in conflict with each other.
 - 3. Preference rules: Similarly, these can be thought of as the specifications of the types of preference application nodes that can be used in the argument network.
- Background theory: This includes statements taken for granted (e.g., legal rules), and which may be used to interpret or process arguments.
- Domain ontologies: Additionally, references to ontologies could be added to interpret
 argument networks. For example, suppose an argument network represents claims and
 justifications of the medical properties of a particular drug. In order to process these
 arguments automatically, we may benefit from a specialised medical drug ontology while
 interpreting these arguments.

4 Some Use Cases for AIF

In this section we describe different use cases which illustrate how our AIF proposal fits into the broader landscape of tools and applications. Here we briefly present use case scenarios for an XML reification recently developed for the ASPIC (Argumentation Service Platform with

Integrated Components) project.¹¹ ASPIC aims at development of theoretical models for: a) formal logic-based inference of argument; b) decision making based on arguments for and against decision options; c) protocol based use of arguments so as to enrich purposive dialogues between agents; d) integration of argumentation with machine learning. ASPIC also aims to transition the aforementioned theoretical models to rigorously engineered generic software components, and provide a platform for application developers to integrate ASPIC components into stand-alone applications and agent technologies.

Currently, ASPIC has developed an inference component¹² based on a prototype developed by Gerard Vreeswijk, that is intended for deployment in agent applications and linkage to argument visualisation and editing tools. After describing the features of the inference component, we then briefly describe some use cases illustrating linkage of the component to visualisation and editing tools, and in so doing highlight requirements for a reification of the AIF concepts described in Section 3.2.

4.1 The ASPIC Inference Component

The ASPIC inference component can conceptually be broken down into four *Argumentation Modules* (ArMs) implementing:

- 1. Construction of tree structured arguments (ArgCon) from a knowledge base of facts and strict and defeasible rules.
- 2. Argument valuation (ArgVal), currently based on the 'weakest link' principle, but intending to offer a range of additional criteria for argument strength valuation (e.g., 'last link')
- 3. Definitions of argument interaction (*ArgInt*); in particular *attack* and *defeat*, where the latter additionally accounts for the relative strengths of arguments
- 4. Evaluation of the dialectical status of arguments (*ArgStat*) on the basis of the ways in which they interact. In particular, the component implements algorithms based on argument games for determining Dung acceptability under grounded and preferred semantics (Dung 1995).

4.2 Linking the Component to Argument Structuring and Visualisation Tools

A number of tools have been developed for construction and visualisation of arguments. These include:

- Diagrammatic/Graphical argument structuring and visualization tools in professional, research and pedagogic domains, focusing on the advantages argumentation brings to the process of capturing human reasoning and debate (e.g., Araucaria (Reed & Rowe 2004) and ArguMed (Verheij 1999), among others).
- Argument structuring and elicitation tools enabling users to incorporate their individual knowledge via argumentation and support users by providing access to further domain content for their arguments (e.g., Room 5 (Loui, et al. 1997))
- Systems aiming at machine-authoring effective arguments from knowledge bases which are presented to the human user, via reasoned and persuasive explanations (e.g., PLAID (Bench-Capon & Staniford 1995)).
- Collaborative decision making tools aiming at improving deliberation amongst multiple stakeholders (e.g., (Conklin & Begeman 1988)). Essentially, these systems enable construction of argument graphs through dialectical interaction amongst multiple users. These graphs embed answers to the hows and whys behind the decisions arrived at.

A useful, unifying perspective on the above tools might be to describe them all as employing argumentation as 'a framework to support the user's interaction with knowledge'. This involves:

¹¹ASPIC (IST-002307) is an Integrated Project of the European Union's 6th Framework (www.argumentation.org).

¹²See http://aspic.acl.icnet.uk/ for more details.

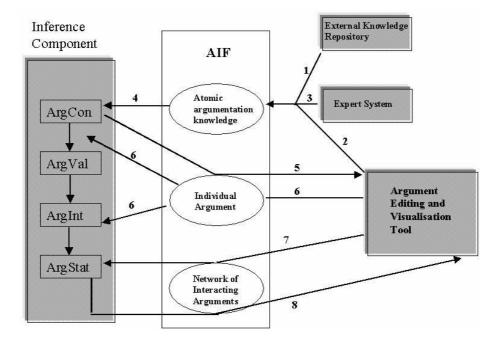


Figure 7 Linkage of Inference Component to external knowledge and Visualisation tool, illustrating representational requirements for AIF

- 1. knowledge elicitation from the user or knowledge retrieval from an external knowledge source
- 2. enhancing the explanatory power of knowledge through argument
- 3. guidance in construction of arguments
- 4. visualisation of arguments to aid understanding of the dialectical relationships between argument

It is in each of these areas that deployment of the inference component can enhance existing functionality and provide novel functionality. We describe some uses below, and in so doing highlight requirements for a reification of the AIF.

- Two modes of elicitation of 'atomic' knowledge for argument construction are envisaged. Firstly, retrieval from external knowledge repositories (arrow 1 in Fig. 7) including relational and deductive databases, ontologies, web-accessible knowledge services, and other agents. Visualisation and editing tools can be used to elicit entry of 'atomic argumentation knowledge' (the basic building blocks for argument construction) by a human user (arrow 2 in Fig.7). In both cases, the input must be mapped to some standard representation format for atomic argumentation knowledge which is subsequently communicated to the knowledge base (arrow 4 in Fig.7) from which ArgCon constructs arguments.
- Linkage of the ArgCon argumentation module to external knowledge bases (repositories) will facilitate argument structuring of system explanations. For example, consider an expert system that outputs an explanation (reasoning trace) of a successful Prolog query to a Prolog knowledge base. Linkage of this knowledge base to the ArgCon module (arrow 3), together with an appropriate mapping of the Prolog encoded knowledge to the common representation format, will facilitate the appropriate rendering of the explanation as an argument (arrow 5). Such rendering could be textual or also graphical (if linked to an argument visualization tool).
- Linkage of the ArgCon argumentation module to visualisation tools can also serve to guide users to construct valid arguments. For example, the ArgCon module can guide a user

(arrow 5) to enter natural language sentences instantiating an informal presumptive argument scheme (arrow 6) of the type described in (Walton 1996).

- The majority of existing tools lack mechanisms for automated evaluation of the dialectical status of the interacting arguments authored by a user (none implement evaluation of the Dung acceptability of arguments). By mapping networks of interacting arguments to a representation format for communication to the *ArgStat* argumentation module (arrow 7) for evaluation of the acceptability of the arguments authored.
- Furthermore, consider that what gives visualisation high utility in an argumentation context is that argumentation is inherently a process (Loui 1998) rather than an instant, static picture. Users can enhance their interaction in this explicit and visual process by rendering visualisation of the algorithmic proofs of acceptability of an argument. These proofs take the form of an argument game between a proponent and opponent (e.g., see (Cayrol, et al. 2003)) that can be displayed visibly to a user as a tree (arrow 8) in which, as in the case of a Dung framework, links between nodes (arguments) represent attacks. Again, this would require mapping to some representation format that can be provided as an input to the visualisation tool for rendering diagrammatically. Making transparent the workings of the inference component can enable the user to interact, adopting the role of proponent or opponent by submitting further arguments (as well as possibly information describing their strength and interactions with other arguments) as indicated by arrow 6.

5 Reifications

In this section we describe three example reifications of the AIF concepts defined in Section 3.2. By 'reification,' we mean a specific syntax, *concretizing* the AIF's abstract definitions, which can be unambiguously serialised and de-serialised for transmission between two communicating participants/software tools exchanging arguments. Note that in general:

- More than one reification may exist.
- Two different reifications may not be interoperable. That is, serializers for one reification may produce output which is not readable by parsers for another. The ontology specified here aims to make translations between reifications possible.
- While individual reifications will each aim to capture the semantics of the concepts defined
 in the AIF ontologies, they may also be influenced by the semantics of the encoding language
 used. Hence minor semantic differences as well as syntactic differences may arise.

5.1 An example reification of the AIF in the ASPIC project

An important use case identified in section 4.2 is the ability to communicate an evaluated argument network that can then be unambiguously interpreted by the receiver. This use case also subsumes other use cases such as the ability to represent a single argument tree and argument interactions and has been implemented in the ASPIC prototype inference engine. The engine uses a Prolog-like syntax for users to define strict and defeasible rules and beliefs and query those rules and beliefs using several variations of Dung semantics. The main outputs of the prototype engine are a human-readable diagram for the proof graph of the query and a machine consumable XML document that represents the same graph with some additional context.

An example proof diagram is shown in Fig. 8. The proof shown is associated with the query, 'born_USA(herman)?' and the following knowledge base:

```
born_USA(W) <- born_Pennsylvania(W).
speak_German(X) <- speak_PennDutch(X).
born_Pennsylvania(Y) <- speak_PennDutch(Y) 0.8.
    born_USA(Z) <- speak_German(Z) 0.9.
speak_PennDutch(herman).</pre>
```

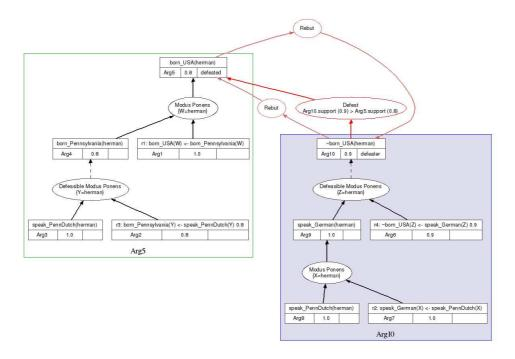


Figure 8 An example inference proof graph as generated by the ASPIC inference prototype. The proof graph is produced after reasoning over the claim 'is herman born in the USA?'. In this instance, using logical contradiction and defeat based on weakest link argument valuation, the claim is deemed inadmissible.

In the prototype language, defeasibility is indicated with a weight (0,1), known as 'degree of belief'. The weight allows an ordering over rules and facts that can be used to compare arguments. Thus the first two rules in the example knowledge base are strict and the last two defeasible, with the fourth one being preferred to the third. The query shown is evaluated using preferred credulous semantics (Dung 1995) and weakest link argument valuation. Other options include grounded semantics, last link valuation, and restricted rebutting (Caminada & Amgoud 2005) where an argument whose top rule is defeasible cannot rebut an argument whose top rule is strict.

Two XML schemas have been defined for ASPIC. The first, a general AIF schema is an attempt to capture and constrain the minimal schema for defining an AIF argument graph in XML. The second is a specific schema which extends the first schema with implementation details from the inference engine. A diagram showing the design of the general schema is shown in Fig. 9. It is anticipated that the majority of AIF generators will be able to inherit this schema and extend it for their particular purposes, and this is what has been done for the case of the inference engine schema. One constraint that is not expressible in the current draft of the general schema is that I-nodes may not be directly connected to other I-nodes (via an edge). This constraint would have to be explicitly checked by consumers of this schema, and not captured by schema validation tools alone.

The particular schema for the inference engine extends the general schema in several ways. The context is expanded with details of the generating engine, the knowledgebase, the query options and the result of the query. Information nodes (I-nodes) are extended with a type (rule or fact), a qualifier (degree of belief) and a status (defeated, defeater or admissible). The status attribute allows individual argument trees to be identified because it is only the top arguments in an argument tree that are given status by the engine. Finally, S-nodes are extended with details of

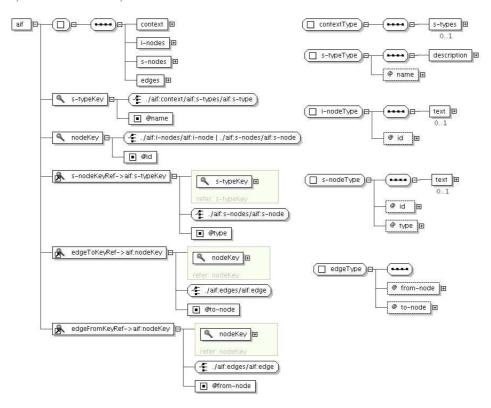


Figure 9 Diagrammatic view of the AIFXML schema as drafted for ASPIC. The top level, *aif* element has four 'container' sub-elements: *context*, *S-nodes*, *I-nodes* and *edges*. These are shown along with unique key and keyref constraints in the left-hand side of the diagram. The right hand side of the diagram indicates the design of the container sub-elements.

the substitution used to form the grounded claim of an argument in inference scheme application nodes.

5.2 An example reification of the AIF in Araucaria

To demonstrate the breadth of the proposed AIF ontology, a second reification will be used to show how our proposal can accommodate a mature extant representation scheme, viz. Araucaria's AML (Reed & Rowe 2004). One of the advantages of exploring the relationship between AML and the AIF is that the Araucaria and the other tools that support AML cater for a variety of different theoretical frameworks and approaches. If AML as a whole can be mapped into AIF, then by extension the same applies for these different approaches. We briefly consider here three styles supported by Araucaria. First, the traditional box-and-arrow diagrams that not only characterise formal diagrammatic approaches to argument theory, but that also represent an intuitive and straightforward visual language for back-of-the-envelope style jottings. Second, the influential Toulmin approach (see section 3.3.2) with a strong jurisprudential and pedagogic heritage. And third, the Wigmore style analysis, used exclusively in legal practice (Wigmore 1913). Though the three approaches differ significantly in their ontological characters, intended audiences, and domains of use, they also share a number of features that has made them amenable to AML-based representation –and that means they form just a subset of what the AIF can represent.

The example shown in Fig. 10 is taken from one of Wigmore's cases, *Hatchett v. Com.*, and shows just a small part of the argument. In summary, the prosecution is trying to show that Y. died of poison (A). Two lines of argument are provided, one, circumstantial, that Y. fell dead shortly after drinking some whisky (7), and second, testimonial, that Y. said before dying that

5 REIFICATIONS 19

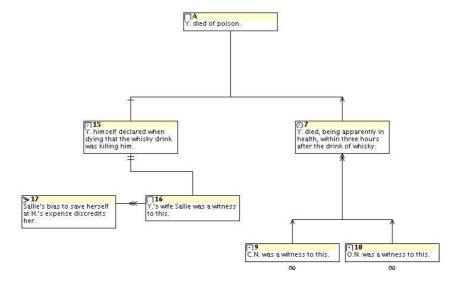


Figure 10 The poison case - Wigmore analysis

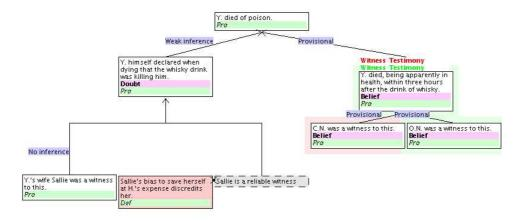


Figure 11 The poison case – Standard analysis

the whisky was killing him (15). The first claim has two witnesses (9, 10), the second just one (16). The defence attacks the second witness claim by pointing out the corroborative evidence that the witness is biased (17). The various other marks indicate the strength of relationships between the arguments, and that evidence has been admitted to the jury (the ∞ on boxes 9 and 10).

The same analysis when rendered in Araucaria's box-and-arrow approach is shown in Fig. 11, which emphasises the scheme relationships but does not show different classes of evidence. This approach also highlights that some interesting is going on with the defence's claim of Sallie's bias: it is working to attack the Witness Testimony inference scheme in an undercutting style.

Given the inter-translation between these two versions of the same analysis, we would hope that the AIF version would support either interpretation. As Fig. ?? demonstrates, the AIF ontology handles the underlying structures easily. The probandum (A: Y. died of poison) is supported through two separate S-nodes that embody specific rule applications. The first makes the link from

Y's actual death (7). That in turn is supported, through two applications of the witness testimony argumentation scheme, by two individual accounts of his death (9, 10). The other line of support for A is from the application of a rule that links from the premise (15) (that Y. himself declared that the whisky was killing him). That premise in turn is supported through an application of the witness testimony scheme which is founded upon testimony evidence (16). However, there is an application of a conflict definition that undermines (or, specifically, undercuts) the application of the witness testimony scheme, founded upon the bias of the witness (17). This offers a clear example of how conflict definitions function to encapsulate the critical questions associated with a particular presumptive argumentation scheme (Walton 1996).

This AIF representation includes structural information, some of which is explicit in the boxand-arrow diagram, and some of which in the Wigmore analysis. The only information that is lost (such as the fine-grained analysis of evidence types provided in the Wigmore framework) can be re-introduced as values on node attributes in a Wigmore (or legalistic) extension to the core ontology.

5.3 An example reification of the AIF in RDF Schema/RDF

The reification of the AIF reported in this sub-section is an attempt to exploit the potential of Semantic Web technology (Antoniou & van Harmelen 2004) in argument representation and processing. The Semantic Web effort, led by Tim Berners-Lee, attempts to create a universal medium for information exchange by giving computer-understandable meaning (semantics) to the content of documents on the World Wide Web. Particularly useful for the context of the Semantic Web is the Resource Description Framework (RDF)¹³ which provides a general framework for describing Internet resources. RDF defines a resource as any object that is uniquely identifiable by an Uniform Resource Identifier (URI). Properties (or attributes) of resources are defined using an object-attribute-value triple, called a statement.¹⁴ RDF statements can be represented as 3-tuples, as directed graphs, or using a standard XML-based syntax. Unlike XML, which describes document models in directed-tree-based nesting of elements, RDF's model is based on arbitrary graphs, which are better suited for creating conceptual domain models. That way, RDF can provide a more concise way of describing rich semantic information about resources. As a result, more efficient representation, querying and processing of domain models become possible.

RDF Schema (RDFS)¹⁵ is an (ontology) language for describing vocabularies in RDF using terms described in the RDF Schema specification. RDFS provides mechanisms for describing characteristics of resources, such as the domains and ranges of properties, classes of resources, or class taxonomies. RDFS (vocabulary describing) statements are themselves described using RDF triples. Recently (Rahwan & Sakeer 2006), we have first specified the AIF core ontology in RDFS using the Protégé ontology development environment.¹⁶ For example, the following RDFS code declares the class PA-Node and states that it is a sub-class of the class S-Node.

```
<rdfs:Class rdf:about="&kb;PA_Node" rdfs:label="PA_Node">
    <rdfs:subClassOf rdf:resource="&kb;S-Node"/>
    </rdfs:Class>
```

Next, the following elements from Toulmin's scheme were introduced as I-Nodes: claim, data, backing, rebuttal, and qualifier. All these elements represent passive declarative knowledge. Toulmin's warrant was expressed as an RA-Node, since it holds part of the argument together, namely the data nodes and the claim. Similarly, we introduced two other types of RA-Nodes: Rebuttal-Application nodes (used to link rebuttal nodes to claims) and

¹³http://www.w3.org/RDF/

¹⁴Sometimes, an *attribute* is referred to as a *property* or a *slot*.

¹⁵http://www.w3.org/TR/rdf-schema/

¹⁶http://protege.stanford.edu/

5 REIFICATIONS 21

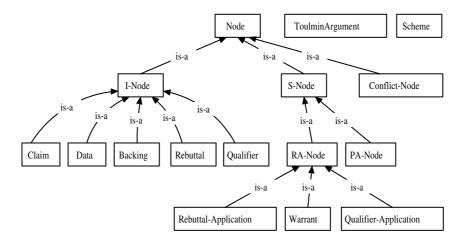


Figure 12 Toulmin argument class hierarchy in RDF Schema as an extension of AIF ontology

Qualifier-Application nodes (used to link qualifier nodes to claims). The resulting ontology is represented in Fig. 12.

Note that the concept ToulminArgument is a standalone concept. Instances of this concept will express complete arguments expressed in Toulmin's scheme. Such instances must therefore refer to instances of the various elements of the scheme. The ontology imposes a number of restrictions on these elements and their interrelationships. In particular, each Toulmin argument must contain exactly one claim, exactly one warrant, exactly one qualifier, at least one backing, and at least one data. The following RDFS code declares the property claim which links instances of ToulminArgument to instances of type Claim, and states that each ToulminArgument must be linked to exactly one Claim:

```
<rdf:Property rdf:about="&kb;claim"
    a:maxCardinality="1"
    a:minCardinality="1"
    rdfs:label="claim">
    <rdfs:domain rdf:resource="&kb;ToulminArgument"/>
    <rdfs:range rdf:resource="&kb;Claim"/>
</rdf:Property>
```

In our ontology, we defined various types of edges to capture every type of edge, such as those that emanate from backing nodes to warrant nodes, those from warrants to claims, and so on. Note that according to our proposal a single claim node can belong to multiple instances of Toulmin arguments. Thus, for example, a single claim may be supported by multiple arguments. Moreover, a single data node could contribute to multiple unrelated claims. The RDF graph model enables such flexibility.

With the ontology in place, it is now possible to create instances of the Toulmin argument scheme in RDF. Figure 13 shows an instance representing the argument mentioned above for justifying the war on a country called Irat.

In the Figure, we distinguished S-Nodes by dotted boxes although from they are treated the same from the point of view of RDF processing.

Our ultimate aim is to provide an infrastructure for publishing semantically annotated arguments on the Semantic Web using a language that is semantically rich and amenable to machine processing. The choice of RDF as a representation language was motivated by its expressive power and the availability of tools for navigating and processing RDF statements.

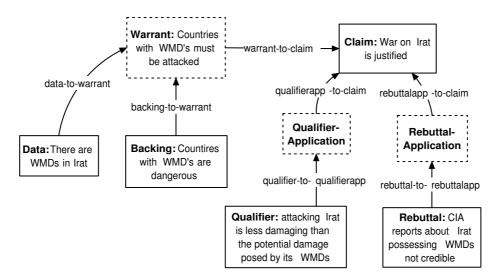


Figure 13 RDF graph for a Toulmin argument

In order to test our idea, we uploaded the argument instances on an installation of Sesame:¹⁷ an open source RDF repository with support for RDF Schema inferencing and querying. Sesame can be deployed on top of a variety of storage systems (relational databases, in-memory, filesystems, keyword indexers, etc.), and offers a large set of tools to developers to leverage the power of RDF and RDF Schema, such as a flexible access API, which supports both local and remote access, and several query languages, such as RQL and SeRQL. Sesame itself was deployed on the Apache Tomcat server, which is essentially a Java servlet container.

We have written a number of queries to demonstrate the applicability of our approach. The following query retrieves all warrants, data and backings for the different arguments in favour of the claim that "War in Irat justified."

The output of the above query returned by Sesame will be the following:

| | WARRANT-TEXT | DATA-TEXT | BACKING-TEXT |
|---|----------------------|--------------------|----------------------|
| Ī | Countries with WMD's | There are WMD's in | Countries with WMD's |
| | must be attacked | Irat | are dangerous |

Query results can be retrieved via Sesame in XML for further processing. In this way, we could build a more comprehensive system for navigating argument structures through an interactive user interface that triggers such queries.

¹⁷http://www.openrdf.org/

6 Conclusions and Open Issues

As discussed in Section 1, our AIF proposal aims at overcoming two major limitations present in currently available argument mark-up languages. On the one hand, existing argument mark-up languages are tailored to be used with a specific tool rather than for facilitating inter-operability of arguments among a variety of tools. On the other hand, these languages are primarily aimed at enabling users to structure arguments through diagrammatic linkage of natural language sentences rather than using formal logical statements. These limitations constitute a significant hindrance to the development and practical deployment of argumentation systems, mainly because of the lack of a shared, agreed notation or "interchange format" for argumentation and arguments.

In order to solve this problem we have developed a draft specification for an Argument Interchange Format intended for representation and exchange of data between various argumentation tools and multi-agent reasoning and communication structures. The development of such an AIF is a highly challenging endeavor, as it requires providing an abstract model for capturing different features from a number of different scientific areas (such as argumentation theory, multiagent systems, and non-classical logics). In this context, it must be remarked that our proposal is a 'consensus' abstract model emerged from joint work among researchers from these different areas rather than a fully fledged proposal. Further, as noted in Section 3.2.5, the current model may well not capture all types of argumentation that are of interest. Specific significant open issues which arose during discussion included:

- 1. Currently no distinction is being made for AIF formalisms which might be used in GUI/Tool import-export type application and those which might be used in agent-to-agent communication. While the core concepts may be the same it remains an open issue as to whether one format can really adequately cover both cases.
- 2. Given the potential richness of the communication concepts ontology it remains an open issue as to how close to generic Agent Communication Languages (ACLs such as FIPA-ACL, KQML etc.) AIF definitions may get. This affects possible re-use of ACL concepts and/or overlap with them and/or worries about tractability issues which affected ACL semantics also affecting the semantics of concepts defined here.
- 3. How should the community of users around the AIF organize themselves to agree on core concepts and extensions?
- 4. How should reifications be generated in detail from high level concepts (e.g. development of specific RDF / XML schemas or other syntax forms?

We think that future research for enhancing our current AIF proposal should aim at providing appropriate answers for some of these open issues. In this respect, contributions, suggestions and comments from other researchers interested in standardising an AIF are welcome. Finally, it must be remarked that this article is focused on presenting the final conclusions of our joint research work as a draft specification. A longer version of this document (containing initial inputs, previous versions and a discussion forum) for feedback can be found on the AIF website at http://x-opennet.org/aif/.

Acknowledgements

Support is gratefully acknowledged from Agentlink III ¹⁸ and the ASPIC project (FP6-IST-002307)¹⁹ (both funded by the European Comission), as well as from Ramón y Cajal Program (MCyT, Spain), from Spanish Projects TIC2003-00950, TIN2004-07933-C03-01/03 and TIN2004-07933-C03-03, and from CONICET (Argentina). Additional inputs and contributions are also gratefully acknowledged from all of the following: Leila Amgoud, Trevor Bench-Capon, Jamal Bentahar, Ivan Bratko, Martin Caminada, Sylvie Doutre, John Fox, Dan Grecu, David Hitchcock,

¹⁸http://www.agentlink.org

¹⁹http://www.argumentation.org

Tsakou Ioanna, Paul Krause, Nicolas Maudet, Peter McBurney, Maxime Morge, Martin Mozina, Simon Parsons, Henri Prade, Henry Prakken, Glenn Rowe, Dave Robertson, Michael Rovatsos, Carles Sierra, Simon Wells, and Michael Wooldridge.

While efforts have been made to reach a consensus on the content of this document, it is important to note that it remains the integration of a wide range of inputs, hence the final result may not necessarily reflect the opinion of everybody who contributed – authorship or being listed as contributor does not necessarily imply complete agreement with the text.

References

- L. Amgoud & C. Cayrol (2002). 'A Reasoning Model Based on the Production of Acceptable Arguments'.

 Annals of Mathematics and Artificial Intelligence 34(1–3):197–215.
- G. Antoniou & F. van Harmelen (2004). A Semantic Web Primer (Cooperative Information Systems). MIT Press, Cambridge MA, USA.
- T. J. M. Bench-Capon (1997). 'Argument in Artificial Intelligence and Law'. Artificial Intelligence and Law 5(4):249–261.
- T. J. M. Bench-Capon & G. Staniford (1995). 'PLAID: proactive legal assistance'. In *Proceedings of the fifth international conference on Artificial intelligence and law*, pp. 81–88. ACM Press.
- M. Caminada & L. Amgoud (2005). 'An Axiomatic Account of Formal Argumentation'. In Proc. of the Twentieth National Conference on Artificial Intelligence and the Seventeenth Annual Conference on Innovative Applications of Artificial intelligence, Menlo Park, Calif. AAAI Press.
- D. Carbogim, et al. (2000). 'Argument-based applications to knowledge engineering'. Knowledge Engineering Review 15(2):119–149.
- C. Cayrol, et al. (2003). 'On Decision Problems related to the preferred semantics for argumentation frameworks'. Journal of Logic and Computation 13(3):377–403.
- C. Chesñevar, et al. (2006). 'Argument-Based Critics and Recommenders: A Qualitative Perspective on User Support Systems'. Data & Knowledge Engineering (in press) .
- C. I. Chesñevar, et al. (2000). 'Logical models of arguments'. ACM Computing Surveys 32(4):337–383.
- J. Conklin & M. L. Begeman (1988). 'gIBIS: a hypertext tool for exploratory policy discussion'. ACM transactions on office information systems $\mathbf{6}(4):303-331$.
- P. M. Dung (1995). 'On the Acceptability of Arguments and its Fundamental Role in Nonmonotonic Reasoning, Logic Programming and n-Person Games'. Artificial Intelligence 77(2):321–358.
- M. Elhadad (1995). 'Using Argumentation in Text Generation'. Journal of Pragmatics 24:189-220.
- L. Emmet & G. Cleland (2002). 'Graphical Notations, Narratives and Persuasion: a Pliant Systems Approach to Hypertext Tool Design'. In HYPERTEXT 2002, Proceedings of the 13th ACM Conference on Hypertext and Hypermedia, June 11-15, 2002, University of Maryland, College Park, MD, USA, pp. 55-64, New York, USA. ACM Press.
- FIPA (2001). 'Communicative Act Library Specification'. Tech. Rep. XC00037H, Foundation for Intelligent Physical Agents.
- A. J. García & G. R. Simari (2004). 'Defeasible Logic Programming: An Argumentative Approach'. Theory and Practice of Logic Programming 4(1):95–138.
- T. F. Gordon & N. Karacapilidis (1997). 'The Zeno argumentation framework'. In *Proceedings of the Sixth International Conference on AI and Law*, pp. 10–18, New York, NY, USA. ACM Press.
- C. L. Hamblin (1970). Fallacies. Methuen, London, UK.
- A. Kakas & P. Moraitis (2003). 'Argumentation Based Decision Making for Autonomous Agents'. In *Proc. 2nd International Joint Conference on Autonomous Agents and Multi-Agent Systems* (AAMAS'03), pp. 883–890.
- P. A. Kirschner, et al. (eds.) (2003). Visualizing Argumentation: Software Tools for Collaborative and Educational Sense-Making. Springer-Verlag, London.
- R. Loui, et al. (1997). 'Progress on Room 5: A testbed for public interactive semi-formal legal argumentation'. In *Proceedings of the Sixth International Conference on Artificial Intelligence and Law*, pp. 207–214, New York. ACM Press.
- R. P. Loui (1998). 'Process and Policy: Resource-Bounded Nondemonstrative Reasoning'. Computational Intelligence: An International Journal 14.
- N. Maudet & B. Chaib-draa (2002). 'Commitment-based and dialogue-game based protocols: new trends in agent communication languages'. *The Knowledge Engineering Review* 17(2):157–179.
- N. Maudet & B. Chaib-draa (2003). 'Commitment-based and Dialogue-game based Protocols New Trends in Agent Communication Language'. *Knowledge Engineering Review* 17(2):157–179.
- P. McBurney, et al. (2005). 'The eight-fold way of deliberation dialogue'. Intelligent Systems (In press)

.

- P. McBurney & S. Parsons (2002). 'Games that agents play: A formal framework for dialogues between autonomous agents.'. *Journal of Logic, Language and Information, Special Issue on Logic and Games* 11(3):315–334.
- P. McBurney & S. Parsons (2003). 'Dialogue Game Protocols'. In M.-P. Huget (ed.), Communication in Multiagent Systems, vol. 2650 of Lecture Notes in Computer Science, pp. 269–283. Springer Verlag, Berlin, Germany.
- P. McBurney, et al. (2002). 'Desiderata for agent argumentation protocols'. In *Proceedings of the First International Joint Conference on Autonomous Agents and Multi-Agent Systems (AAMAS 2002)*, pp. 402–409. ACM Press.
- S. Modgil (2005). 'Nested Argumentation and its Application to Decision Making over Actions'. In *Proc. Second Int. Workshop on Argumentation in Multi-Agent Systems*, Netherlands.
- S. Parsons, et al. (eds.) (2006). Argumentation in Multi-Agent Systems, Second International Workshop, ArgMAS 2005, Utrecht, Netherlands, July 26, 2005, Revised Selected and Invited Papers, vol. 4049 of Lecture Notes in Artificial Intelligence. Springer Verlag, Berlin, Germany.
- J. Pollock (1987). 'Defeasible Reasoning'. Cognitive Science 11:481–518.
- H. Prakken & G. Sartor (1997). 'Argument-based extended logic programming with defeasible priorities'. Journal of Applied Non-Classical Logics 7:25–75.
- H. Prakken & G. A. W. Vreeswijk (2002). 'Logics for defeasible argumentation'. In D. Gabbay & F. Günthner (eds.), *Handbook of Philosophical Logic*, vol. 4, pp. 219–318. Kluwer Academic Publishers.
- I. Rahwan (2005). '(Editor) Special Issue on Argumentation in Multi-Agent Systems'. Journal of Autonomous Agents and Multi-Agent Systems (JAAMAS) 11(2):115–206.
- I. Rahwan, et al. (eds.) (2005). Argumentation in Multi-Agent Systems: First International Workshop, ArgMAS 2004, New York, NY, USA, July 19, 2004, Revised Selected and Invited Papers, vol. 3366 of Lecture Notes in Artificial Intelligence. Springer Verlag, Berlin, Germany.
- I. Rahwan, et al. (2003). 'Argumentation Based Negotiation'. Knowledge Engineering Review 18(4):343–375.
- I. Rahwan & P. V. Sakeer (2006). 'Towards Representing and Querying Arguments on the Semantic Web'. In P. E. Dunne & T. J. M. Bench-Capon (eds.), Computational Models of Argument (Proceedings of COMMA 2006), Amsterdam, The Netherlands. IOS Press.
- C. Reed (2006). 'Representing Dialogic Argumentation'. Knowledge Based Systems 19(1).
- C. Reed & T. J. Norman (eds.) (2004). Argumentation Machines: New Frontiers in Argument and Computation, vol. 9 of Argumentation Library. Kluwer Academic Publishers, Dordrecht, The Netherlands.
- C. Reed & G. W. A. Rowe (2004). 'Araucaria: Software for Argument Analysis, Diagramming and Representation'. *International Journal of AI Tools* 14(3-4):961–980.
- D. Robertson (2004). 'Multi-agent Coordination as Distributed Logic Programming'. In *International Conference on Logic Programming*, pp. 416–430, Sant-Malo, France.
- S. B. Shum, et al. (2000). 'ScholOnto: An Ontology-Based Digital Library Server for Research Documents and Discourse'. *International Journal of Digital Libraries* **3**(3):237–248.
- S. B. Shum, et al. (2006). 'Modelling Naturalistic Argumentation in Research literatures: Representation and Interaction Design Issues'. *International Journal of Intelligent Systems, Special Issue on Computational Modelling of Naturalistic Argumentation*.
- K. Sycara (1992). 'The PERSUADER'. In D. Shapiro (ed.), *The Encyclopedia of Artificial Intelligence*. John Wiley & Sons.
- S. Toulmin (1958). The Uses of Argument. Cambridge University Press, Cambridge, UK.
- B. Verheij (1999). 'Automated argument assistance for lawyers'. In *Proceedings of the Seventh International Conference on Artificial Intelligence and Law*, pp. 43–52, New York. ACM Press.
- D. Walton (1996). Argumentation Schemes for Presumptive Reasoning. Lawrence Erlbaum Associates.
- D. N. Walton & E. C. W. Krabbe (1995). Commitment in Dialogue: Basic Concepts of Interpersonal Reasoning. SUNY Press, Albany NY, USA.
- J. H. Wigmore (1913). The Principles of Judicial Proof. Little Brown & Co.