Author Query Form

Journal Title: Journal of Thermoplastic Composite Materials (JTC)

Article Number: 401850

Dear Author/Editor,

Greetings, and thank you for publishing with SAGE. Your article has been copyedited and typeset, and we have a few queries for you. Please address these queries when you return your proof corrections. Thank you for your time and effort.

Please ensure that you have obtained and enclosed all necessary permissions for the reproduction of artistic works, (e.g. illustrations, photographs, charts, maps, other visual material, etc.) not owned by yourself, and ensure that the Contribution contains no unlawful statements and does not infringe any rights of others, and agree to indemnify the Publisher, SAGE Publications Ltd, against any claims in respect of the above warranties and that you agree that the Conditions of Publication form part of the Publishing Agreement.

Any colour figures have been incorporated for the on-line version only. Colour printing in the journal must be arranged with the Production Editor, please refer to the figure colour policy outlined in the e-mail.

Please assist us by clarifying the following queries:

- 1. Please provide better quality image for Figures 2, 4 and 5.
- 2. Please provide the page range for Ref. [19].

Fracture Behavior of Recyclable All-Polypropylene Composites Composed of α - and β -Modifications

Stocchi and V. Pettarin*

Institute of Materials Science and Technology, University of Mar del Plata and National Research Council, Av. Juan B. Justo 4302, B7608FDQ Mar del Plata, Argentina

A. Izer, T. Bárány, and T. Czigány

Department of Polymer Engineering, Faculty of Mechanical Engineering, Budapest University of Technology and Economics, H-1111 Budapest, Muegyetem rkp. 3, Hungary

C. Bernal

Advanced Materials Group, INTECIN, Department of Mechanical Engineering, Engineering School, University of Buenos Aires and National Research Council, Av. Paseo Colón 850, C1063ACV, Ciudad Autónoma de Buenos Aires, Argentina

ABSTRACT: The fracture behavior of all-PP composites was studied under quasistatic loading conditions. Fracture toughness was evaluated by means of different fracture mechanics approaches depending on materials' behavior. Composites consolidated at low temperature exhibited pop-in features and the failure occurs typically by delamination and tape stretching and fracture. With increasing consolidation quality – i.e., with increasing processing temperature – the delamination became less pronounced, and so the tape stretching occurred, before the specimens break. In composites consolidated at the highest temperature investigated (190°C), the laminate-like structure typical of self-reinforced composites produced according to film-stacking method was lost. Accordingly, composites behave as if

Journal of Thermoplastic Composite Materials, Vol. 00—2011

0892-7057/11/00 1–14 \$10.00/0 DOI: 10.1177/0892705711401850 © The Author(s), 2011. Reprints and permissions: sagepub.co.uk/journalsPermissions.nav

[Ver: A382 8.07r/W] [8.3.2011-1:11pm] [1-14] [Page No. 1] FIRST PROOFS {SAGE}JTC/JTC 401850.3d (jtc) Paper: JTC 401850 Keyword

1

^{*}Author to whom correspondence should be addressed. E-mail: pettarin@fi.mdp.edu.ar Figures 1, 2, 5 and 6 appear in color online http://jtc.sagepub.com

they were only α -PP and β -PP matrices: α -rPP exhibited typical brittle fracture of α -PP, while β -rPP exhibited the stable behavior with fully yielded ligament before crack propagation commonly observed for β -PP. In general, stress–strain behavior changed from stable to unstable and fracture toughness strongly decreased as consolidation quality increased. Based on these results and previous findings, it can be concluded that the properties of self-reinforced PP composites can be tailored for a given application through the quality of consolidation.

KEY WORDS: polypropylene, self-reinforced composites, fracture behavior, toughness

INTRODUCTION

POLYPROPYLENE (PP) IS apparently the major polymeric construction material of the future in view of its impressive growth figures of the past years. However, PP as such has to be reinforced to meet the high demands on stiffness and strength in engineering applications and glass fibers are the major reinforcing elements used in these materials. Unfortunately, in view of recyclability, glass fibers are components which still cause environmental problems, both in mechanical recycling and thermal recycling (incineration).

An important contribution to environment preservation and energy saving may come from our ability to recover, recycle, and/or reuse materials. Consumer consciousness, waste management regulations, and environmental legislation are all pushing the manufacturers of raw materials and end-products to carefully consider the environmental impact of their products at all stages of the life cycle, including ultimate disposal. This scenario obviously involves also composite materials, increasingly used in several industrial sectors. In fact, there is a marked interest to improve the methods for recycling and reusing the existing composites, or to develop new materials intrinsically more suitable to be recycled and reused. In this framework, a great deal of efforts has been expended for the development of the so-called 'single-polymer' or self-reinforced polymer composite materials [1].

The concept of 'single-polymer' composites was first described by Capiati and Porter [2] using oriented polyethylene filaments and polyethylene powder with different melting points. Following this study, a large number of different techniques have been reported in the literature, for combining an oriented fiber with a separate phase to form the matrix.

The so-called 'all-PP' composites are designed to compete with traditional thermoplastic composites such as glass fiber-reinforced PP (GF-PP). In comparison to the classical composites, self-reinforced composites have some advantages in addition to the good mechanical properties: the enhanced recyclability and low density which are achieved using the same polymer for both fiber and matrix phases of the composite [3–10]. Unlike

GF-PP, all-PP composites can be entirely melted down at the end of the product life for recycling into PP feedstock [11]. As a consequence, all-PP composites are gaining acceptance in automotive applications.

Further promising possibility to widen the processing window is to exploit the polymorphism-related difference between the melting temperature of β -(matrix) and α -phases (reinforcement) of PPs. Note that the β -PP has a markedly lower melting temperature that the α form [12–19]. Therefore, the β -PP can fulfill the role of matrix, while the stretched α -PP should work as reinforcement. The resulting composite is really a PP homocomposite – the matrix and the reinforcement differ from one another only in their crystalline modifications. This was confirmed in previous works [10,20,21].

Consolidation degree was proved to influence the mechanical behavior [22]. For assurance of the reliability of these materials in structural applications, it is of paramount interest to study and understand the fracture resistance of composites. In addition, the study may be useful also in the optimum design of structural materials.

Traditionally toughness has been characterized by the Izod or Charpy impact energy. It has long been recognized that the impact energy is a very complicated strain rate function of the plastic and fracture work with generally the plastic work dominating. The Izod and Charpy tests have lost favor in mechanical engineering because they cannot be used directly in design, but they still have use for comparing the toughness of a particular polymer composite system. Design of structural parts, their connecting, and assembly may be based on fracture mechanical approaches. In their desire to characterize toughness of polymer composites more exactly, many researchers have turned to fracture mechanics.

In this study, the fracture behavior of all-PP composites was studied under quasi-static conditions and toughness was evaluated by means of fracture mechanics approaches.

EXPERIMENTAL

Materials and Sample Preparation

A plain woven fabric (Stradom SA., Czestochowa, Poland) composed of highly stretched split PP tapes with a nominal weight of $180\,\mathrm{g/m^2}$ (approximately $180\,\mu\mathrm{m}$ in thickness) was used as reinforcement. Two kinds of PP were used as matrix materials: a random PP copolymer (TIPPLEN R351F TVK Nyrt., Tiszaújváros, Hungary), and β -form of the same copolymer. Thermal and tensile properties of matrices and PP fabric are given in Table 1. The melting temperature of the β -modification was clearly below that of the corresponding α -version, as expected.

Table 1. Thermal and mechanical properties of materials determined by differential scanning calorimeter [10] and uniaxial tensile test.

Material	7 _m (°C)	Tensile properties	
		E (GPa)	σ _r (MPa)
α-rPP	142.5	897 ± 16	21.3±0.5
β-rPP	131.3	904 ± 36	19.5 ± 0.8
α -PP fabric	172.4	NA	465 ± 32^{a}

^aMeasured on a single tape.

The matrix films (nine layers) and the reinforcing woven fabrics (eight plies) were laminated according to the film-stacking method. Since the properties of the fabrics showed some directional anisotropy, they were assembled adopting a cross-ply lay-up to make the resulting sheets orthotropic. Self-reinforced PP composite sheets with a thickness of 2.5 mm and a nominal reinforcement (i.e., α-PP fabric) content of 50 wt₇% were produced by compression molding of a film-stacked package. It was demonstrated in previous works that there was no significant effect of the holding time and pressure on consolidation degree of composites. Therefore, composites were obtained by only varying processing temperature. It was selected 5-45°C above the relevant matrix melting temperature, i.e., composites were processed at 147°C, 162°C, 177°C, and 190°C. For the melting temperature, the differential scanning calorimetry (DSC) melting peak was considered (Figure 1). The consolidation process took place as follows: after heating up the molds, the film-stacked package was inserted and held for 30 s without pressure and for 90 s under a pressure of 7 MPa, and then it was cooled down to 50°C with a cooling rate of 7.5°C/min and demolded. It is noteworthy that the holding time at processing temperature was kept as short and low, respectively, as possible to prevent shrinkage (relaxation) of the fibers.

Mechanical Tests and Data Reduction

Fracture characterization was carried out on mode I double edge-notched tensile (DENT) specimens cut from 3-mm thick plaques (nominal width W was 23 mm and nominal length S was $100 \, \mathrm{mm}$), at a cross-head speed of $10 \, \mathrm{mm/min}$. Sharp notches were introduced by scalpel-sliding a razor blade having an on-edge tip radius of $0.13 \, \mathrm{mm}$.

Different fracture mechanics approaches were applied depending on materials' behavior.

In cases where there is no significant crack growth resistance, the value of the J-integral at initiation, $J_{\rm Ic}$, is a good measure of toughness. The J-integral is conventionally defined for nonlinear elastic materials as a path-independent line integral. In fact, the single-specimen J formulation has

[Ver: A3B2 8.07r/W] [8.3.2011-1:11pm] [1-14] [Page No. 4] FIRST PROOFS {SAGE}JTC/JTC 401850.3d (jtc) Paper: JTC 401850 Keyword

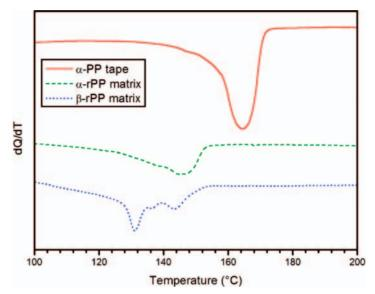


Figure 1. DSC melting curves of matrices and reinforcement.

been extensively used in the past to characterize the ductile fracture in polymers [23,24]. Although ASTM E813 and ASTM E1152 apply only to ductile fracture, more recent standards, allow *J*-integral of testing materials that fail by cleavage. The J_c parameter [23,25] is applicable to characterize the quasi-brittle failure behavior (load–displacement curves with sharp load drop at the point of fracture) of specimens with a crack to depth ratio close to 0.5. J_c was evaluated at the instability load point by calculating the fracture energy required to produce cleavage behavior of pre-cracked specimens having a crack depth-to-width ratio of $0.45 \le a/W \le 0.55$ as:

$$J_c = \frac{\eta U_{tot}}{B(W - a)} \tag{1}$$

where U_{tot} is the overall fracture energy, i.e., the total area under the load–deflection curve, B the thickness of tested specimens, and η a geometry factor for DENT specimens is expressed as [26]

$$\eta = -0.06 + 5.99 \left(\frac{a}{W}\right) - 7.42 \left(\frac{a}{W}\right)^2 + 3.29 \left(\frac{a}{W}\right)^3 \tag{2}$$

The *J*-integral approach is a natural extension of linear elastic fracture mechanics and works best for not too ductile fractures. A methodology that

[Ver: A3B2 8.07r/W] [8.3.2011-1:11pm] [1-14] [Page No. 5] FIRST PROOFS {SAGE}JTC/JTC 401850.3d (jtc) Paper: JTC 401850 Keyword

works best for very ductile fracture that has been used for polymer composites is the essential work of fracture (EWF) approach. This approach was first proposed for plane-stress ductile metal fractures [27] and later applied to polymers [28,29]. The aim of the EWF approach is to separate the work performed in the fracture process zone, W_e , from the total work of fracture, W_f , that in ductile polymers is often dominated by the work of plastic deformation, W_p .

$$W_f = W_e + W_p \tag{3}$$

The work performed in the fracture process zone, termed as EWF, is a quasi-material property only dependent on the specimen thickness. The EWF method makes use of the fact that the essential work and the plastic work scale differently:

$$W_f = w_e l B + \beta w_p l^2 B \tag{4}$$

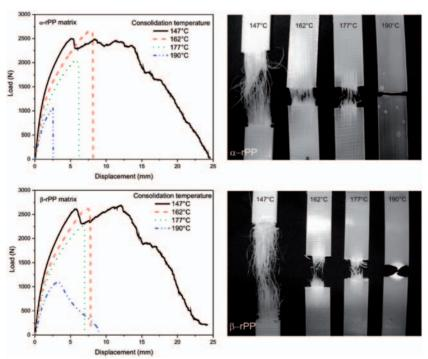


Figure 2. Load-displacement curves and macroscopic failure behavior of all-PP composites.

[Ver: A3B2 8.07r/W] [8.3.2011-1:11pm] [1-14] [Page No. 6] FIRST PROOFS {SAGE}JTC/JTC 401850.3d (jtc) Paper: JTC 401850 Keyword

where B is the plate thickness, β the shape factor, and w_e and w_p the specific EWF and the specific non-EWF, respectively. By dividing W_f by the ligament area lB, one obtains the specific total work w_f that can be expressed as:

$$w_f = w_e + \beta w_p l \tag{5}$$

If the entire specimen ligament deforms plastically before fracture initiation, then the specific essential work can be found by testing different ligament lengths and extrapolating the specific total work of fracture to zero ligament length. In recent years, the EWF method has been extensively applied to polymers and there is a draft standard of the European Structural Integrity Society [30]. The EWF method delivers a single-fracture parameter that is representative of crack propagation.

It is noteworthy that J_{Ic} and w_e can be compared since they should be identical or very similar, as was indeed corroborated by several authors [31–34]. The EWF approach can also be used for plane-strain fracture J_{Ic} either obtained from slow-strain rate tests [35,36] or impact tests [37].

Broken samples were studied by optical microscopy and lateral views of tested samples were examined by scanning electron microscopy (SEM) after they had been coated by a thin layer of gold.

RESULTS AND DISCUSSION

Figure 2 shows typical DENT load-displacement curves along with typical failure behavior for all composites. Composites consolidated at lower temperature (147°C) exhibited pop-in features, i.e., crack propagation occurred by the stick-slip mechanism. Each load drop resulted in a peak linked with the crack progress. The failure occurred typically by delamination and stretching with subsequent tensile failure of tapes. Load remained constant during these events and dropped to zero gradually. With increasing consolidation quality (with increasing processing temperature), the delamination and the tape stretching became less pronounced when the specimens broke (note that the delamination process absorbs high energy but easy delamination is linked to poor tensile and flexural mechanical properties). Composites consolidated at 162°C and 177°C exhibited non-linear quasibrittle behavior with abrupt load drop. A different phenomenon was observed in composites consolidated at 190°C. Optical laminate-like structure typical of self-reinforced composites produced according to filmstacking method was lost. Accordingly, composites behaved as if they were only α -rPP and β -rPP matrices: α -rPP consolidated at 190°C exhibited typical brittle fracture of α -PP, while β -rPP consolidated at 190°C exhibited

[Ver: A382 8.07r/W] [8.3.2011-1:11pm] [1-14] [Page No. 7] FIRST PROOFS {SAGE}JTC/JTC 401850.3d (jtc) Pager: JTC 401850 Keyword




Figure 3. Light microscopy photographs of some typical failures.




Figure 4. SEM micrograph of typical failure of a poorly consolidated composite.

stable behavior with fully yielded ligament before crack propagation commonly observed for β-rPP. It should be recalled that in the case of composites obtained at high processing temperatures, significant transcrystalline layer was detected along the tapes as studied on thin sections by polarized light microscopy [38]. This transcrystalline layer has grown from

+ [Ver: A3B2 8.07r/W] [8.3.2011-1:11pm] [1-14] [Page No. 8] FIRST PROOFS {SAGE}JTC/JTC 401850.3d (jtc) Paper: JTC 401850 Keyword

1

the melted surface of the reinforcing tapes. Next to the transcrystalline layer, the matrix material crystallized in a spherulitic structure. Note that for processing temperatures as low as 162°C, some melting of tape surface occurred (see DSC curves in Figure 1). Existence of the transcrystalline layer ensures improved adhesion between the matrix and reinforcement. It seems that at the higher consolidation temperature (190°C) which is far above the temperature of the end of the melting peak of the reinforcement (~174°C) almost total melting of reinforcing tapes occurred, so the fabric and the

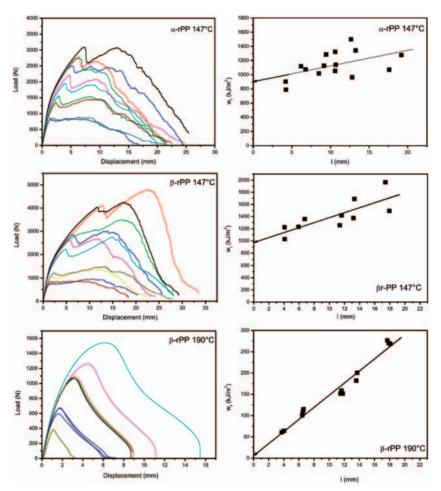


Figure 5. Load-displacement curves and work of fracture plots for composites which exhibited stable behavior.

[Ver: A3B2 8.07r/W] [8.3.2011-1:11pm] [1-14] [Page No. 9] FIRST PROOFS {SAGE}JTC/JTC 401850.3d (jtc) Paper: JTC 401850 Keyword

matrix are not only adhesively but also cohesively bonded, losing reinforcement effect.

It is noteworthy that composites consolidated at the lowest temperature (147°C) absorb considerable higher energy than the better consolidated at intermediate temperatures (167°C and 177°C).

Optical micrographs give extra evidence of failure mechanisms. Some examples are shown in Figure 3. In poorly consolidated samples, debonding of tapes is clearly seen as white lines, and stretching of tapes can be easily observed. Moreover, lateral SEM inspection of failed samples confirms massive delamination of fabric tapes (Figure 4). In α -rPP-based composites consolidated at 190°C, on the other hand, no signs of plastic deformation are found, while β -rPP-based composites consolidated at 190°C exhibited fully yielded ligament.

Based on load-displacement curves and observed failure surfaces, toughness was evaluated using both Fracture Mechanics approaches described in experimental section. In Figure 5, load-displacement curves showing similarity along with work of fracture graphs are shown for composites in which toughness was estimated by the EWF approach. Toughness values are listed in Table 2 along with their deviations. It is clearly seen that those values decrease with increasing processing temperature (consolidation) (Figure 6) and no significant differences can be found between the two different matrices investigated.

From the above discussion, it can be concluded that in poorly consolidated composites, PP tapes debond from the PP matrix, so crack advances passing through the PP matrix leaving PP fibers practically intact and available for load carrying. This toughening mechanism, in which the fibers completely bridge the crack faces, preventing the composite from undergoing catastrophic failure, is known as a fully bridging situation [39]. After a certain degree of crack face displacement, fibers no longer bridge the

•
J_c (kJ/m ²)
536.6 ± 46.5
299.4 ± 39.5
6.8 ± 1.0
_
547.8 ± 46.7
413.3 ± 104.3
-

Table 2. Toughness of self-reinforced PP composites.

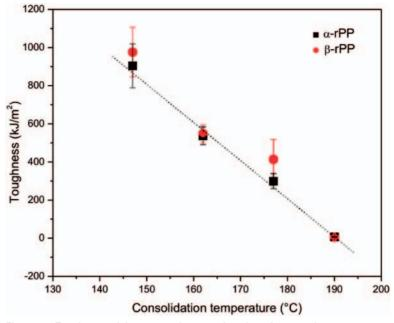


Figure 6. Toughness of the composites as a function of processing temperature.

crack faces and load starts to fall, while fibers continuously break, allowing the composites to reach a higher level of final displacement. The extension of this mechanism depends on the degree of adhesion between matrix and fabric: the lower the adhesion, the higher the degree of crack bridge. Hence, the superior performance of poorly consolidated composites is based on the high degree of PP fibrillation, giving rise to improved energy absorption capability with sustained crack growth stability through crack surface bridging and large drawability.

CONCLUSIONS

The fracture behavior of all-PP composites was studied under quasi-static loading conditions and toughness was evaluated by means of different fracture mechanics approaches depending on the materials' response.

It was found that stress-strain behavior changed from stable to unstable and fracture toughness strongly decreased as consolidation quality increased.

The superior performance of poorly consolidated composites is based on the high degree of PP fibrillation, giving rise to improved energy absorption

capability with sustained crack growth stability through crack surface bridging and large drawability.

Based on the results of this investigation and previous results on similar composites [22,38], it can be concluded that the properties of the composites can be tailored for a given application through the quality of consolidation.

ACKNOWLEDGMENTS

Authors thank the National Research Council of Argentina, the MINCyT (Argentina), the Hungarian-Argentinean Intergovernmental Science and Technology Programme (TéT AR-1/2007), and the Hungarian Scientific Research Fund (OTKA 75117) for financial support for this investigation. T. Bárány thanks the János Bolyai Research Scholarship of the Hungarian Academy of Sciences.

REFERENCES

- Kmetty, A., Bárány, T. and Karger-Kocsis, J. (2010). Self-reinforced Polymeric Materials: A Review, Prog. Polym. Sci., 35: 1288–1310.
- Capiati, N.J. and Porter, R.S. (1975). The Concept of One Polymer Composites Modelled with High Density Polyethylene, J. Mater. Sci., 10: 1671–1677.
- Hine, P.J., Ward, I.M., Jordan, N.D., Olley, R. and Bassett, D.C. (2003). The Hot Compaction Behaviour of Woven Oriented Polypropylene Fibres and Tapes. I. Mechanical Properties, *Polymer*, 44: 1117–1131.
- 4. Bhattacharyya, D., Maitrot, P. and Fakirov, S. (2009). Polyamide 6 Single Polymer Composites, *Express. Polym. Lett.*, **3**: 525–532.
- Alcock, B., Cabrera, N.O., Barkoula, N.M., Loos, J. and Peijs, T. (2006). The Mechanical Properties of Unidirectional All-Polypropylene Composites, *Composites Part A*, 37: 716–726.
- Alcock, B., Cabrera, N.O., Barkoula, N.M., Spoelstra, A.B., Loos, J. and Peijs, T. (2007).
 The Mechanical Properties of Woven Tape All-Polypropylene Composites. *Composites Part A*, 38: 147–161.
- Houshyar, S. and Shanks, R.A. (2003). Morphology, Thermal and Mechanical Properties of Poly(Propylene) Fibre-Matrix Composites, *Macromol. Mater. Eng.*, 288: 599–606.
- 8. Houshyar, S. and Shanks, R.A. (2006). Mechanical and Thermal Properties of Flexible Poly(Propylene) Composites, *Macromol. Mater. Eng.*, **291**: 59–67.
- 9. Bárány, T., Izer, A. and Czigány, T. (2006). On Consolidation of Self-reinforced Polypropylene Composites, *Plast. Rubber. Compos.*, **35**: 375–379.
- Bárány, T., Izer, A. and Karger-Kocsis, J. (2009). Impact Resistance of All-Polypropylene Composites Composed of Alpha and Beta Modifications, *Polym. Test.*, 28: 176–182.
- 11. Bárány, T., Izer, A. and Menyhárd, A. (2010). Reprocessability and Melting Behaviour of Self-reinforced Composites Based on PP Homo and Copolymers, *J. Therm. Anal. Calorim.*, **101**: 255–263.
- Varga, J., Mudra I. and Ehrenstein, G.W. (1999). Highly Active Thermally Stable Beta Nucleating Agents for Isotactic Polypropylene, J. Appl. Polym. Sci., 74: 2357–2368.
- 13. Varga, J. (2002). Beta-Modification of Isotactic Polypropylene: Preparation, Structure, Processing, Properties, and Application, J. Macromol. Sci. Phys., 41(4–6): 1121–1171.

- Menyhárd, A., Varga, J. and Molnár, G. (2006). Comparison of Different Beta-Nucleators for Isotactic Polypropylene, Characterisation by DSC and Temperature-modulated DSC (TMDSC) Measurements, J. Therm. Anal. Calorim., 83: 625–630.
- Varga, J., Ehrenstein, G.W. and Schlarb, A.K. (2008). Vibration Welding of Alpha and Beta Isotactic Polypropylenes: Mechanical Properties and Structure, *Express. Polym. Lett.*, 2: 148–156.
- Romankiewicz, A., Sterzynski, T. and Brostow, W. (2004). Structural Characterization of Alpha- and Beta-nucleated Isotactic Polypropylene, *Polym. Int.*, 53: 2086–2091.
- Grein, C. and Gahleitner, M. (2008). On the Influence of Nucleation on the Toughness of iPP/EPR Blends with Different Rubber Molecular Architectures, *Express. Polym. Lett.*, 2: 392–397.
- Wang, S.W., Yang, W., Xu, Y.J., Xie, B.H., Yang, M.B. and Peng, X.F. (2008). Crystalline Morphology of Beta-nucleated Controlled-Rheology Polypropylene, *Polym. Test.*, 27: 638–644
- 19. Varga, J. and Ehrenstein, G.W. (1999). Beta-modification of Isotactic Polypropylene, In: Karger-Kocsis, J. (ed.), *Polypropylene: An A–Z Reference*, Kluwer, Dordre
- Bárány, T., Karger-Kocsis, J. and Czigány, T. (2006). Development and Characterization of Self-reinforced Poly(propylene) Composites: Carded Mat Reinforcement, *Polym. Adv. Technol.*, 17: 818–824.
- 21. Abraham, T.N., Siengchin, S. and Karger-Kocsis, J. (2008). Dynamic Mechanical Thermal Analysis of All-PP Composites Based on Beta and Alpha Polymorphic Forms, *J. Mater. Sci.*, **43**: 3697–3703.
- Izer, A. and Bárány, T. (2010). Effect of Consolidation on the Flexural Creep Behaviour of All-Polypropylene Composite, Express. Polym. Lett., 4: 210–216.
- Plati, E. and Williams, J.G. (1975). The Determination of the Fracture Parameters for Polymers in Impact, *Polym. Eng. Sci.*, 15(6): 470–477.
- Bernal, C., Rink, M. and Frontini, P.M. (1999). Load Separation Principle in J-R. Curve Determination of Ductile Polymers, *Macromol. Symp.*, 147: 235–248.
- ASTM E1820 (1996). Standard Test Method for Measurement of Fracture Toughness, ASTM, Philadelphia.
- 26. Grellmann, W. and Reincke, K. (2004). Quality Improvement of Elastomers Application of Instrumented Notched Tensile-Impact Testing for Assessment of Toughness, *Material prüfung*, **46**: 168–175.
- 27. Cotterell, B. and Reddel, J.K. (1977). The Essential Work of Plane Stress Fracture, *Int. J. Fract.*, **13**(3): 267–277.
- 28. Mai, Y.W. and Cotterell, B. (1986). On the Essential Work of Ductile Fracture in Polymers, *Int. J. Fract.*, **32**: 105–125.
- Bárány, T., Czigány, T. and Karger-Kocsis, J. (2010). Application of the Essential Work of Fracture (EWF) Concept for Polymers, Related Blends and Composites: A Review, *Prog. Polym. Sci.*, 35: 1257–1287.
- Clutton, E. (2001). Essential Work of Fracture, In: Moore, D.R., Pavan, A. and Williams, J.G. (eds.), Fracture Mechanics Testing for Polymers, ESIS Pub. 28. pp. 177–195, Elsevier, Amsterdam.
- 31. Mai, Y.W. and Powell, P.J. (1991). Essential Work of Fracture and integral Measurements for Ductile Polymers, *Polym. Sci. Part B: Phys.*, 29: 785–793.
- Paton, C.A. and Hashemi, S.J. (1992). Plane-stress Essential Work of Ductile Fracture for Polycarbonate, *Mater. Sci.*, 27: 2279–2290.
- 33. Saleemi, A.S. and Nairn, J.A (1990). The Plane-Strain Essential Work of Fracture as a Measure of the Fracture Toughness of Ductile Polymers, *Polym. Eng. Sci.*, **30**: 211–218.
- 34. Levita, G., Parisi, L. and Marchetti, A. (1994). The Work of Fracture in Semiductile Polymers, *J. Mater. Sci.*, **29**: 4545–4553.

[Ver: A3B2 8.07r/W] [8.3.2011-1:11pm] [1-14] [Page No. 13] FIRST PROOFS {SAGE}JTC/JTC 401850.3d (jtc) Paper: JTC 401850 Keyword

35. Wu, J.S. and Mai, Y.W (1996). The Essential Fracture Work Concept for Toughness Measurement of Ductile Polymers, *Polym. Eng. Sci.*, **36**: 2275–2288.

- Luna, P., Bernal, C., Cisilino, A., Frontini, P., Cotterell, B. and Mai, Y.W. (2003). The Application of the Essential Work of Fracture Methodology to the Plane Strain Fracture of ABS 3-Point Bend Specimens, *Polymer*, 44: 1145–1150.
- 37. Wu, J.S. and Mai, Y.W. and Cotterell, B (1993). Fracture-Toughness and Fracture Mechanisms of PBT/PC/IM Blend. Part1. Fracture Properties, *J. Mater. Sci.*, **28**: 3373–3384.
- Izer, A., Bárány, T. and Varga, J. (2009). Development of Woven Fabric Reinforced All-Polypropylene Composites with Beta Nucleated Homo- And Copolymer Matrices, Compos. Sci. Technol., 69: 2185–2192.
- 39. Smith, E (1989). A Discussion of Results from Models Simulating Crack Tip Reinforcement: Fully Bridged Situation, *Int. J. Eng. Sci.*, 27: 1473–1477.

[Ver: A3B2 8.07r/W] [8.3.2011-1:11pm] [1-14] [Page No. 14] FIRST PROOFS {SAGE}JTC/JTC 401850.3d (jtc) Paper: JTC 401850 Keyword