

RECEIVED: July 5, 2021 ACCEPTED: September 5, 2021 PUBLISHED: September 23, 2021

Anomalous couplings in Higgs-boson pair production at approximate NNLO QCD

Daniel de Florian, a Ignacio Fabre, a Gudrun Heinrich, b Javier Mazzitelli c and Ludovic Scyboz d

^a International Center for Advanced Studies (ICAS) and ICIFI, ECyT-UNSAM, Campus Miguelete, 25 de Mayo y Francia, 1650 Buenos Aires, Argentina

E-mail: deflo@unsam.edu.ar, ifabre@unsam.edu.ar, gudrun.heinrich@kit.edu, jmazzi@mpp.mpg.de, ludovic.scyboz@physics.ox.ac.uk

ABSTRACT: We combine NLO predictions with full top-quark mass dependence with approximate NNLO predictions for Higgs-boson pair production in gluon fusion, including the possibility to vary coupling parameters within a non-linear Effective Field Theory framework containing five anomalous couplings for this process. We study the impact of the anomalous couplings on various observables, and present Higgs-pair invariant-mass distributions at seven benchmark points characterising different m_{hh} shape types. We also provide numerical coefficients for the approximate NNLO cross section as a function of the anomalous couplings at $\sqrt{s} = 14 \text{ TeV}$.

Keywords: NLO Computations, QCD Phenomenology

ARXIV EPRINT: 2106.14050

^bInstitute for Theoretical Physics, Karlsruhe Institute of Technology (KIT), Wolfgang-Gaede-Str. 1, 76131 Karlsruhe, Germany

^c Max Planck Institute for Physics, Föhringer Ring 6, 80805 München, Germany

^dRudolf Peierls Centre for Theoretical Physics, University of Oxford, Parks Road, Oxford OX1 3PU, U.K.

Co	ontents	
1	Introduction	1
2	Higgs-boson pair production within an EFT framework	3
3	Phenomenological results and coupling coefficients	4
	3.1 Total cross section	5
	3.2 Differential results and heat maps	6
	3.3 Fitting procedure and results for the coupling coefficients	9
4	Conclusions	11
\mathbf{A}	EFT parameter points used for the fit	12

1 Introduction

The Higgs sector is being explored at the LHC with impressive success, having established the coupling of the Higgs boson to all the electroweak gauge bosons [1], the top [2, 3] and bottom quarks [4, 5], the tau lepton [6, 7] and recently moving towards indication for Higgs couplings to muons [8, 9]. In addition to these important results, it is also crucial to study Higgs boson self-couplings, which provide a way to explore the potential that drives the electroweak symmetry breaking mechanism. The trilinear Higgs boson self-coupling is still rather weakly constrained, even though the limits have improved considerably in Run II [10–13]. The precision of the measurements of Higgs boson couplings to other particles and itself will increase substantially in the high-luminosity phase of the LHC [14, 15]. Therefore, simulations of the effects of anomalous couplings in the Higgs sector also need to achieve rather small uncertainties.

Higgs-boson pair production in gluon fusion is a process with direct access to the trilinear Higgs boson self-coupling c_{hhh} . An established deviation from its Standard Model (SM) value would be a clear sign of new physics. However, if c_{hhh} is different from the value predicted by the SM, it is very likely that other Higgs couplings are also modified, such that several anomalous couplings, entering the process $gg \to HH$ dominantly within an Effective Field Theory (EFT) framework, should be studied simultaneously. Furthermore, in order to get reliable predictions, higher-order QCD corrections need to be taken into account, not only for the SM cross section but also in the case anomalous couplings are included.

The loop-induced process $gg \to HH$ at leading order has been calculated in refs. [16–18]. Before the full next-to-leading order (NLO) QCD corrections became available, the $m_t \to \infty$ limit ("Heavy Top Limit, HTL"), sometimes also called "Higgs Effective Field"

Theory (HEFT)" approximation, has been used. In this limit, the NLO corrections were first calculated in ref. [19] using the so-called "Born-improved HTL", which involves rescaling the NLO results in the $m_t \to \infty$ limit by the LO result in the full theory. In ref. [20] an approximation called "FT_{approx}" was introduced, which contains the real radiation matrix elements with full top-quark mass dependence, while the virtual part is calculated in the Born-improved HTL approximation. The NLO QCD corrections with full top-quark mass dependence became available more recently [21–24]. The NLO results of refs. [21, 22] have been combined with parton shower Monte Carlo programs in refs. [25–28], where ref. [28] introduced the possibility of varying five Higgs couplings.

In the $m_t \to \infty$ limit, the next-to-next-to-leading order (NNLO) QCD corrections have been computed in refs. [29–33]. The calculation of ref. [33] has been combined with results including the top-quark mass dependence as far as available in ref. [34], defining an NNLO_{FTapprox} result which contains the full top-quark mass dependence at NLO as well as in the double real radiation part. Soft gluon resummation combined with these results has been presented in ref. [35]. N³LO corrections are also available [36, 37], where in ref. [37] the N³LO results in the HTL have been "NLO-improved" using the results of refs. [25, 27]. In ref. [38], NNLO results in the Born-improved heavy top limit including the effect of anomalous couplings were presented, see also ref. [39] for the NLO case.

The scale uncertainties at NLO are still at the 10% level, while they are decreased to about 5% when including the NNLO corrections and to about 3% at N^3LO in the "NLO-improved" variant. The uncertainties due to the chosen top mass scheme have been assessed in refs. [23, 24, 40].

In this work we present a study of the anomalous couplings relevant to the process $gg \to HH$ within a non-linear EFT operator expansion, at approximate NNLO in QCD (which we will denote by NNLO'). It builds on the results presented in ref. [38], and extends them to include the full NLO QCD corrections from ref. [41]. Thus NNLO' contains NNLO results in the heavy top limit, where exact Born expressions have been used whenever the higher-order corrections in the HTL factorise, as well as NLO corrections with full top-quark mass dependence.

In particular, we provide coefficients for all the possible combinations of anomalous couplings that can occur at NNLO for the total cross section, analogous to what has been provided at NLO in ref. [41]. These coefficients can then be used to reconstruct the cross section for any combination of coupling values. Furthermore, we show results for seven benchmark points characteristic of certain shape types of the Higgs-boson pair invariant-mass distribution m_{hh} , which have been identified by an NLO shape analysis presented in ref. [42].

This paper is organised as follows. In section 2 we describe the theoretical framework and the definition of the anomalous couplings. Section 3 contains the phenomenological results, including total cross sections and differential distributions for the benchmark points, and the description of the fitting procedure for the coefficients of the anomalous couplings, together with the corresponding results. Finally, we conclude in section 4.

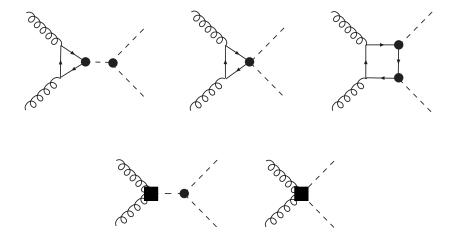


Figure 1. Higgs-boson pair production in gluon fusion at leading order in QCD and at chiral dimension $d_{\chi}=4$. The black dots indicate vertices from anomalous couplings present already at leading order in the chiral Lagrangian $(d_{\chi}=2)$, the black squares denote local operators contributing at $(d_{\chi}=4)$.

2 Higgs-boson pair production within an EFT framework

The calculation builds on the ones presented in refs. [28, 38, 41] and therefore the methods will be described only briefly here, focusing on the new aspects.

We work in a non-linear EFT framework, sometimes also called Electroweak Chiral Lagrangian (EWChL) including a light Higgs boson [43, 44] or HEFT (Higgs Effective Field Theory), not to be confused with the heavy top limit, which is sometimes also called HEFT. It relies on counting the chiral dimension of the terms contributing to the Lagrangian [45], rather than counting the canonical dimension as in the Standard Model Effective Field Theory (SMEFT). As a consequence, the EWChL is also suitable to describe strong dynamics in the Higgs sector. Applying this framework to Higgs-boson pair production in gluon fusion, keeping terms up to, and including, chiral dimension $d_{\chi} = 4$, we obtain the effective Lagrangian relevant to this process as

$$\mathcal{L} \supset -m_t \left(c_t \frac{h}{v} + c_{tt} \frac{h^2}{v^2} \right) \bar{t} t - c_{hhh} \frac{m_h^2}{2v} h^3 + \frac{\alpha_s}{8\pi} \left(c_{ggh} \frac{h}{v} + c_{gghh} \frac{h^2}{v^2} \right) G^a_{\mu\nu} G^{a,\mu\nu} . \tag{2.1}$$

In the EWChL framework there are a priori no relations between the couplings. In general, all couplings may have arbitrary values of $\mathcal{O}(1)$. The conventions are such that in the SM $c_t = c_{hhh} = 1$ and $c_{tt} = c_{ggh} = c_{gghh} = 0$. The EWChL coefficients can be related [39] to those in the SMEFT at Lagrangian level, however how to treat double insertions of operators and squared dimension-6 terms at cross section level is less straightforward when attempting to relate the two EFT frameworks. The diagrams at leading order in QCD and chiral dimension four are shown in figure 1.

There are different normalisation conventions for the anomalous couplings in the literature. In table 1 we summarise some conventions commonly used. For the relation to the corresponding parameters in the SMEFT we refer to ref. [28].

Eq. (2.1) , i.e. \mathcal{L} of ref. $[41]$	Ref. [46]	Ref. [39]
c_{hhh}	κ_{λ}	c_3
c_t	κ_t	c_t
c_{tt}	c_2	$c_{tt}/2$
c_{ggh}	$\frac{2}{3}c_g$	$8c_g$
c_{gghh}	$-\frac{1}{3}c_{2g}$	$4c_{gg}$

Table 1. Translation between different conventions for the definition of the anomalous couplings.

In ref. [41] the NLO QCD corrections were calculated within this framework. These corrections have been implemented into the code ggHH [27, 28], which is a public code available at [47], where the real radiation matrix elements were implemented using the interface between GoSam [48, 49] and the POWHEG-BOX [50–52] and the virtual two-loop corrections use the results of the calculations presented in refs. [21, 22]. In turn, approximate NNLO QCD corrections in a similar EFT framework have been computed in ref. [38], working in the heavy top limit improved by inserting LO form factors with full top mass dependence. The results described in this paper are obtained by performing an additive combination of the ones presented in refs. [38, 41], i.e. keeping the full top mass dependence up to NLO and adding the approximate results for the genuine NNLO piece. We will denote our results by NNLO'.

We can describe the dependence of the NNLO cross section on the five anomalous couplings in terms of 25 coefficients a_i , following refs. [41, 46, 53]:

$$\sigma_{\text{BSM}}/\sigma_{\text{SM}} = a_1 c_t^4 + a_2 c_{tt}^2 + a_3 c_t^2 c_{hhh}^2 + a_4 c_{ggh}^2 c_{hhh}^2 + a_5 c_{gghh}^2 + a_6 c_{tt} c_t^2 + a_7 c_t^3 c_{hhh}$$

$$+ a_8 c_{tt} c_t c_{hhh} + a_9 c_{tt} c_{ggh} c_{hhh} + a_{10} c_{tt} c_{gghh} + a_{11} c_t^2 c_{ggh} c_{hhh} + a_{12} c_t^2 c_{gghh}$$

$$+ a_{13} c_t c_{hhh}^2 c_{ggh} + a_{14} c_t c_{hhh} c_{gghh} + a_{15} c_{ggh} c_{hhh} c_{gghh} + a_{16} c_t^3 c_{ggh}$$

$$+ a_{17} c_t c_{tt} c_{ggh} + a_{18} c_t c_{ggh}^2 c_{hhh} + a_{19} c_t c_{ggh} c_{gghh} + a_{20} c_t^2 c_{ggh}^2$$

$$+ a_{21} c_{tt} c_{ggh}^2 + a_{22} c_{ggh}^3 c_{hhh} + a_{23} c_{ggh}^2 c_{gghh} + a_{24} c_{ggh}^4 + a_{25} c_{ggh}^3 c_t. \tag{2.2}$$

While at LO only the first 15 coefficients contribute, at NLO 23 coupling combinations occur and at NNLO 25 combinations are possible.

It is worth stressing that the functional dependence described in eq. (2.2), which holds for the exact NNLO cross section, is also valid for the approximate results presented in this work. To this end, the fact that the combination of the full NLO and approximate NNLO is done through an additive approach becomes crucial, since e.g. a simple multiplicative rescaling would not respect the functional form of eq. (2.2) (and, in particular, due to the new combinations appearing at NNLO it would be ill-defined for certain values of the anomalous couplings).

3 Phenomenological results and coupling coefficients

Our results are calculated at a centre-of-mass energy of $\sqrt{s} = 14 \,\text{TeV}$. The parton distribution functions PDF4LHC15 [54–57] have been used, interfaced via LHAPDF [58], along

benchmark	c_t	c_{hhh}	c_{tt}	c_{ggh}	c_{gghh}	$\sigma_{ m NLO}$ [fb]	$\sigma_{\mathrm{NNLO'}}$ [fb]	$K_{ m NLO}$	$K_{ m NNLO'}$	ratio to SM
SM	1	1	0	0	0	$32.90^{+14\%}_{-16\%}$	$36.69^{+0.0\%}_{-4.3\%}$	1.66	1.85	1.00
1	0.94	3.94	$-\frac{1}{3}$	0.5	$\frac{1}{3}$	$222.6^{+18\%}_{-14\%}$	$237.2^{+2.7\%}_{-5.4\%}$	1.90	2.03	6.47
2	0.61	6.84	$\frac{1}{3}$	0.0	$-\frac{1}{3}$	$168.1^{+20\%}_{-16\%}$	$191.1^{+7.1\%}_{-8.6\%}$	2.14	2.43	5.21
3	1.05	2.21	$-\frac{1}{3}$	0.5	0.5	$151.9^{+17\%}_{-14\%}$	$159.9^{+2.1\%}_{-5.2\%}$	1.84	1.92	4.36
4	0.61	2.79	$\frac{1}{3}$	-0.5	$\frac{1}{6}$	$63.14^{+20\%}_{-16\%}$	$69.57^{+8.9\%}_{-9.1\%}$	2.14	2.37	1.90
5	1.17	3.95	$-\frac{1}{3}$	$\frac{1}{6}$	-0.5	$154.8^{+14\%}_{-13\%}$	$166.7^{+0.0\%}_{-3.7\%}$	1.64	1.75	4.54
6	0.83	5.68	$\frac{1}{3}$	-0.5	$\frac{1}{3}$	$179.4^{+20\%}_{-16\%}$	$200.1^{+5.9\%}_{-9.3\%}$	2.16	2.41	5.45
7	0.94	-0.10	1	$\frac{1}{6}$	$-\frac{1}{6}$	$131.1^{+22\%}_{-17\%}$	$146.2^{+12\%}_{-11\%}$	2.26	2.54	3.98

Table 2. NLO and NNLO' results for the benchmark points derived in ref. [42]. The values for the cross sections are given at $\sqrt{s} = 14 \,\text{TeV}$. The given uncertainties are scale uncertainties based on 3-point scale variations, see text for details. K_{NLO} and $K_{\text{NNLO'}}$ denote the corresponding ratio to the LO cross section. The ratio to the SM prediction in the last column is computed using the NNLO' result.

with the corresponding value for $\alpha_s(\mu)$. We use NLO parton densities and strong coupling evolution for the LO and NLO predictions, and NNLO PDFs and strong coupling evolution for the NNLO' calculation. The masses of the Higgs boson and the top quark have been fixed to $m_h = 125\,\text{GeV}$, $m_t = 173\,\text{GeV}$ and their widths have been set to zero. The top-quark mass is renormalised in the on-shell scheme.

The scale uncertainties are estimated by varying the factorisation/renormalisation scales μ_F , μ_R , where the bands represent 3-point scale variations around the central scale $\mu_0 = m_{hh}/2$, with $\mu_R = \mu_F = \xi \, \mu_0$, where $\xi \in \{0.5, 1, 2\}$.

3.1 Total cross section

In ref. [42], shapes of the Higgs-boson pair invariant-mass distribution m_{hh} were analysed in the 5-dimensional coupling parameter space, using machine learning techniques to classify m_{hh} -shapes from NLO predictions. This procedure led to seven shape characteristic benchmark points, for which we also show NNLO' results. For convenience we repeat the benchmark points in table 2, together with the corresponding values for the NLO and NNLO' cross sections at $\sqrt{s} = 14 \,\text{TeV}$.

The NNLO' result is rescaled by a constant factor of 0.958 in order to match the NNLO_{FTapprox} total cross section of ref. [34] when the SM limit is taken.¹ We note that all other results in this paper (apart from the invariant-mass distributions in figure 2), including the parametrisation presented in the following section, are insensitive to this additional factor, which cancels out in the ratio $\sigma/\sigma_{\rm SM}$.

From the results in table 2 we can observe that the size of the QCD corrections, described by the NNLO' K-factor, have a sizeable dependence on the EFT parameters. In

 $^{^{1}}$ In this way we account for the effect of the top-quark mass in the double-real and real-virtual amplitudes in the SM case, as included in NNLO_{FTapprox}.

the particular case of the seven benchmark points under consideration, the K-factor can differ from the SM one by almost 40%. For all the EFT points in table 2 we can observe a sizeable reduction in the scale uncertainties once the NNLO' corrections are included.

3.2 Differential results and heat maps

In figure 2 we present the di-Higgs invariant-mass distribution for the SM and for the seven shape benchmarks listed in table 2, both at NLO and NNLO'.

In figure 2 we can observe a clear reduction of the scale uncertainties between NLO and NNLO'. Furthermore, some of the benchmark points show a rather non-uniform differential NNLO'/NLO K-factor, where in particular the region close to the Higgs-boson pair production threshold is enhanced compared to NLO, while in the SM case the enhancement is stronger in the tail of the distribution. Note that the c_{hhh} value for both benchmark 3 and 4 is close to the value $c_{hhh} \simeq 2.5$ where the cross section goes through a minimum as a function of c_{hhh} only, and shows a dip in the m_{hh} distribution if the other couplings are SM-like. However, for benchmark 4, this dip is not present because the values of the other couplings destroy the strong cancellations that lead to the dip.

The low value of c_t for benchmark 4 has the effect of reducing the contribution of the box-type diagrams to the cross section, such that the triangle-type contributions, dominating at low m_{hh} , play a larger role, even more so at NNLO' due to the dominance of the soft-virtual contributions in this kinematic region. Note also that the coefficients a_{24} and a_{25} in eq. (2.2), which are only present at NNLO, contain c_{ggh} to the powers 4 and 3, respectively, therefore the influence of this coupling has a different functional dependence at NNLO, which can lead to shape distortions.

In figure 3 (figure 4) we present the NNLO' total cross section and K-factor, both normalised to the corresponding SM value, in the c_{hhh} – c_{ggh} (c_{hhh} – c_{tt}) plane.² Here the K-factor is defined as the ratio between the NNLO' and LO predictions. The couplings are varied in the range $c_{hhh} \in [-5, 10]$, $c_{ggh} \in [-0.2, 0.4]$ and $c_{tt} \in [-1, 1.5]$, motivated by current limits [12, 13, 59–62] in a conservative way. In both cases we set $c_t = 1$ and the remaining couplings to zero, except in the c_{hhh} – c_{ggh} case where we additionally set $c_{gghh} = c_{ggh}/2$ in order to mimic the SMEFT situation, where the latter couplings are not independent of each other.

Comparing figures 3 and 4 (left), we observe that the cross section is more sensitive to variations of both c_{hhh} and c_{tt} than variations of c_{ggh} (within the range suggested by current constraints). Related to this, we observe strong correlations of the cross-section values under simultaneous variations of these two parameters. It is also clear that the normalised K-factors, shown in figures 3 and 4 (right), only turn out to be rather flat, i.e. very similar to the SM ones, under variations of the parameter c_{ggh} , which generates point-like (m_t -independent) effective interactions. In contrast, much stronger K-factor changes (up to 40%) are observed for modifications of c_{hhh} and c_{tt} , due to the effect of the full top-quark mass dependence in the NLO corrections. We point out that the K-factors shown here mostly have values below two because they are normalised to the SM K-factor.

²We note that these plots have been produced based on the fit of the a_i coefficients in eq. (2.2) that is described in the following section.

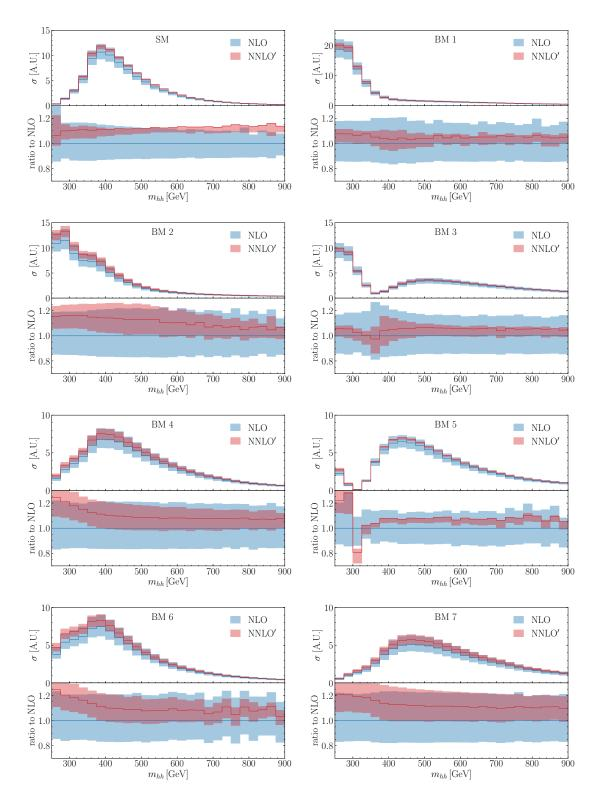


Figure 2. Invariant-mass distribution of the di-Higgs system for the SM and the seven benchmark points in table 2, at NLO (blue) and NNLO' (red).

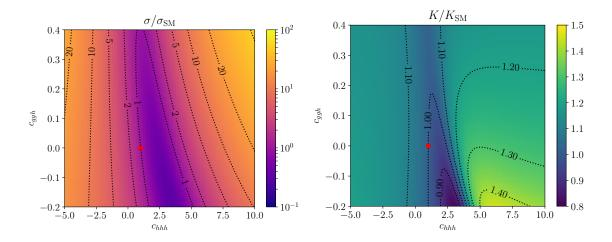


Figure 3. Ratio of (left) the total cross section to the SM cross section at NNLO' and (right) the NNLO'/LO K-factor to the SM K-factor, in the $c_{hhh} - c_{ggh}$ plane. The red dot indicates the SM value for these couplings.

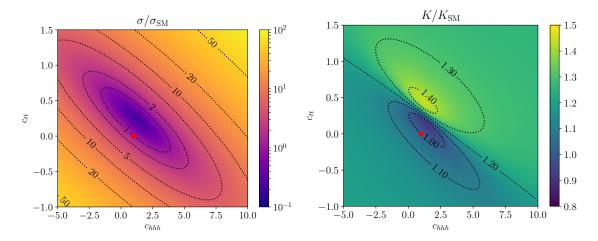


Figure 4. Same as figure 3 for the $c_{hhh} - c_{tt}$ plane.

In figure 5 (left) we present the cross section as a function of each of the couplings present in the Lagrangian of eq. (2.1). We vary each of the couplings independently while keeping the others at their SM value. The regions where the lines in figure 5 (left) are solid correspond to the following range in the EFT parameter space:

$$c_{hhh} \in [-5, 10], |c_t| \in [0.5, 1.5], c_{tt} \in [-1, 1.5], c_{qqh} \in [-0.2, 0.4], c_{qqhh} \in [-1, 1].$$
 (3.1)

The chosen range for each coefficient is motivated by current experimental constraints [12, 13, 59–62]. However, since these limits are not based on a simultaneous fit of all the couplings under consideration here, we have conservatively increased the allowed range of variation.³ We note that in the case of c_{gghh} the interval in eq. (3.1) is chosen arbitrarily, since there are no experimental constraints on its value.

³The range for c_{ggh} in table 2 is larger because at the time when the benchmark points were constructed the tighter constraints were not yet available.

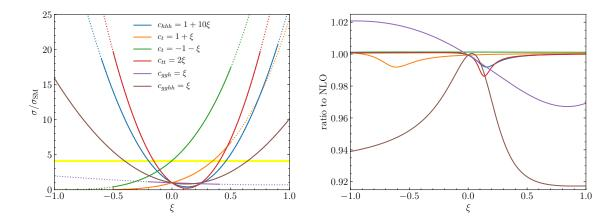


Figure 5. Total cross section, normalised to its SM value, as a function of each of the anomalous couplings. The horizontal line corresponds to the best current experimental limit [13]. The panel on the right shows the ratio to the NLO curves, that is $(\sigma/\sigma_{\rm SM})_{\rm NNLO'}/(\sigma/\sigma_{\rm SM})_{\rm NLO}$.

We can compare the curves in figure 5 (left) with the best experimental limit on the total di-Higgs production cross section of 4.1 times its SM value at 95% confidence level [13], indicated by the yellow horizontal line. From this comparison we conclude that, with the only exception of c_{ggh} , all of the anomalous couplings can, within the limits given in eq. (3.1), generate variations in the di-Higgs cross section which are larger than the current experimental limit. While eq. (3.1) describes the allowed region in the EFT parameter space only in a qualitative way, the results in figure 5 (left) clearly indicate that, with the present level of precision achieved by the LHC, a simultaneous variation of all couplings is needed for a meaningful EFT analysis.

The right panel of figure 5 shows the ratio of the NNLO' and NLO results for the same coupling modifications that are present in the left panel of the figure. As we are comparing perturbative predictions for the ratio $\sigma/\sigma_{\rm SM}$, we can expect a reduced impact from higher-order corrections, since their effect will partially cancel between numerator and denominator (in particular, the quantity presented in the right panel of figure 5 is, by definition, equal to 1 in the SM limit). In fact, we can observe that for some of the curves displayed in figure 5 the difference between NNLO' and NLO is below 1%. Other coupling variations (c_{ggh} and c_{gghh}) feature a larger deviation from the NLO prediction, the difference going up to 8% in the case of c_{gghh} for the considered range. We note that larger deviations between the NNLO' and NLO predictions for $\sigma/\sigma_{\rm SM}$ can be obtained when all couplings are allowed to vary simultaneously.

3.3 Fitting procedure and results for the coupling coefficients

In order to obtain a parametrisation of the NNLO' total cross section as a function of the anomalous couplings, we perform a non-linear fit of the a_i coefficients in eq. (2.2). The fit is carried out with the software MATHEMATICA, and is based on the values of the NNLO' cross section computed for 43 different points in the EFT parameter space. The list of the points is shown in appendix A. We repeat the fit for the three scale choices of μ_R and μ_F described in the previous section. The result of the fits is shown in table 3.

	$\mu_R = \mu_F = \mu_0$	$\mu_R = \mu_F = \mu_0/2$	$\mu_R = \mu_F = 2\mu_0$
a_1	2.2359	2.2899	2.1062
a_2	12.465	13.191	11.469
a_3	0.34254	0.36853	0.31341
a_4	0.32832	0.27278	0.3225
a_5	12.035	12.139	11.435
a_6	-9.6736	-9.967	-9.0278
a_7	-1.5785	-1.6626	-1.4625
a_8	3.4554	3.621	3.2097
a_9	2.8013	2.5608	2.6905
a_{10}	16.173	16.712	15.144
a_{11}	-1.1806	-1.2201	-1.0647
a_{12}	-5.6581	-5.6718	-5.3808
a_{13}	0.63134	0.65511	0.59109
a_{14}	2.7664	2.9025	2.581
a_{15}	2.93	2.9659	2.7499
a_{16}	-0.10785	-0.14072	-0.12683
a_{17}	0.223	0.52954	0.098154
a_{18}	0.065656	0.032461	0.082079
a_{19}	0.18294	0.22852	0.1622
a_{20}	-0.048533	-0.056875	-0.02693
a_{21}	0.12436	0.33443	0.036752
a_{22}	0.027999	0.03496	0.022263
a_{23}	0.21161	0.21764	0.15791
a_{24}	0.00047051	0.00073051	0.00031311
a_{25}	0.00077149	0.00087966	-0.00040697

Table 3. Fit results for the coefficients of the 25 coupling combinations in eq. (2.2) at three different scale choices, with $\mu_0 = m_{hh}/2$, at a centre-of-mass energy of $\sqrt{s} = 14 \,\text{TeV}$.

We perform an inverse-variance weighted fit, using the uncertainty of the NNLO' cross sections. This uncertainty is dominated by the statistical uncertainty associated with the determination of the top-mass-dependent two-loop virtual corrections, which are calculated numerically from a finite number of 6715 phase-space points, while the numerical uncertainties from the Monte Carlo integration are considerably smaller. Because the phase-space points were originally generated to populate the m_{hh} distribution for SM values of the couplings, the phase-space cover is suboptimal in regions where the differential cross section is much larger than in the SM case. In order to estimate this uncertainty, we propagate the statistical uncertainty stemming from the virtual contribution to the total differential cross section in m_{hh} , for all of the 43 EFT points used in the fit, see tables 4 and 5. Further details about the choice of the EFT points are given in appendix A.

This uncertainty of the NLO contribution is $\leq 2\%$ in all bins, except in the first m_{hh} bin. There it can reach $\sim 20\%$ for a few points, and is otherwise around 4-12% for most

points. Thus the uncertainty on the total cross section is typically at the percent level for the majority of the points used in the fit. If larger uncertainties are found for some points in the EFT parameter space they feature either:

- large numerical cancellations between different contributions at NLO,
- an enhancement of the low- m_{hh} region (and to a lesser extent of the tail for benchmark points with non-zero values of c_{ggh} and c_{gghh}). These regions, being suppressed in the SM case, are less densely populated by the numerical grid used to compute the NLO virtual corrections,
- or a proportionally large contribution from the virtual corrections to the total cross section.

In order to check the robustness of our fit and to estimate the uncertainties associated to it, we produce 1000 replicas of the 43 cross section values entering the fit, by randomly generating Gaussian variations around their central value, and using the corresponding uncertainty as the standard deviation. Based on these replicas, we in turn obtain 1000 replicas of the fitted cross section. Finally, we perform a scan in the EFT parameter space, randomly generating 10000 points in the range indicated in eq. (3.1).

We study the variation in the cross section by computing its standard deviation over the 1000 fit replicas, for each of the 10000 points in the EFT parameter scan. We note that this standard deviation can be regarded as an estimate of the final uncertainty in the cross section, encompassing both the uncertainties in the 43 original values of the cross section as well as the uncertainties coming from the fitting procedure. We have found these standard deviations to be at the percent level. Specifically, for 68% (95%) of the points in the EFT scan this deviation is below 2.0% (5.8%).

Based on this analysis, we conclude that the uncertainties in the cross sections that are obtained by using eq. (2.2) together with the results in table 3 are at the $\mathcal{O}(5\%)$ level. We note that this uncertainty is of the same order of magnitude as the one in the cross section values used to perform the fit. In other words, the fitting procedure does not produce a substantial increase in the uncertainty.

A more detailed estimation of the numerical uncertainties is beyond the scope of this paper. We note, however, that our $\mathcal{O}(5\%)$ estimation is mostly below the scale uncertainties at NNLO', as can be seen from table 2, and also below uncertainties related to the renormalisation scheme dependence of the top-quark mass, which are estimated to be between +4% and -18% at total cross section level in the SM case [40].

4 Conclusions

We have presented a combination of NLO predictions with full top-quark mass dependence with approximate NNLO corrections for Higgs-boson pair production in gluon fusion. Anomalous couplings are included in the framework of an Effective Field Theory where the dominant operators contributing to this process are parametrised by five anomalous couplings, c_{hhh} , c_t , c_{tt} , c_{ggh} and c_{gghh} . Our combination, which we call NNLO', is based on an additive approach of the full NLO corrections and the NNLO corrections in the heavy top limit improved by inserting LO form factors with full top-quark mass dependence.

We have given NNLO' results including scale uncertainties at $\sqrt{s} = 14 \text{ TeV}$ at seven benchmark points, for the total cross section as well as for the m_{hh} distribution. We observe a strong reduction of the scale uncertainties compared to the NLO case, by a factor of 2–3, depending on the benchmark point. The differential results also show shape distortions at NNLO' for some of the benchmark points, in particular close to the Higgs-boson pair production threshold.

Parametrising the cross section in terms of all possible coupling combinations leads to 25 coupling coefficients a_i , of which two combinations occur at NNLO which are not present at NLO (while 10 new combinations occur comparing LO and NNLO). Based on the above parametrisation of the cross section in terms of coupling combinations, we have produced heat maps for slices of the coupling-parameter space, for both the cross section and the K-factor (normalised to their SM values), where we varied the anomalous couplings in a range motivated by current constraints. The feature that the cross section is much more sensitive to variations of c_{hhh} and c_{tt} than of c_{ggh} , found already at NLO, also can be seen at NNLO'. Furthermore, we presented individual variations of couplings and compared them to the current best limit on the total cross section, which leads to the conclusion that simultaneous variations of all couplings are needed for a meaningful EFT analysis. We also provided the values for the a_i coefficients at three different scale choices, thereby allowing fast and flexible studies of anomalous coupling variations at NNLO' level.

Acknowledgments

We would like to thank Stephen Jones, Matthias Kerner and Johannes Schlenk for collaboration on the NLO ggHH results and code. This research was supported in part by the COST Action CA16201 ('Particleface') of the European Union and by the Deutsche Forschungsgemeinschaft (DFG, German Research Foundation) under grant 396021762 - TRR 257. LS is supported by the Royal Society under grant number RP\R1\180112 and by Somerville College. DdeF and IF are partially supported by CONICET and ANPCyT. We also acknowledge resources provided by the Max Planck Computing and Data Facility (MPCDF).

A EFT parameter points used for the fit

We summarise in tables 4 and 5 the EFT points that enter the fit described in section 3.3. These points are associated with the following different publications:

- Points 1–23 (table 4): used in ref. [28] as an interpolation basis for the virtual grids at NLO, which were interfaced to the POWHEG-BOX,
- Points 24–30 (table 4): the seven m_{hh} -characteristic benchmark points identified in ref. [42] at NLO and appearing in table 2,
- Points 31–36 (table 5): pure c_{hhh} variations computed at NLO in ref. [27],
- Points 37–43 (table 5): additional points which were computed to help decrease the statistical uncertainty on the fit of the cross section, in particular the one associated with the (small) NNLO a_i coefficients.

#	c_t	c_{hhh}	c_{tt}	c_{ggh}	c_{gghh}
1	$\frac{11}{23}$	$\frac{1}{2}$	1	$\frac{11}{16}$	$\frac{8}{9}$
2	$-\frac{5}{2}$	-1	$\frac{2}{7}$	$\frac{7}{15}$	$\frac{2}{11}$
3	$-\frac{1}{19}$	$\frac{1}{22}$	$-\frac{11}{16}$	$\frac{5}{17}$	$\frac{9}{13}$
4	$\frac{1}{9}$	$\frac{1}{8}$	$-\frac{1}{3}$	$\frac{5}{23}$	$-\frac{4}{5}$
5	$\frac{4}{9}$	$-\frac{8}{7}$	$\frac{1}{11}$	$\frac{8}{11}$	$\frac{9}{14}$
6	$\frac{5}{11}$	<u>5</u>	$-\frac{3}{7}$	$\frac{2}{21}$	$\frac{10}{19}$
7	$\frac{1}{7}$	1	$-\frac{1}{3}$	$\frac{12}{23}$	$-\frac{3}{2}$
8	$-\frac{1}{14}$	$-\frac{1}{19}$	$\frac{5}{24}$	$\frac{9}{13}$	$\frac{9}{10}$
9	$\frac{8}{17}$	$-\frac{3}{8}$	$-\frac{3}{8}$	$-\frac{2}{3}$	$\frac{5}{12}$
10	$-\frac{5}{6}$	$-\frac{11}{17}$	$\frac{1}{2}$	$-\frac{4}{3}$	$\frac{1}{2}$
11	$\frac{1}{6}$	$-\frac{2}{3}$	$\frac{11}{10}$	$\frac{1}{2}$	1
12	3 5	$\frac{1}{5}$	$\frac{2}{23}$	$-\frac{8}{23}$	$-\frac{4}{3}$
13	$\frac{4}{9}$	$-\frac{8}{19}$	$-\frac{2}{9}$	$\frac{8}{21}$	$-\frac{4}{7}$
14	$\frac{11}{5}$	$-\frac{2}{17}$	$-\frac{1}{13}$	$-\frac{3}{16}$	$\frac{5}{9}$
15	$-\frac{6}{7}$	$\frac{1}{5}$	-1	$\frac{5}{16}$	$-\frac{7}{6}$
16	$\frac{1}{9}$	$\frac{3}{10}$	$\frac{9}{7}$	$\frac{9}{7}$	$-\frac{6}{13}$
17	$-\frac{4}{5}$	$-\frac{10}{23}$	$\frac{1}{9}$	$-\frac{12}{19}$	$\frac{1}{23}$
18	$-\frac{1}{3}$	$-\frac{8}{7}$	$-\frac{1}{2}$	$-\frac{1}{2}$	$\frac{7}{17}$
19	$-\frac{2}{3}$	$\frac{9}{4}$	$\frac{3}{11}$	$\frac{5}{14}$	-1
20	$\frac{5}{18}$	$\frac{11}{18}$	$\frac{1}{9}$	$-\frac{4}{5}$	$\frac{5}{22}$
21	3	$\frac{5}{23}$	$-\frac{10}{19}$	$\frac{1}{21}$	$-\frac{8}{21}$
22	$\frac{2}{5}$	$\frac{5}{11}$	$-\frac{3}{2}$	$\frac{6}{11}$	$\frac{9}{14}$
23	$\frac{10}{9}$	$\frac{1}{4}$	$-\frac{5}{12}$	$-\frac{4}{9}$	$\frac{1}{20}$
24	$\frac{47}{50}$	$\frac{197}{50}$	$-\frac{1}{3}$	$\frac{1}{2}$	$\frac{1}{3}$
25	$\frac{61}{100}$	$\frac{171}{25}$	$\frac{1}{3}$	0	$-\frac{1}{3}$
26	$\frac{21}{20}$	$\frac{221}{100}$	$-\frac{1}{3}$	$\frac{1}{2}$	$\frac{1}{2}$
27	$\frac{61}{100}$	$\frac{279}{100}$	$\frac{1}{3}$	$-\frac{1}{2}$	$\frac{1}{6}$
28	$\frac{117}{100}$	$\frac{79}{20}$	$-\frac{1}{3}$	$\frac{1}{6}$	$-\frac{1}{2}$
29	$\frac{83}{100}$	$\frac{142}{25}$	$\frac{1}{3}$	$-\frac{1}{2}$	$\frac{1}{3}$
30	$\frac{47}{50}$	$-\frac{1}{10}$	1	$\frac{1}{6}$	$-\frac{1}{6}$

Table 4. Points 1–30 in the EFT parameter space used for the fit.

#	c_t	c_{hhh}	c_{tt}	c_{ggh}	c_{gghh}
31	1	-1	0	0	0
32	1	0	0	0	0
33	1	2	0	0	0
34	1	$\frac{12}{5}$	0	0	0
35	1	3	0	0	0
36	1	5	0	0	0
37	0	1	0	5	0
38	1	0	0	5	0
39	0	0	0	1	0
40	1	0	0	8	0
41	$-\frac{1}{2}$	1	0	1	0
42	1	1	0	1	0
43	0	6	0	$\frac{1}{10}$	0

Table 5. Points 31–43 in the EFT parameter space used for the fit.

Open Access. This article is distributed under the terms of the Creative Commons Attribution License (CC-BY 4.0), which permits any use, distribution and reproduction in any medium, provided the original author(s) and source are credited.

References

- [1] ATLAS and CMS collaborations, Measurements of the Higgs boson production and decay rates and constraints on its couplings from a combined ATLAS and CMS analysis of the LHC pp collision data at $\sqrt{s} = 7$ and 8 TeV, JHEP 08 (2016) 045 [arXiv:1606.02266] [INSPIRE].
- [2] CMS collaboration, Observation of ttH production, Phys. Rev. Lett. 120 (2018) 231801 [arXiv:1804.02610] [INSPIRE].
- [3] ATLAS collaboration, Observation of Higgs boson production in association with a top quark pair at the LHC with the ATLAS detector, Phys. Lett. B 784 (2018) 173

 [arXiv:1806.00425] [INSPIRE].
- [4] ATLAS collaboration, Observation of $H \to b\bar{b}$ decays and VH production with the ATLAS detector, Phys. Lett. B **786** (2018) 59 [arXiv:1808.08238] [INSPIRE].
- [5] CMS collaboration, Observation of Higgs boson decay to bottom quarks, Phys. Rev. Lett. 121
 (2018) 121801 [arXiv:1808.08242] [INSPIRE].
- [6] CMS collaboration, Observation of the Higgs boson decay to a pair of τ leptons with the CMS detector, Phys. Lett. B 779 (2018) 283 [arXiv:1708.00373] [INSPIRE].
- [7] ATLAS collaboration, Cross-section measurements of the Higgs boson decaying into a pair of τ -leptons in proton-proton collisions at $\sqrt{s} = 13$ TeV with the ATLAS detector, Phys. Rev. D 99 (2019) 072001 [arXiv:1811.08856] [INSPIRE].
- [8] CMS collaboration, Evidence for Higgs boson decay to a pair of muons, JHEP **01** (2021) 148 [arXiv:2009.04363] [INSPIRE].

- [9] ATLAS collaboration, A search for the dimuon decay of the Standard Model Higgs boson with the ATLAS detector, Phys. Lett. B 812 (2021) 135980 [arXiv:2007.07830] [INSPIRE].
- [10] CMS collaboration, Combination of searches for Higgs boson pair production in proton-proton collisions at $\sqrt{s} = 13$ TeV, Phys. Rev. Lett. **122** (2019) 121803 [arXiv:1811.09689] [INSPIRE].
- [11] ATLAS collaboration, Combination of searches for Higgs boson pairs in pp collisions at $\sqrt{s} = 13 \text{ TeV}$ with the ATLAS detector, Phys. Lett. B 800 (2020) 135103 [arXiv:1906.02025] [INSPIRE].
- [12] CMS collaboration, Search for nonresonant Higgs boson pair production in final states with two bottom quarks and two photons in proton-proton collisions at $\sqrt{s} = 13$ TeV, JHEP 03 (2021) 257 [arXiv:2011.12373] [INSPIRE].
- [13] ATLAS collaboration, Search for Higgs boson pair production in the two bottom quarks plus two photons final state in pp collisions at $\sqrt{s} = 13$ TeV with the ATLAS detector, tech. rep., CERN, Geneva (2021) ATLAS-CONF-2021-016.
- [14] M. Cepeda et al., Report from Working Group 2: Higgs Physics at the HL-LHC and HE-LHC, CERN Yellow Rep. Monogr. 7 (2019) 221 [arXiv:1902.00134] [INSPIRE].
- [15] J. Alison et al., Higgs boson potential at colliders: Status and perspectives, Rev. Phys. 5 (2020) 100045 [arXiv:1910.00012] [INSPIRE].
- [16] O.J.P. Eboli, G.C. Marques, S.F. Novaes and A.A. Natale, Twin Higgs Boson Production, Phys. Lett. B 197 (1987) 269 [INSPIRE].
- [17] E.W.N. Glover and J.J. van der Bij, *Higgs Boson Pair Production via Gluon Fusion*, *Nucl. Phys. B* **309** (1988) 282 [INSPIRE].
- [18] T. Plehn, M. Spira and P.M. Zerwas, Pair production of neutral Higgs particles in gluon-gluon collisions, Nucl. Phys. B 479 (1996) 46 [Erratum ibid. 531 (1998) 655] [hep-ph/9603205] [INSPIRE].
- [19] S. Dawson, S. Dittmaier and M. Spira, Neutral Higgs boson pair production at hadron colliders: QCD corrections, Phys. Rev. D 58 (1998) 115012 [hep-ph/9805244] [INSPIRE].
- [20] F. Maltoni, E. Vryonidou and M. Zaro, Top-quark mass effects in double and triple Higgs production in gluon-gluon fusion at NLO, JHEP 11 (2014) 079 [arXiv:1408.6542] [INSPIRE].
- [21] S. Borowka et al., Higgs Boson Pair Production in Gluon Fusion at Next-to-Leading Order with Full Top-Quark Mass Dependence, Phys. Rev. Lett. 117 (2016) 012001 [Erratum ibid. 117 (2016) 079901] [arXiv:1604.06447] [INSPIRE].
- [22] S. Borowka et al., Full top quark mass dependence in Higgs boson pair production at NLO, JHEP 10 (2016) 107 [arXiv:1608.04798] [INSPIRE].
- [23] J. Baglio, F. Campanario, S. Glaus, M. Mühlleitner, M. Spira and J. Streicher, Gluon fusion into Higgs pairs at NLO QCD and the top mass scheme, Eur. Phys. J. C 79 (2019) 459 [arXiv:1811.05692] [INSPIRE].
- [24] J. Baglio et al., Higgs-Pair Production via Gluon Fusion at Hadron Colliders: NLO QCD Corrections, JHEP 04 (2020) 181 [arXiv:2003.03227] [INSPIRE].
- [25] G. Heinrich, S.P. Jones, M. Kerner, G. Luisoni and E. Vryonidou, NLO predictions for Higgs boson pair production with full top quark mass dependence matched to parton showers, JHEP 08 (2017) 088 [arXiv:1703.09252] [INSPIRE].
- [26] S. Jones and S. Kuttimalai, Parton Shower and NLO-Matching uncertainties in Higgs Boson Pair Production, JHEP 02 (2018) 176 [arXiv:1711.03319] [INSPIRE].

- [27] G. Heinrich, S.P. Jones, M. Kerner, G. Luisoni and L. Scyboz, *Probing the trilinear Higgs boson coupling in di-Higgs production at NLO QCD including parton shower effects*, *JHEP* **06** (2019) 066 [arXiv:1903.08137] [INSPIRE].
- [28] G. Heinrich, S.P. Jones, M. Kerner and L. Scyboz, A non-linear EFT description of $gg \to HH$ at NLO interfaced to POWHEG, JHEP 10 (2020) 021 [arXiv:2006.16877] [INSPIRE].
- [29] D. de Florian and J. Mazzitelli, Two-loop virtual corrections to Higgs pair production, Phys. Lett. B 724 (2013) 306 [arXiv:1305.5206] [INSPIRE].
- [30] D. de Florian and J. Mazzitelli, *Higgs Boson Pair Production at Next-to-Next-to-Leading Order in QCD*, *Phys. Rev. Lett.* **111** (2013) 201801 [arXiv:1309.6594] [INSPIRE].
- [31] J. Grigo, K. Melnikov and M. Steinhauser, Virtual corrections to Higgs boson pair production in the large top quark mass limit, Nucl. Phys. B 888 (2014) 17 [arXiv:1408.2422] [INSPIRE].
- [32] J. Grigo, J. Hoff and M. Steinhauser, *Higgs boson pair production: top quark mass effects at NLO and NNLO*, *Nucl. Phys. B* **900** (2015) 412 [arXiv:1508.00909] [INSPIRE].
- [33] D. de Florian et al., Differential Higgs Boson Pair Production at Next-to-Next-to-Leading Order in QCD, JHEP 09 (2016) 151 [arXiv:1606.09519] [INSPIRE].
- [34] M. Grazzini et al., Higgs boson pair production at NNLO with top quark mass effects, JHEP 05 (2018) 059 [arXiv:1803.02463] [INSPIRE].
- [35] D. De Florian and J. Mazzitelli, Soft gluon resummation for Higgs boson pair production including finite M_t effects, JHEP 08 (2018) 156 [arXiv:1807.03704] [INSPIRE].
- [36] L.-B. Chen, H.T. Li, H.-S. Shao and J. Wang, Higgs boson pair production via gluon fusion at N³LO in QCD, Phys. Lett. B 803 (2020) 135292 [arXiv:1909.06808] [INSPIRE].
- [37] L.-B. Chen, H.T. Li, H.-S. Shao and J. Wang, The gluon-fusion production of Higgs boson pair: N³LO QCD corrections and top-quark mass effects, JHEP **03** (2020) 072 [arXiv:1912.13001] [INSPIRE].
- [38] D. de Florian, I. Fabre and J. Mazzitelli, *Higgs boson pair production at NNLO in QCD including dimension 6 operators*, *JHEP* **10** (2017) 215 [arXiv:1704.05700] [INSPIRE].
- [39] R. Gröber, M. Mühlleitner, M. Spira and J. Streicher, NLO QCD Corrections to Higgs Pair Production including Dimension-6 Operators, JHEP 09 (2015) 092 [arXiv:1504.06577] [INSPIRE].
- [40] J. Baglio, F. Campanario, S. Glaus, M. Mühlleitner, J. Ronca and M. Spira, $gg \to HH$:

 Combined uncertainties, Phys. Rev. D 103 (2021) 056002 [arXiv:2008.11626] [INSPIRE].
- [41] G. Buchalla, M. Capozi, A. Celis, G. Heinrich and L. Scyboz, Higgs boson pair production in non-linear Effective Field Theory with full m_t-dependence at NLO QCD, JHEP 09 (2018) 057 [arXiv:1806.05162] [INSPIRE].
- [42] M. Capozi and G. Heinrich, Exploring anomalous couplings in Higgs boson pair production through shape analysis, JHEP 03 (2020) 091 [arXiv:1908.08923] [INSPIRE].
- [43] R. Alonso, M.B. Gavela, L. Merlo, S. Rigolin and J. Yepes, *The Effective Chiral Lagrangian* for a Light Dynamical "Higgs Particle", Phys. Lett. B **722** (2013) 330 [Erratum ibid. **726** (2013) 926] [arXiv:1212.3305] [INSPIRE].
- [44] G. Buchalla, O. Catà and C. Krause, Complete Electroweak Chiral Lagrangian with a Light Higgs at NLO, Nucl. Phys. B 880 (2014) 552 [Erratum ibid. 913 (2016) 475] [arXiv:1307.5017] [INSPIRE].

- [45] G. Buchalla, O. Catá and C. Krause, On the Power Counting in Effective Field Theories, Phys. Lett. B 731 (2014) 80 [arXiv:1312.5624] [INSPIRE].
- [46] A. Carvalho, M. Dall'Osso, T. Dorigo, F. Goertz, C.A. Gottardo and M. Tosi, Higgs Pair Production: Choosing Benchmarks With Cluster Analysis, JHEP 04 (2016) 126 [arXiv:1507.02245] [INSPIRE].
- [47] The POWHEG BOX, http://powhegbox.mib.infn.it.
- [48] G. Cullen et al., Automated One-Loop Calculations with GoSam, Eur. Phys. J. C 72 (2012) 1889 [arXiv:1111.2034] [INSPIRE].
- [49] G. Cullen et al., GoSAM-2.0: a tool for automated one-loop calculations within the Standard Model and beyond, Eur. Phys. J. C 74 (2014) 3001 [arXiv:1404.7096] [INSPIRE].
- [50] S. Frixione, P. Nason and C. Oleari, Matching NLO QCD computations with Parton Shower simulations: the POWHEG method, JHEP 11 (2007) 070 [arXiv:0709.2092] [INSPIRE].
- [51] S. Alioli, P. Nason, C. Oleari and E. Re, A general framework for implementing NLO calculations in shower Monte Carlo programs: the POWHEG BOX, JHEP **06** (2010) 043 [arXiv:1002.2581] [INSPIRE].
- [52] G. Luisoni, P. Nason, C. Oleari and F. Tramontano, $HW^{\pm}/HZ + 0$ and 1 jet at NLO with the POWHEG BOX interfaced to GoSam and their merging within MiNLO, JHEP 10 (2013) 083 [arXiv:1306.2542] [INSPIRE].
- [53] A. Azatov, R. Contino, G. Panico and M. Son, Effective field theory analysis of double Higgs boson production via gluon fusion, Phys. Rev. D 92 (2015) 035001 [arXiv:1502.00539] [INSPIRE].
- [54] J. Butterworth et al., PDF4LHC recommendations for LHC Run II, J. Phys. G 43 (2016) 023001 [arXiv:1510.03865] [INSPIRE].
- [55] S. Dulat et al., New parton distribution functions from a global analysis of quantum chromodynamics, Phys. Rev. D 93 (2016) 033006 [arXiv:1506.07443] [INSPIRE].
- [56] L.A. Harland-Lang, A.D. Martin, P. Motylinski and R.S. Thorne, Parton distributions in the LHC era: MMHT 2014 PDFs, Eur. Phys. J. C 75 (2015) 204 [arXiv:1412.3989] [INSPIRE].
- [57] NNPDF collaboration, Parton distributions for the LHC Run II, JHEP **04** (2015) 040 [arXiv:1410.8849] [INSPIRE].
- [58] A. Buckley et al., LHAPDF6: parton density access in the LHC precision era, Eur. Phys. J. C 75 (2015) 132 [arXiv:1412.7420] [INSPIRE].
- [59] ATLAS collaboration, Higgs boson production cross-section measurements and their EFT interpretation in the 4ℓ decay channel at √s = 13 TeV with the ATLAS detector, Eur. Phys. J. C 80 (2020) 957 [Erratum ibid. 81 (2021) 29] [Erratum ibid. 81 (2021) 398]
 [arXiv:2004.03447] [INSPIRE].
- [60] CMS collaboration, Measurement of the Higgs boson production rate in association with top quarks in final states with electrons, muons, and hadronically decaying tau leptons at $\sqrt{s} = 13$ TeV, Eur. Phys. J. C 81 (2021) 378 [arXiv:2011.03652] [INSPIRE].
- [61] CMS collaboration, Measurements of Higgs boson production cross sections and couplings in the diphoton decay channel at $\sqrt{s} = 13$ TeV, JHEP **07** (2021) 027 [arXiv:2103.06956] [INSPIRE].
- [62] CMS collaboration, Constraints on anomalous Higgs boson couplings to vector bosons and fermions in its production and decay using the four-lepton final state, arXiv:2104.12152 [INSPIRE].