### EUROPEAN ORGANISATION FOR NUCLEAR RESEARCH (CERN)





CERN-PH-EP-2014-014

Submitted to: JHEP

## Search for direct top-squark pair production in final states with two leptons in pp collisions at $\sqrt{s}=8$ TeV with the ATLAS detector

The ATLAS Collaboration

#### **Abstract**

A search is presented for direct top-squark pair production in final states with two leptons (electrons or muons) of opposite charge using 20.3 fb $^{-1}$  of pp collision data at  $\sqrt{s}=8$  TeV, collected by the ATLAS experiment at the Large Hadron Collider in 2012. No excess over the Standard Model expectation is found. The results are interpreted under the separate assumptions (i) that the top squark decays to a b-quark in addition to an on-shell chargino whose decay occurs via a real or virtual W boson, or (ii) that the top squark decays to a t-quark and the lightest neutralino. A top squark with a mass between 150 GeV and 445 GeV decaying to a t-quark and an on-shell chargino is excluded at 95% confidence level for a top squark mass equal to the chargino mass plus 10 GeV, in the case of a 1 GeV lightest neutralino. Top squarks with masses between 215 (90) GeV and 530 (170) GeV decaying to an on-shell (off-shell) t-quark and a neutralino are excluded at 95% confidence level for a 1 GeV neutralino.

# Search for direct top-squark pair production in final states with two leptons in pp collisions at $\sqrt{s}=8$ TeV with the ATLAS detector

#### The ATLAS Collaboration

ABSTRACT: A search is presented for direct top-squark pair production in final states with two leptons (electrons or muons) of opposite charge using 20.3 fb<sup>-1</sup> of pp collision data at  $\sqrt{s}=8$  TeV, collected by the ATLAS experiment at the Large Hadron Collider in 2012. No excess over the Standard Model expectation is found. The results are interpreted under the separate assumptions (i) that the top squark decays to a b-quark in addition to an on-shell chargino whose decay occurs via a real or virtual W boson, or (ii) that the top squark decays to a t-quark and the lightest neutralino. A top squark with a mass between 150 GeV and 445 GeV decaying to a b-quark and an on-shell chargino is excluded at 95% confidence level for a top squark mass equal to the chargino mass plus 10 GeV, in the case of a 1 GeV lightest neutralino. Top squarks with masses between 215 (90) GeV and 530 (170) GeV decaying to an on-shell (off-shell) t-quark and a neutralino are excluded at 95% confidence level for a 1 GeV neutralino.

Co	ontents	
1	Introduction	1
2	The ATLAS detector	3
3	Monte Carlo simulations and data samples	4
4	Physics object selection	5
5	Event selection	7
	5.1 Preselection and event variables	7
	5.2 Leptonic $m_{\rm T2}$ selection	8
	5.3 Hadronic $m_{\rm T2}$ selection	9
	5.4 Multivariate analysis	10
6	Standard Model background determination	14
	6.1 Background fit	14
	6.2 Fake and non-prompt lepton background estimation	15
	6.3 Leptonic $m_{\rm T2}$ analysis	16
	6.4 Hadronic $m_{\rm T2}$ analysis	22
	6.5 Multivariate analysis	23
7	Systematic uncertainties	30
8	Results and interpretation	32
9	Conclusions	46
10	Acknowledgements	53
$\mathbf{A}$	Generator-level object and event selection	60

#### 1 Introduction

Supersymmetry (SUSY) [1–9] is an extension to the Standard Model (SM) which introduces supersymmetric partners of the known fermions and bosons. For each known boson or fermion, SUSY introduces a particle with identical quantum numbers except for a difference of half a unit of spin (S). The introduction of gauge-invariant and renormalisable interactions into SUSY models can violate the conservation of baryon number (B) and lepton number (L),

resulting in a proton lifetime shorter than current experimental limits [10]. This is usually solved by assuming that the multiplicative quantum number R-parity (R), defined as  $R = (-1)^{3(B-L)+2S}$ , is conserved. In the framework of a generic R-parity-conserving minimal supersymmetric extension of the SM (MSSM) [11–15], SUSY particles are produced in pairs where the lightest supersymmetric particle (LSP) is stable, and is a candidate for dark matter. In a large variety of models, the LSP is the lightest neutralino  $(\tilde{\chi}_1^0)$ . The scalar partners of right-handed and left-handed quarks (squarks),  $\tilde{q}_R$  and  $\tilde{q}_L$ , mix to form two mass eigenstates,  $\tilde{q}_1$  and  $\tilde{q}_2$ , with  $\tilde{q}_1$  defined to be the lighter one. In the case of the supersymmetric partner of the top quark (top squark,  $\tilde{t}$ ), large mixing effects can lead to one top-squark mass eigenstate,  $\tilde{t}_1$ , that is significantly lighter than the other squarks. Consideration of naturalness and its impact on the SUSY particle spectrum, suggests that top squarks cannot be too heavy, to keep the Higgs boson mass close to the electroweak scale [16, 17]. Thus  $\tilde{t}_1$  could be pair-produced with relatively large cross-sections at the Large Hadron Collider (LHC).

The top squark can decay into a variety of final states, depending, amongst other factors, on the hierarchy of the mass eigenstates formed from the linear superposition of the SUSY partners of the Higgs boson and electroweak gauge bosons. In this paper the relevant mass eigenstates are the lightest chargino  $(\tilde{\chi}_1^{\pm})$  and the  $\tilde{\chi}_1^0$ . Two possible sets of SUSY mass spectra are considered, assuming that the mixing of the neutralino gauge eigenstates is such that the  $\tilde{\chi}_1^0$  is mostly the supersymmetric partner of the SM boson B (before electroweak symmetry breaking) and taking into account previous experimental constraints from the LEP experiments [18] that  $m(\tilde{\chi}_1^{\pm}) > 103.5$  GeV.

In both sets of spectra (figure 1) the  $\tilde{t}_1$  is the only coloured particle contributing to the production processes. In the first scenario the  $\tilde{t}_1$ , assumed to be  $\tilde{t}_L$ , decays via  $\tilde{t}_1 \to b + \tilde{\chi}_1^{\pm}$ , where  $m(\tilde{t}_1) - m(\tilde{\chi}_1^{\pm}) > m(b)$ , and the  $\tilde{\chi}_1^{\pm}$  (assumed to be mostly the supersymmetric partner of the SM W boson before electroweak symmetry breaking) subsequently decays into the lightest neutralino (assumed to be the LSP) and a real (figure 1 (a)) or virtual (figure 1 (b)) W boson. In the second scenario (figure 1 (c)), the  $\tilde{t}_1$ , assumed to be 70%  $\tilde{t}_R$ , decays via  $\tilde{t}_1 \to t + \tilde{\chi}_1^0$ . Both on-shell, kinematically allowed for  $m(\tilde{t}_1) > m(t) + m(\tilde{\chi}_1^0)$ , and off-shell (resulting in a three-body decay to  $bW\tilde{\chi}_1^0$ ) top quarks are considered.

In all scenarios the top squarks are pair-produced and, since only the leptonic decay mode of the  $W^{(*)}$  is considered, the events are characterised by the presence of two isolated leptons  $(e, \mu)^1$  with opposite charge, and two *b*-quarks. Significant missing transverse momentum  $\mathbf{p}_{\mathrm{T}}^{\mathrm{miss}}$ , whose magnitude is referred to as  $E_{\mathrm{T}}^{\mathrm{miss}}$ , is also expected from the neutrinos and neutralinos in the final states.

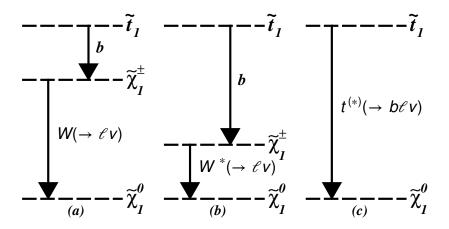
In this paper, three different analysis strategies are used to search for  $\tilde{t}_1$  pair production, with a variety of signal regions defined for each. Two of the analyses target the  $\tilde{t}_1 \to b + \tilde{\chi}_1^{\pm}$  decay mode and the three-body  $\tilde{t}_1 \to bW\tilde{\chi}_1^0$  decay via an off-shell top-quark, whilst one targets the  $\tilde{t}_1 \to t + \tilde{\chi}_1^0$  to an on-shell top-quark decay mode.

The kinematics of the  $\tilde{t}_1 \to b + \tilde{\chi}_1^{\pm}$  decay mode depend upon the mass hierarchy of the  $\tilde{t}_1$ ,

<sup>&</sup>lt;sup>1</sup>Electrons and muons from  $\tau$  decays are included.

 $\tilde{\chi}_1^{\pm}$  and  $\tilde{\chi}_1^0$  particles (figure 1 (a) and 1 (b)). In order to be sensitive to all the possible mass splittings, two complementary cut-based analysis strategies are designed: one to target large  $\tilde{\chi}_1^{\pm} - \tilde{\chi}_1^0$  mass splittings (larger than the W bosons mass), and one to target small  $\tilde{\chi}_1^{\pm} - \tilde{\chi}_1^0$  mass splittings (smaller than the W bosons mass); the first one provides the sensitivity to the  $\tilde{t}_1$  three-body decay.

These signatures have both very small cross-section and low branching ratios (BRs) (of top-quark pairs to dileptonic final states). A multivariate approach is used to target the on-shell top  $\tilde{t}_1 \to t + \tilde{\chi}_1^0$  decay mode (figure 1 (c)), to enhance sensitivity beyond what can be achieved with cut-and-count techniques.



**Figure 1.** Schematic diagrams of mass hierarchy for the  $\tilde{t}_1 \to b + \tilde{\chi}_1^{\pm}$  decay mode ((a) larger than the W mass  $(\tilde{\chi}_1^{\pm}, \tilde{\chi}_1^0)$  mass splitting and (b) smaller than the W mass  $(\tilde{\chi}_1^{\pm}, \tilde{\chi}_1^0)$  mass splitting), and (c) the  $\tilde{t}_1 \to t \tilde{\chi}_1^0$  decay mode.

Previous ATLAS analyses using data at  $\sqrt{s}=7$  TeV and 8 TeV have placed exclusions limits at 95% confidence level (CL) on both the  $\tilde{t}_1 \to b + \tilde{\chi}_1^{\pm}$  [19–21] and  $\tilde{t}_1 \to t + \tilde{\chi}_1^0$  [22–24] decay modes. This search is an update of the 7 TeV analysis targeting the two-lepton final state [24] with a larger dataset, including additional selections sensitive to various signal models and exploiting a multivariate analysis technique. Limits on top squarks direct production have also been placed by the CMS [25–28], CDF [29] and D0 [30] collaborations.

#### 2 The ATLAS detector

ATLAS is a multi-purpose particle physics experiment [31] at the LHC. The detector layout<sup>2</sup> consists of inner tracking devices surrounded by a superconducting solenoid, electromagnetic

<sup>&</sup>lt;sup>2</sup>ATLAS uses a right-handed coordinate system with its origin at the nominal interaction point (IP) in the centre of the detector and the z-axis coinciding with the axis of the beam pipe. The x-axis points from the IP to the centre of the LHC ring, and the y-axis points upwards. Cylindrical coordinates  $(r, \phi)$  are used in the transverse plane,  $\phi$  being the azimuthal angle around the beam pipe. The pseudorapidity is defined in terms of the polar angle  $\theta$  as  $\eta = -\ln\tan(\theta/2)$ .

and hadronic calorimeters and a muon spectrometer. The inner tracking detector (ID) covers  $|\eta| < 2.5$  and consists of a silicon pixel detector, a semicondictor microstrip detector, and a transition radiation tracker. The ID is surrounded by a thin superconducting solenoid providing a 2T axial magnetic field and it provides precision tracking of charged particles and vertex reconstruction. The calorimeter system covers the pseudorapidity range  $|\eta| < 4.9$ . In the region  $|\eta| < 3.2$ , high-granularity liquid-argon electromagnetic sampling calorimeters are used. A steel/scintillator-tile calorimeter provides energy measurements for hadrons within  $|\eta| < 1.7$ . The end-cap and forward regions, which cover the range  $1.5 < |\eta| < 4.9$ , are instrumented with liquid-argon calorimeters for both electromagnetic and hadronic particles. The muon spectrometer surrounds the calorimeters and consists of three large superconducting air-core toroid magnets, each with eight coils, a system of precision tracking chambers ( $|\eta| < 2.7$ ) and fast trigger chambers ( $|\eta| < 2.4$ ).

#### 3 Monte Carlo simulations and data samples

Monte Carlo (MC) simulated event samples are used to model the signal and to describe all the backgrounds which produce events with two prompt leptons from W, Z or H decays. All MC samples utilised in the analysis are produced using the ATLAS Underlying Event Tune 2B [32] and are processed through the ATLAS detector simulation [33] based on GEANT4 [34] or passed through a fast simulation using a parameterisation of the performance of the ATLAS electromagnetic and hadronic calorimeters [35]. Additional pp interactions in the same (intime) and nearby (out-of-time) bunch crossings (pile-up) are included in the simulation.

Processes involving supersymmetric particles are generated using HERWIG++2.5.2 [36]  $(\tilde{t}_1 \to t + \tilde{\chi}_1^0)$  and MADGRAPH-5.1.4.8 [37]  $(\tilde{t}_1 \to b + \tilde{\chi}_1^{\pm})$  interfaced to PYTHIA-6.426 [38] (with the PDF set CTEQ6L1 [39]). Different initial-state (ISR) and final-state radiation (FSR) and  $\alpha_s$  parameter values are used to generate additional samples in order to evaluate the effect of their systematic uncertainties. Signal cross-sections are calculated at next-to-leading order (NLO) in  $\alpha_s$ , including the resummation of soft gluon emission at next-to-leading-logarithm accuracy (NLO+NLL) [40–42], as described in ref. [43].

Top-quark pair and Wt production are simulated with MCQNLO-4.06 [44, 45], interfaced with HERWIG-6.520 [46] for the fragmentation and the hadronisation processes, and using JIMMY-4.31 [47] for the underlying event description. In addition, ACERMC-3.8 [48] samples and POWHEG-1.0 [49] samples, interfaced to both PYTHIA-6.426 and HERWIG-6.520, are used to estimate the event generator, fragmentation and hadronisation systematic uncertainties. Samples of  $t\bar{t}Z$  and  $t\bar{t}W$  production (referred to as  $t\bar{t}V$ ) are generated with MADGRAPH-5.1.4.8 interfaced to PYTHIA-6.426. Samples of  $Z/\gamma^*$  produced in association with jets are generated with SHERPA-1.4.1 [50], while ALPGEN-2.14 [51] samples are used for evaluation of systematic uncertainties. Diboson samples (WW, WZ, ZZ) are generated with POWHEG-1.0. Additional samples generated with SHERPA-1.4.1 are used to estimate the systematic arising from choice of event generator. Higgs boson production, including all decay modes, is simulated with

 $<sup>^3\</sup>mathrm{An}$  SM-like 125 GeV Higgs boson, with the same BR as in the SM, is assumed.

PYTHIA-8.165 [52]. Samples generated with MC@NLO-4.06, POWHEG-1.0 and SHERPA-1.4.1 are produced using the parton distribution function (PDF) set CT10 [53]. All other samples are generated using the PDF set CTEQ6L1.

The background predictions are normalised to the theoretical cross-sections, including higher-order QCD corrections where available, or are normalised to data in dedicated control regions (CRs). The inclusive cross-section for  $Z/\gamma^*$ +jets is calculated with DYNNLO [54] with the MSTW 2008 NNLO PDF set [55]. The  $t\bar{t}$  cross-section for pp collisions at a centre-of-mass energy of  $\sqrt{s}=8$  TeV is  $\sigma_{t\bar{t}}=253^{+13}_{-15}$  pb for a top-quark mass of 172.5 GeV. It has been calculated at next-to-next-to-leading order (NNLO) in QCD including resummation of next-to-next-to-leading-logarithmic (NNLL) soft gluon terms with TOP++2.0 [56-61]. The uncertainties due to the choice of PDF set and  $\alpha_s$  were calculated using the PDF4LHC prescription [62] with the MSTW2008 NNLO [55, 63], CT10 NNLO [64, 65] and NNPDF2.3 5f FFN [66] PDF sets, and were added in quadrature to the uncertainty due to the choice of renormalisation and factorisation scale. The approximate NNLO+NNLL cross-section is used for the normalisation of the Wt [67] sample. The cross-sections calculated at NLO are used for the diboson [68],  $t\bar{t}W$  and  $t\bar{t}Z$  [69] samples.

The data sample used was recorded between March and December 2012 with the LHC operating at a pp centre-of-mass energy of  $\sqrt{s}=8$  TeV. Data were collected based on the decision of a three-level trigger system. The events accepted passed either a single-electron, a single-muon, a double-electron, a double-muon, or an electron-muon trigger. The trigger efficiencies are approximately 99%, 96% and 91% for the events passing the full ee,  $e\mu$  and  $\mu\mu$  selections described below, respectively. After beam, detector and data-quality requirements, data corresponding to a total integrated luminosity of 20.3 fb<sup>-1</sup> were analysed [70].

#### 4 Physics object selection

Multiple vertex candidates from the proton–proton interaction are reconstructed using the tracks in the inner detector. The vertex with the highest scalar sum of the transverse momentum squared,  $\Sigma p_{\rm T}^2$ , of the associated tracks is defined as the primary vertex.

Jets are reconstructed from three-dimensional energy clusters [71] in the calorimeter using the anti- $k_t$  jet clustering algorithm [72, 73] with a radius parameter of 0.4. The cluster energy is corrected using calibration factors based on MC simulation and validated with extensive test-beam and collision-data studies [74], in order to take into account effects such as non-compensation and inhomogeneities, the presence of dead material and out-of-cluster energy deposits. Corrections for converting to the jet energy scale and for in-time and out-of-time pile-up are also applied, as described in Ref. [75]. Jet candidates with transverse momentum  $(p_T)$  greater than 20 GeV,  $|\eta| < 2.5$  and a "jet vertex fraction" larger than 0.5 for those with  $p_T < 50$  GeV, are selected as jets in the analysis. The jet vertex fraction quantifies the fraction of the total jet momentum of the event that originates from the reconstructed primary vertex. This requirement rejects jets originating from additional proton–proton interactions.

Events containing jets that are likely to have arisen from detector noise or cosmic rays are also removed using the procedures described in ref. [76].

A neural-network-based algorithm is used to identify which of the selected jet candidates contain a b-hadron decay (b-jets). The inputs to this algorithm are the impact parameter of inner detector tracks, secondary vertex reconstruction and the topology of b- and c-hadron decays inside a jet [77]. The efficiency for tagging b-jets in an MC sample of  $t\bar{t}$  events using this algorithm is 70% with rejection factors of 137 and 5 against light quarks and c-quarks, respectively. To compensate for differences between the b-tagging efficiencies and mis-tag rates in data and MC simulation, correction factors derived using  $t\bar{t}$  events are applied to the jets in the simulation as described in ref. [78].

Electron candidates are required to have  $p_{\rm T} > 10$  GeV,  $|\eta| < 2.47$  and to satisfy "medium" electromagnetic shower shape and track selection quality criteria [79]. These are defined as preselected electrons. Signal electrons are then required to satisfy "tight" quality criteria [79]. They are also required to be isolated within the tracking volume: the scalar sum,  $\Sigma p_{\rm T}$ , of the  $p_{\rm T}$  of inner detector tracks with  $p_{\rm T} > 1$  GeV, not including the electron track, within a cone of radius  $\Delta R = \sqrt{(\Delta \eta)^2 + (\Delta \phi)^2} = 0.2$  around the electron candidate must be less than 10% of the electron  $p_{\rm T}$ , where  $\Delta \eta$  and  $\Delta \phi$  are the separations in  $\eta$  and  $\phi$ .

Muon candidates are reconstructed either from muon segments matched to inner detector tracks, or from combined tracks in the inner detector and muon spectrometer [80]. They are required to have  $p_{\rm T} > 10$  GeV and  $|\eta| < 2.4$ . Their longitudinal and transverse impact parameters must be within 1 mm and 0.2 mm of the primary vertex, respectively. Such preselected candidates are then required to have  $\Sigma p_{\rm T} < 1.8$  GeV, where  $\Sigma p_{\rm T}$  is defined in analogy to the electron case. Event-level weights are applied to MC events to correct for differing lepton reconstruction and identification efficiencies between the simulation and those measured in data.

Ambiguities exist in the reconstruction of electrons and jets as they use the same calorimeter energy clusters as input: thus any jet whose axis lies within  $\Delta R = 0.2$  of a preselected electron is discarded. Moreover, preselected electrons or muons within  $\Delta R = 0.4$  of any remaining jets are rejected to discard leptons from the decay of a b- or c-hadron.

 $E_{\rm T}^{\rm miss}$  is defined as the magnitude of the two-vector  ${\bf p}_{\rm T}^{\rm miss}$  obtained from the negative vector sum of the transverse momenta of all reconstructed electrons, jets and muons, and calorimeter energy clusters not associated with any objects. Clusters associated with electrons with  $p_{\rm T} > 10$  GeV, and those associated with jets with  $p_{\rm T} > 20$  GeV make use of the electron and jet calibrations of these respective objects. For jets the calibration includes the pile-up correction described above whilst the jet vertex fraction requirement is not applied. Clusters of calorimeter cells with  $|\eta| < 2.5$  not associated with these objects are calibrated using both calorimeter and tracker information [81].

#### 5 Event selection

#### 5.1 Preselection and event variables

A common set of preselection requirements, and some discriminating variables are shared by the three analysis strategies. The following event-level variables are defined, and their use in the various analyses is detailed in sections 5.2, 5.3 and 5.4:

- $m_{\ell\ell}$ : the invariant mass of the two oppositely charged leptons.
- $m_{\rm T2}$  and  $m_{\rm T2}^{b-{\rm jet}}$ : lepton-based and jet-based stransverse mass. The stransverse mass [82, 83] is a kinematic variable that can be used to measure the masses of pair-produced semi-invisibly decaying heavy particles. This quantity is defined as

$$m_{\text{T2}}(\mathbf{p}_{\text{T},1},\mathbf{p}_{\text{T},2},\mathbf{q}_{\text{T}}) = \min_{\mathbf{q}_{\text{T},1} + \mathbf{q}_{\text{T},2} = \mathbf{q}_{\text{T}}} \left\{ \max[\ m_{\text{T}}(\mathbf{p}_{\text{T},1},\mathbf{q}_{\text{T},1}), m_{\text{T}}(\mathbf{p}_{\text{T},2},\mathbf{q}_{\text{T},2}) \ ] \right\},\,$$

where  $m_{\rm T}$  indicates the transverse mass,  ${}^4$   ${\bf p}_{\rm T,1}$  and  ${\bf p}_{\rm T,2}$  are the transverse momentum vectors of two particles (assumed to be massless), and  $\mathbf{q}_{T,1}$  and  $\mathbf{q}_{T,2}$  are vectors and  $\mathbf{q}_{\mathrm{T}} = \mathbf{q}_{\mathrm{T},1} + \mathbf{q}_{\mathrm{T},2}$ . The minimisation is performed over all the possible decompositions of  $\mathbf{q}_{\mathrm{T}}$ . For  $t\bar{t}$  or WW decays, if the transverse momenta of the two leptons in each event are taken as  $\mathbf{p}_{T,1}$  and  $\mathbf{p}_{T,2}$ , and  $E_T^{miss}$  as  $\mathbf{q}_T$ ,  $m_{T2}(\ell,\ell,E_T^{miss})$  is bounded sharply from above by the mass of the W boson [84, 85]. In the  $\tilde{t}_1 \to b + \tilde{\chi}_1^{\pm}$  decay mode the upper bound is strongly correlated with the mass difference between the chargino and the lightest neutralino. If the transverse momenta of the two reconstructed bquarks in the event are taken as  $\mathbf{p}_{T,1}$  and  $\mathbf{p}_{T,2}$ , and the lepton transverse momenta are added vectorially to the missing transverse momentum in the event to form  $\mathbf{q}_{\mathrm{T}}$ , the resulting  $m_{\rm T2}(b,b,\ell+\ell+E_{\rm T}^{\rm miss})$  has a very different kinematic limit: for top-quark pair production it is approximately bound by the mass of the top quark, whilst for topsquark decays the bound is strongly correlated to the mass difference between the top squark and the chargino. In this paper,  $m_{\rm T2}(\ell,\ell,E_{\rm T}^{\rm miss})$  is referred to simply as  $m_{\rm T2}$ , whilst  $m_{\rm T2}(b,b,\ell+\ell+E_{\rm T}^{\rm miss})$  is referred to as  $m_{\rm T2}^{b-{\rm jet}}$ . The mass of the  ${\bf q}_{\rm T}$  is always set to zero in the calculation of these stransverse variables.

- $\Delta \phi_j$ : the azimuthal angular distance between the  $\mathbf{p}_{\mathrm{T}}^{\mathrm{miss}}$  vector and the direction of the closest jet.
- $\Delta \phi_{\ell}$ : the azimuthal angular distance between the  $\mathbf{p}_{\mathrm{T}}^{\mathrm{miss}}$  vector and the direction of the highest- $p_{\mathrm{T}}$  lepton.
- $\Delta \phi_{\rm b}$  and  ${\bf p}_{\rm Tb}^{\ell\ell}$ : the azimuthal angular distance between the  ${\bf p}_{\rm T}^{\rm miss}$  vector and the  ${\bf p}_{\rm Tb}^{\ell\ell} = {\bf p}_{\rm T}^{\rm miss} + {\bf p}_{\rm T}^{\ell_1} + {\bf p}_{\rm T}^{\ell_2}$  vector<sup>5</sup>. The  ${\bf p}_{\rm Tb}^{\ell\ell}$  variable, with magnitude  $p_{\rm Tb}^{\ell\ell}$ , is the opposite of the vector sum of all the transverse hadronic activity in the event.

<sup>&</sup>lt;sup>4</sup>The transverse mass is defined by the equation  $m_{\rm T} = \sqrt{2|\mathbf{p}_{\rm T,1}||\mathbf{p}_{\rm T,2}|(1-\cos(\Delta\phi))}$ , where  $\Delta\phi$  is the angle between the particles with transverse momenta  $\mathbf{p}_{\rm T,1}$  and  $\mathbf{p}_{\rm T,2}$  in the plane perpendicular to the beam axis.

<sup>&</sup>lt;sup>5</sup>Note that the b in  $\mathbf{p}_{Tb}^{\ell\ell}$  (and consequently  $\Delta\phi_b$ ) does not bear any relation to b-jet. In Ref. [86] it was so named to indicate that it represents the transverse momentum of boosted objects.

- $m_{\text{eff}}$ : the scalar sum of the  $E_{\text{T}}^{\text{miss}}$ , the transverse momenta of the two leptons and that of the two jets with the largest  $p_{\text{T}}$  in each event.
- $\Delta \phi_{\ell\ell}$  ( $\Delta \theta_{\ell\ell}$ ): the azimuthal (polar) angular distance between the two leptons.
- $\Delta \phi_{i\ell}$ : the azimuthal angular distance between the highest- $p_T$  jet and lepton.

The three different analyses are referred to in this paper as the "leptonic  $m_{\rm T2}$ ", "hadronic  $m_{\rm T2}$ " and "multivariate analysis (MVA)", respectively. The first two are so named as they use, in the first case,  $m_{\rm T2}$ , and in the second case,  $m_{\rm T2}^{b-\rm jet}$ , as the key discriminating variable. The  $m_{\rm T2}$  selection is used to ensure orthogonality between these two analyses, allowing for their results to be combined. The third uses an MVA technique and targets the on-shell top  $\tilde{t}_1 \to t + \tilde{\chi}_1^0$  decay.

In all cases, events are required to have exactly two oppositely charged signal leptons (electrons, muons or one of each). At least one of these electrons or muons must have  $p_{\rm T} > 25$  GeV, in order for the event to be triggered with high efficiency, and  $m_{\ell\ell} > 20$  GeV (regardless of the flavours of the leptons in the pair), in order to remove leptons from low mass resonances.<sup>6</sup> If the event contains a third preselected electron or muon, the event is rejected. This has a negligible impact on signal acceptance, whilst simplifying the estimate of the fake and non-prompt lepton background (defined in section 6.2) and reducing diboson backgrounds.

All three analyses consider events with both different-flavour (DF) and same-flavour (SF) lepton pairs. These two event populations are separately used to train the MVA decision<sup>7</sup> and are explicitly separated when defining the signal regions (SRs). The decay  $\tilde{t}_1 \to b + \tilde{\chi}_1^{\pm}$  is symmetric in flavour and the  $Z/\gamma^*$  background is small, hence the populations are therefore not separated in the hadronic and leptonic  $m_{\rm T2}$  analyses. All three analyses exploit the differences between the DF and SF populations when evaluating and validating background estimates.

#### 5.2 Leptonic $m_{\rm T2}$ selection

After applying the preselection described in section 5.1, events with SF leptons are required to have the invariant mass of the lepton pairs outside the 71–111 GeV range. This is done in order to reduce the number of background events containing two leptons produced by the decay of a Z boson. Two additional selections are applied to reduce the number of background events with high  $m_{\rm T2}$  arising from events with large  $E_{\rm T}^{\rm miss}$  due to mismeasured jets:  $\Delta\phi_b < 1.5$  and  $\Delta\phi_j > 1$ . After these selections the background is dominated by  $t\bar{t}$  events for DF lepton pairs and  $Z/\gamma^*+{\rm jets}$  for SF lepton pairs. The  $m_{\rm T2}$  distribution for  $Z/\gamma^*+{\rm jets}$  is, however,

<sup>&</sup>lt;sup>6</sup>The  $m_{\ell\ell}$  requirement also resolves overlap ambiguities between electron and muon candidates by implicitly removing events with close-by electrons and muons.

<sup>&</sup>lt;sup>7</sup>MVA uses events which are known to belong to signal or background to determine the mapping function from which it is possible to subsequently classify any given event into one of these two categories. This "learning" phase is usually called "training".

steeply falling and by requiring  $m_{\rm T2} > 40$  GeV the  $t\bar{t}$  becomes the dominant background in the SF sample as well.

The leptonic  $m_{\rm T2}$  selection has been optimised to target models with  $\Delta m(\tilde{\chi}_1^{\pm}, \tilde{\chi}_1^0) > m(W)$  (figure 1 (a)). The jet  $p_{\rm T}$  spectrum is exploited in order to provide sensitivity to models with varying jet multiplicity. Four non-exclusive SRs are defined, with different selections on  $m_{\rm T2}$  and on the transverse momentum of the two leading jets, as reported in table 1. The SRs L90 and L120 require  $m_{\rm T2} > 90$  GeV and  $m_{\rm T2} > 120$  GeV, respectively, with no additional requirement on jets. They provide sensitivity to scenarios with a small  $\Delta m(\tilde{t}_1, \tilde{\chi}_1^{\pm})$  (almost degenerate top squark and chargino), where the production of high- $p_{\rm T}$  jets is not expected. The SR L100 has a tight jet selection, requiring at least two jets with  $p_{\rm T} > 100$  GeV and  $p_{\rm T} > 50$  GeV, respectively, and  $m_{\rm T2} > 100$  GeV. This SR provides sensitivity to scenarios with both large  $\Delta m(\tilde{t}_1, \tilde{\chi}_1^{\pm})$  and  $\Delta m(\tilde{\chi}_1^{\pm}, \tilde{\chi}_1^0)$ , where large means bigger than the W boson mass. SR L110 has a looser selection on jets, requiring two jets with  $p_{\rm T} > 20$  GeV each and  $m_{\rm T2} > 110$  GeV. It provides sensitivity to scenarios with small to moderate (up to around the W boson mass) values of  $\Delta m(\tilde{t}_1, \tilde{\chi}_1^{\pm})$  resulting in moderate jet activity.

**Table 1.** Signal regions used in the leptonic  $m_{\rm T2}$  analysis. The last two rows give the relative sizes of the mass splittings that the SRs are sensitive to: small (almost degenerate), moderate (up to around the W boson mass) or large (bigger than the W boson mass).

SR	L90	L100	L110	L120		
leading lepton $p_{\rm T}$ [GeV]	> 25					
$\Delta \phi_j$ [rad]		>	1.0			
$\Delta \phi_{ m b} \ [{ m rad}]$	< 1.5					
$m_{\rm T2} \; [{\rm GeV}]$	> 90	> 100	> 110	> 120		
Leading jet $p_{\rm T}$ [GeV]	-	> 100	> 20	-		
Second jet $p_{\rm T}$ [GeV]	-	> 50	> 20	-		
$\Delta m(\tilde{t}_1, \tilde{\chi}_1^{\pm})$	small	large	moderate	small		
$\Delta m(\tilde{\chi}_1^{\pm}, \tilde{\chi}_1^0)$	moderate	large	moderate	large		

#### 5.3 Hadronic $m_{\rm T2}$ selection

In contrast to the leptonic  $m_{T2}$  selection, the hadronic  $m_{T2}$  selection is designed to be sensitive to the models with chargino–neutralino mass differences smaller than the W mass (figure 1 (b)). In addition to the preselection described in section 5.1, events in the SR (indicated as H160) are required to satisfy the requirements given in table 2. The requirement of two b-jets favours signal over background; the targeted signal events have in general higher- $p_T$  b-jets as a result of a large  $\Delta m(\tilde{t}_1, \tilde{\chi}_1^{\pm})$  (figure 1 (b)). The  $t\bar{t}$  background is then further reduced by the  $m_{T2}^{b$ -jet requirement, which preferentially selects signal models with

large  $\Delta m(\tilde{t}_1, \tilde{\chi}_1^{\pm})$  over the SM background. The requirement on leading lepton  $p_T$  has little impact on the signal, but reduces the remaining  $Z/\gamma^*$ +jets background to a negligible level.

**Table 2.** Signal region used in the hadronic  $m_{T2}$  analysis. The last two rows give the relative sizes of the mass splittings that the SR is sensitive to: small (almost degenerate), moderate (up to around the W boson mass) or large (bigger than the W boson mass).

SR	H160
b-jets	=2
Leading lepton $p_{\rm T}$ [GeV]	< 60
$m_{\mathrm{T2}}~[\mathrm{GeV}]$	< 90
$m_{ m T2}^{b- m jet}~{ m [GeV]}$	> 160
$\Delta m(\tilde{t}_1, \tilde{\chi}_1^{\pm})$	large
$\Delta m( ilde{\chi}_1^\pm, ilde{\chi}_1^0)$	$\operatorname{small}$

#### 5.4 Multivariate analysis

In this analysis,  $\tilde{t}_1 \to t + \tilde{\chi}_1^0$  signal events are separated from SM backgrounds using an MVA technique based on boosted decision trees (BDT) that uses a gradient-boosting algorithm (BDTG) [87]. In addition to the preselection described in section 5.1, events are required to have at least two jets, a leading jet with  $p_{\rm T} > 50$  GeV and  $m_{\rm eff} > 300$  GeV. The selected events are first divided into four (non-exclusive) categories, with the requirements in each category designed to target different  $\tilde{t}_1$  and  $\tilde{\chi}_1^0$  masses:

- (C1)  $E_{\rm T}^{\rm miss} > 50$  GeV: provides good sensitivity for  $m(\tilde{t}_1)$  in the range 200–500 GeV and for low neutralino masses;
- (C2)  $E_{\rm T}^{\rm miss} > 80$  GeV: provides good sensitivity along the  $m(\tilde{t}_1) = m(t) + m(\tilde{\chi}_1^0)$  boundary;
- (C3)  $E_{\rm T}^{\rm miss} > 50$  GeV and leading lepton  $p_{\rm T} > 50$  GeV: provides good sensitivity for  $m(\tilde{t}_1)$  in the range 400–500 GeV, and  $m(\tilde{t}_1) > 500$  GeV for high neutralino masses;
- (C4)  $E_{\rm T}^{\rm miss} > 50$  GeV and leading lepton  $p_{\rm T} > 80$  GeV: provides good sensitivity for  $m(\tilde{t}_1) > 500$  GeV.

Events are then further divided into those containing an SF lepton pair and those containing a DF lepton pair. Categories (C1), (C2) and (C4) are considered for DF events, and categories (C1) and (C3) for SF events.

A BDTG discriminant is employed to further optimise the five subcategories (three for DF, two for SF) described above. The following variables are given as input to the BDTG:

 $E_{\rm T}^{\rm miss}$ ,  $m_{\ell\ell}$ ,  $m_{\rm T2}$ ,  $\Delta\phi_{\ell\ell}$ ,  $\Delta\phi_{\ell}$  and  $\Delta\phi_{j\ell}$ . These variables are well modelled by the simulation and are effective in discriminating  $t+\tilde{\chi}_1^0$  signal from SM background; the distributions in data and MC simulation for the four "best ranked" (their correlation with the BDTG ranges from  $\sim 80\%$  to  $\sim 95\%$ ) input variables for the SF and DF channels after C1 cuts are shown in figures 2 and 3, respectively. In each of the sub-figures, the uncertainty band represents the total uncertainty, from all statistical and systematic uncertainty sources (section 7). The correlation coefficient between each pair of variables is found to be in good agreement (within 1–2%) between data and MC.

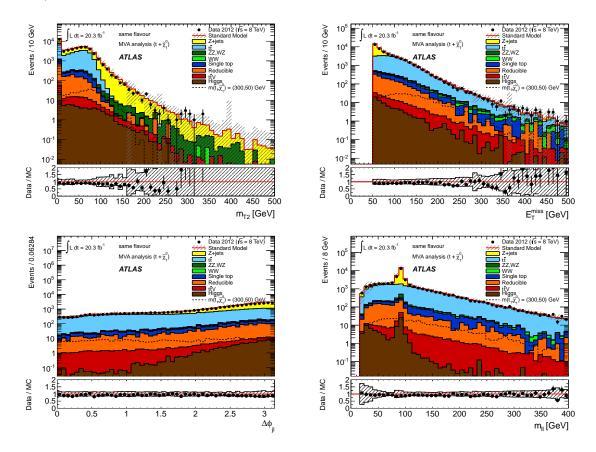


Figure 2. The four best ranked input variables for the MVA analysis. SF channel:  $m_{\rm T2}$ ,  $E_{\rm T}^{\rm miss}$ ,  $\Delta\phi_{j\ell}$  and  $m_{\ell\ell}$  after C1 cuts ( $E_{\rm T}^{\rm miss} > 50$  GeV). The contributions from all SM backgrounds are shown as a histogram stack; the bands represent the total uncertainty from statistical and systematic sources. The components labelled "Reducible" correspond to the fake and non-prompt lepton backgrounds and are estimated from data as described in section 6.2; the other backgrounds are estimated from MC simulation.

Several BDTGs are trained using the simulated SM background against one or more representative signal samples, chosen appropriately for each of the five subcategories. The BDTG training parameters are chosen to best discriminate signal events from the background, with-

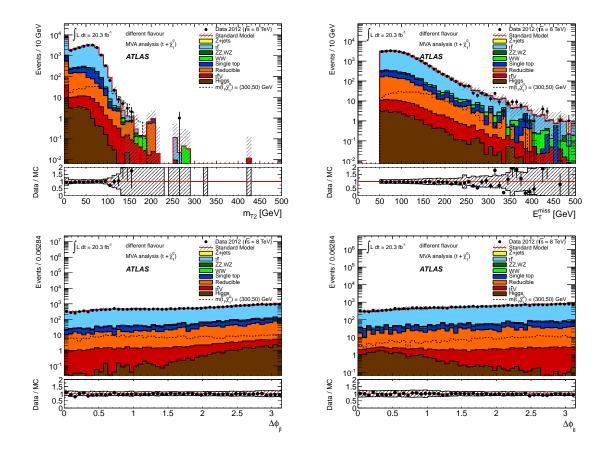


Figure 3. The four best ranked input variables for the MVA analysis. DF channel:  $m_{\rm T2}$ ,  $E_{\rm T}^{\rm miss}$ ,  $\Delta\phi_{j\ell}$  and  $\Delta\phi_{\ell\ell}$  after C1 cuts. The contributions from all SM backgrounds are shown as a histogram stack; the bands represent the total uncertainty from statistical and systematic sources. The components labelled "Reducible" correspond to the fake and non-prompt lepton backgrounds and are estimated from data as described in section 6.2; the other backgrounds are estimated from MC simulation.

out being overtrained (MC sub-samples, which are statistically independent to the training sample, are used to check that the results are reproducible). The resulting discriminants are bound between -1 and 1. The value of the cut on each of these discriminants is chosen to maximise sensitivity to the signal points considered, with the possible values of the BDTG threshold scanned in steps of 0.01. A total of nine BDTGs (five for DF events, four for SF events) and BDTG requirements are defined, setting the SRs. They are summarised in table 3.

Table 3. Signal regions for the MVA analysis. The first column gives the name of each SR, where DF and SF indicate different and same flavours, respectively. The second column gives the signal sample used to train the BDTG. The third column lists the selection requirements applied in addition to the BDTG requirement given in the fourth column and the common SR requirements:  $\geq 2$  jets, leading jet  $p_{\rm T} > 50$  GeV,  $m_{\rm eff} > 300$  GeV.

SR	Training Sample [GeV]	Category	BDTG range
	$(m(\tilde{t}_1), m(\tilde{\chi}_1^0))$		
$\mathrm{M1}^{\mathrm{DF}}$	(225,0)	$C1 (E_{T}^{miss} > 50 \text{ GeV})$	> -0.13
$\mathrm{M2^{DF}}$	(250,25)	$C1 (E_{T}^{miss} > 50 \text{ GeV})$	> -0.18
$M3^{\mathrm{DF}}$	(300,50)	$C1 (E_{T}^{miss} > 50 \text{ GeV})$	> 0.19
$ m M4^{DF}$	(350,170)	$C2 \ (E_{\rm T}^{\rm miss} > 80 \ {\rm GeV})$	> -0.65
$\mathrm{M5^{DF}}$	(550,0)	$C4 (E_{T}^{miss} > 50 \text{ GeV},$	> -0.33
		leading lepton $p_{\rm T} > 80 \text{ GeV}$ )	
$M1^{SF}$	(225,25)	$C1 (E_{T}^{miss} > 50 \text{ GeV})$	> -0.66
$M2^{SF}$	(300,50)	$C1 (E_{T}^{miss} > 50 \text{ GeV})$	> -0.11
$M3^{SF}$	(300,100)	$C1 (E_{T}^{miss} > 50 \text{ GeV})$	> -0.77
$\mathrm{M4^{SF}}$	(500,250)	C3 $(E_{\rm T}^{\rm miss} > 50 {\rm ~GeV},$	> -0.76
		leading lepton $p_{\rm T} > 50 \text{ GeV})$	

#### 6 Standard Model background determination

All backgrounds containing prompt leptons from W, Z or H decay are estimated directly from MC simulation. The dominant backgrounds (top-quark pair production for all analyses, and diboson and Wt single-top production for the leptonic  $m_{\rm T2}$  and hadronic  $m_{\rm T2}$  analyses respectively) are normalised to data in dedicated CRs, and then extrapolated to the SRs using the MC simulation (with a likelihood fit as described in section 6.1). Whilst it is not a dominant background,  $Z/\gamma^*$ +jets is also normalised in a dedicated CR in the hadronic  $m_{\rm T2}$  analysis. All other such contributions are normalised to their theoretical cross-sections.

The backgrounds due to non-prompt leptons (from heavy-flavour decays or photon conversions) or jets misidentified as leptons are estimated using a data-driven technique. Events with these types of lepton are referred to as "fake and non-prompt" lepton events. The estimation procedure is common to all three analyses and is described in section 6.2.

#### 6.1 Background fit

The observed numbers of events in the CRs are used to derive SM background estimates in each SR via a profile likelihood fit [88]. This procedure takes into account the correlations across the CRs due to common systematic uncertainties and the cross-contamination in each CR from other SM processes. The fit takes as input, for each SR:

- 1. The number of events observed in each CR and the corresponding number of events predicted in each by the MC simulation for each (non-fake, prompt) background source.
- 2. The number of events predicted by the MC simulation for each (non-fake, prompt) background source.
- 3. The number of fake and non-prompt lepton events in each region (CRs and SR) obtained with the data-driven technique (see section 6.2).

Each uncertainty source, as detailed in section 7, is treated as a nuisance parameter in the fit, constrained with a Gaussian function taking into account the correlations between sample estimates. The likelihood function is the product of Poisson probability functions describing the observed and expected number of events in the control regions and the Gaussian constraints on the nuisance parameters. For each analysis, and each SR, the free parameters of the fit are the overall normalisations of the CR-constrained backgrounds:  $t\bar{t}$ , WW and WZ,ZZ for the leptonic  $m_{T2}$  analysis;  $t\bar{t}$ , Wt and  $Z/\gamma^*$ +jets for the hadronic  $m_{T2}$  analysis and  $t\bar{t}$  for the MVA analysis. The contributions from all other non-constrained prompt-lepton processes are set to the MC expectation, but are allowed to vary within their respective uncertainties. The contribution from fake and non-prompt lepton events is also set to its estimated yield and allowed to vary within its uncertainty. The fitting procedure maximises this likelihood by adjusting the free parameters; the fit constrains only the background normalisations, while the systematic uncertainties are left unchanged (i.e. the nuisance parameters always have a

central value very close to zero with an error close to one). Background fit results are cross-checked in validation regions (VRs) located between, and orthogonal to, the control and signal regions. Sections 6.3 to 6.5 describe the CR defined for each analysis and, in addition, any VRs defined to cross-check the background fit results.

#### 6.2 Fake and non-prompt lepton background estimation

The fake and non-prompt lepton background arises from semi-leptonic  $t\bar{t}$ , s-channel and t-channel single-top,  $W+{\rm jets}$  and light- and heavy-flavour jet production. The main contributing source in a given region depends on the topology of the events: low- $m_{\rm T2}$  regions are expected to be dominated by the multijet background, while regions with moderate/high  $m_{\rm T2}$  are expected to be dominated by the  $W+{\rm jets}$  and  $t\bar{t}$  production. The fake and non-prompt lepton background rate is estimated for each analysis from data using a matrix method estimation, similar to that described in refs. [89, 90]. In order to use the matrix method, two types of lepton identification criteria are defined: tight, corresponding to the full set of identification criteria described above, and loose, corresponding to preselected electrons and muons. The number of events containing fake leptons in each region is obtained by acting on a vector of observed (loose, tight) counts with a  $4\times 4$  matrix with terms containing probabilities (f and r) that relate real—real, real—fake, fake—real and fake—fake lepton event counts to tight—tight, tight—loose, loose—tight and loose—loose counts.

The two probabilities used in the prediction are defined as follows: r is the probability for real leptons satisfying the loose selection criteria to also pass the tight selection and f is the equivalent probability for fake and non-prompt leptons. The probability r is measured using a  $Z \to \ell\ell(\ell=e,\mu)$  sample, while the probability f is measured from two background-enriched control samples. The first of these requires exactly one lepton with  $p_T > 25$  GeV, at least one jet,  $E_T^{\text{miss}} < 25$  GeV, and an angular distance  $\Delta R < 0.5$  between the leading jet and the lepton, in order to enhance the contribution from the multijet background. The probability is parameterised as a function of the lepton  $\eta$  and  $p_T$  and the number of jets. For leptons with  $p_T < 25$  GeV, in order to avoid trigger biases, a second control sample which selects events containing a same-charge DF lepton pair is used. The probability f is parameterised as a function of lepton  $p_T$  and  $\eta$ , the number of jets,  $m_{\text{eff}}$  and  $m_{T2}$ . The last two variables help to isolate the contributions expected to dominate from multijet, W+jets or  $t\bar{t}$  productions. In both control samples, the probability is parameterised by the number of b-jets when a b-jet is explicitly required in the event selection (i.e. in the hadronic  $m_{T2}$ ), in order to enhance the contribution from heavy-flavour jet production.

Many sources of systematic uncertainty are considered when evaluating this background. Like the probabilities themselves, the systematic uncertainties are also parameterised as a function of the lepton and event variables discussed above. The parameterised uncertainties are in general dominated by differences in the measurement of the fake lepton probabilities obtained when using the two control regions above. The limited number of events in the CR used to measure the probabilities are also considered as a source of systematic uncertainty. The overall systematic uncertainty ranges between 10% and 50% across the various regions

(control, validation and signal). Ultimately, in SRs with very low predicted event yields the overall uncertainty on the fake and non-prompt lepton background yield is dominated by the statistical uncertainty arising from the limited number of data events in the SRs, which reaches 60–80% in the less populated SRs. In these regions, however, the contributions from fake and non-prompt lepton events are small or negligible.

The predictions obtained using this method are validated in events with same-charge lepton pairs. As an example, figure 4 shows the distribution of  $m_{\text{eff}}$  and  $m_{\text{T2}}$  in events with a same-charge lepton pair after the preselection described in section 5.1, prior to any additional selection.

#### 6.3 Leptonic $m_{\rm T2}$ analysis

The dominant SM background contributions in the SRs are  $t\bar{t}$  and WW decays. Other diboson processes also expected to contribute significantly are: WZ in its 3-lepton decay mode and ZZ decaying to two leptons and two neutrinos. A single dedicated CR is defined for each of these backgrounds (CRX<sub>L</sub>, where X=T,W,Z for the  $t\bar{t}$ , WW and other diboson productions respectively). Predictions in all SRs make use of the three common CRs. This choice was optimised considering the background purity and the available sample size.

The validity of the combined background estimate is tested using a set of four validation regions (VR<sub>L</sub><sup>X</sup>, where X describes the specific selection under validation). The definitions of the CRs and VRs are given in table 4. The validity of the  $t\bar{t}$  background prediction for different jet selections is checked in VR<sub>L</sub><sup>100</sup> and VR<sub>L</sub><sup>110</sup>.

Additional SM processes yielding two isolated leptons and large  $E_{\rm T}^{\rm miss}$  (Higgs,  $Wt, Z/\gamma^* \to \ell\ell$ +jets and  $t\bar{t}V$ ) and providing a sub-dominant contribution to the SRs are determined from MC simulation. The fake and non-prompt lepton background is a small contribution (less than 10% of the total background). The composition before and after the likelihood fit is given in table 5 for the CRs and table 6 for the VRs. In these (and all subsequent) composition tables the quoted uncertainty includes all the sources of statistical and systematic uncertainty considered (see section 7.). The purity of the CRs is improved by exploiting flavour information and selecting either DF or SF pairs depending on the process being considered. The normalisation factors derived are, however, applied to all the events in a given process (both DF and SF). Checks were performed to demonstrate that the normalisation factors are not flavour-dependent. Good agreement is found between data and the SM prediction before and after the fit, leading to normalisation factors compatible with unity. The normalisations of the  $t\bar{t}$ , WW and WZ, ZZ backgrounds as obtained from the fit are 0.91  $\pm$  0.07, 1.27  $\pm$  0.24 and 0.85  $\pm$  0.16 respectively.

The number of expected signal events in the CRs was investigated for each signal model considered. The signal contamination in  $CRT_L$  and  $CRW_L$  is negligible, with the exception of signal models with top squark masses close to the top-quark mass. In this case, the signal contamination can be as high as 20% in  $CRT_L$  and up to 100% in  $CRW_L$ . The signal contamination in  $CRZ_L$  is typically less than 10%, with a few exceptions; for signal models with top-squark masses below 250 GeV, the contamination is closer to 30%, and for signal

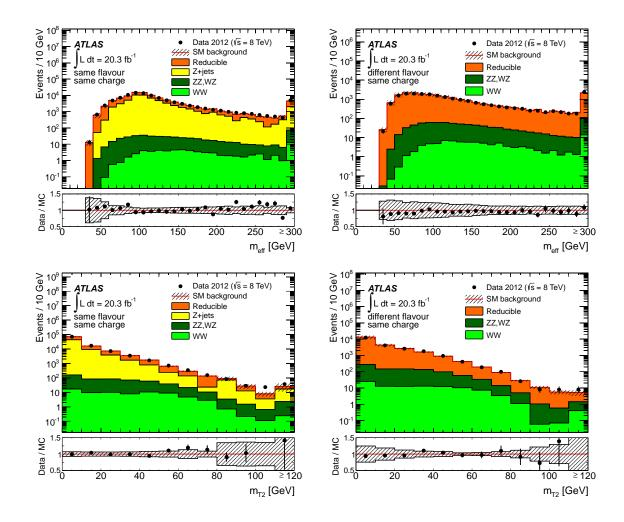


Figure 4. Distributions of  $m_{\rm eff}$  (top) and  $m_{\rm T2}$  (bottom), for SF (left) and DF (right) same-charge lepton pairs, after the preselection requirements described in section 5.1. The components labelled "Reducible" correspond to the fake and non-prompt lepton backgrounds and are estimated from data as described in section 6.2. The other SM backgrounds processes which are expected to contribute events with two real leptons are shown and are estimated from MC simulation. The reconstructed leptons are required to match with a generator-level lepton in order to avoid any double counting of the total fake and non-prompt lepton contribution. The bands represent the total uncertainty.

models with small  $\Delta m(\tilde{t}_1, \tilde{\chi}_1^{\pm})$  the signal contamination is as high as 100%. The same CRs can be kept also for these signal models, despite the high signal contamination, since the expected yields in the SRs would be large enough for these signal models to be excluded even in the hypothesis of null expected background. The signal contamination in the VRs can be up to  $\sim 100\%$  for signal models with top-quark-like kinematics and becomes negligible when considering models with increasing top-squark masses.

Figure 5 (top) shows the  $p_{\mathrm{Tb}}^{\ell\ell}$  distribution for DF events with  $40 < m_{\mathrm{T2}} < 80$  GeV,

**Table 4**. Definitions of the CRs and VRs in the leptonic  $m_{\rm T2}$  analysis: CRT<sub>L</sub> (used to constrain  $t\bar{t}$ ), CRW<sub>L</sub> (used to constrain WW), CRZ<sub>L</sub> (used to constrain WZ and ZZ), VR<sub>L</sub><sup>DF</sup> (validation region for DF), VR<sub>L</sub><sup>SF</sup> (validation region for SF), VR<sub>L</sub><sup>110</sup> (validation region for L110 jet requirements) and VR<sub>L</sub><sup>100</sup> (validation region for L100 jet requirements).

Selection Variable	$\mathrm{CRT_L}$	$\mathrm{CRW_L}$	$\mathrm{CRZ}_{\mathrm{L}}$	$\mathrm{VR_L^{DF}}$	$ m VR^{SF}_{L}$	$ m VR_L^{110}$	$ m VR_L^{100}$
Flavour	DF	DF	SF	DF	SF	DF	DF
$m_{\ell\ell} \; [{ m GeV}]$	-	-	71 - 111	-	< 71  or  > 111	-	-
$m_{\mathrm{T2}} \; [\mathrm{GeV}]$	40-80	-40-80	> 90	80-90	80-90	40 - 80	40 – 80
$p_{\mathrm{Tb}}^{ll} \; [\mathrm{GeV}]$	> 30	< 15	-	-	-	> 30	> 30
$\Delta \phi_j$ [rad]	> 1.0	> 1.0	> 1.0	> 1.0	> 1.0	> 1.0	> 1.0
$\Delta \phi_{ m b} \ [{ m rad}]$	< 1.5	< 1.5	< 1.5	< 1.5	< 1.5	< 1.5	< 1.5
Leading jet $p_{\rm T}$ [GeV]	-	-	-	-	-	> 20	> 100
Second leading jet $p_{\rm T}$ [GeV]	-	-	-	-	-	> 20	> 50

 $\Delta\phi>1.0$  and  $\Delta\phi_b<1.5$ . The range  $p_{\mathrm{Tb}}^{\ell\ell}<15$  GeV corresponds to the CRW<sub>L</sub> while the events with  $p_{\mathrm{Tb}}^{\ell\ell}>30$  GeV are those entering in CRT<sub>L</sub>. Figure 5 (bottom) shows the  $m_{\mathrm{T2}}$  distribution for SF events with  $\Delta\phi>1.0$  and  $\Delta\phi_b<1.5$  and  $m_{\ell\ell}$  within 20 GeV of the Z boson mass. The events with  $m_{\mathrm{T2}}>90$  GeV in this figure are those entering CRZ<sub>L</sub>.

Table 5. Background fit results for the three CRs in the leptonic  $m_{\rm T2}$  analysis. The nominal expectations from MC simulation are given for comparison for those backgrounds ( $t\bar{t}$ , WW, WZ and ZZ) which are normalised to data. Combined statistical and systematic uncertainties are given. Events with fake or non-prompt leptons are estimated with the data-driven technique described in section 6.2. The observed events and the total (constrained) background are the same by construction. Entries marked - - indicate a negligible background contribution. Uncertainties on the predicted background event yields are quoted as symmetric except where the negative error reaches down to zero predicted events, in which case the negative error is truncated.

Channel	$\mathrm{CRT}_{\mathrm{L}}$	$\mathrm{CRW}_{\mathrm{L}}$	$CRZ_L$
Observed events	12158	913	174
Total (constrained) bkg events	$12158 \pm 110$	$913 \pm 30$	$174 \pm 13$
Fit output, $t\bar{t}$ events	$8600 \pm 400$	$136 \pm 24$	$27 \pm 6$
Fit output, $WW$ events	$1600 \pm 400$	$630 \pm 50$	$14 \pm 4$
Fit output, $WZ$ , $ZZ$ events	$64 \pm 14$	$14 \pm 5$	$112\pm19$
Total expected bkg events	$12700 \pm 700$	$800 \pm 90$	$190 \pm 20$
Fit input, expected $t\bar{t}$ events	$9500 \pm 600$	$150 \pm 25$	$30 \pm 7$
Fit input, expected $WW$ events	$1260\pm110$	$490 \pm 80$	$10.7 \pm 2.5$
Fit input, expected $WZ$ , $ZZ$ events	$76 \pm 12$	$17 \pm 4$	$132\pm11$
Expected $Z/\gamma^* \to \ell\ell$ events	$9_{-9}^{+11}$	$1.5^{+2.2}_{-1.5}$	$19 \pm 8$
Expected $t\bar{t}$ V events	$10.8 \pm 3.4$	$0.08 \pm 0.04$	$0.64 \pm 0.21$
Expected $Wt$ events	$1070 \pm 90$	$35 \pm 7$	$1.6\pm1.1$
Expected Higgs boson events	$67 \pm 21$	$20 \pm 6$	$0.08 \pm 0.04$
Expected events with fake and non-prompt leptons	$740 \pm 90$	$81 \pm 16$	

Table 6. Background fit results for the four VRs in the leptonic  $m_{\rm T2}$  analysis. Combined statistical and systematic uncertainties are given. Events with fake or non-prompt leptons are estimated with the data-driven technique described in section 6.2. The observed events and the total (constrained) background are the same in the CRs by construction; this is not the case for the VRs, where the consistency between these event yields is the test of the background model. Entries marked - indicate a negligible background contribution. Uncertainties on the predicted background event yields are quoted as symmetric except where the negative error reaches down to zero predicted events, in which case the negative error is truncated.

Channel	$ m VR_L^{SF}$	$ m VR_L^{DF}$	$ m VR_L^{110}$	$\overline{\mathrm{VR_{L}^{100}}}$
Observed events	494	622	8162	1370
Total bkg events	$500 \pm 40$	$620 \pm 50$	$7800 \pm 400$	$1390 \pm 110$
Fit output, $t\bar{t}$ events	$338 \pm 19$	$430 \pm 29$	$6800 \pm 400$	$1230 \pm 110$
Fit output, WW events	$97 \pm 22$	$121\pm27$	$290 \pm 70$	$38 \pm 15$
Fit output, $WZ$ , $ZZ$ events	$5.8 \pm 1.1$	$2.2\pm1.4$	$13.5 \pm 3.2$	$1.5\pm1.2$
Expected $Z/\gamma^* \to \ell\ell$ events	$4^{+5}_{-4}$		$3^{+5}_{-3}$	$1^{+1}_{-1}$
Expected $t\bar{t}$ V events	$0.48 \pm 0.18$	$0.80 \pm 0.27$	$10.1 \pm 3.1$	$4.1\pm1.3$
Expected $Wt$ events	$39 \pm 8$	$60 \pm 10$	$430 \pm 50$	$62 \pm 8$
Expected Higgs boson events	$0.39 \pm 0.16$	$0.55 \pm 0.20$	$14 \pm 4$	$1.7\pm0.6$
Expected events with fake and non-prompt leptons	$10.5 \pm 3.5$	$13\pm4$	$275 \pm 33$	$45\pm7$

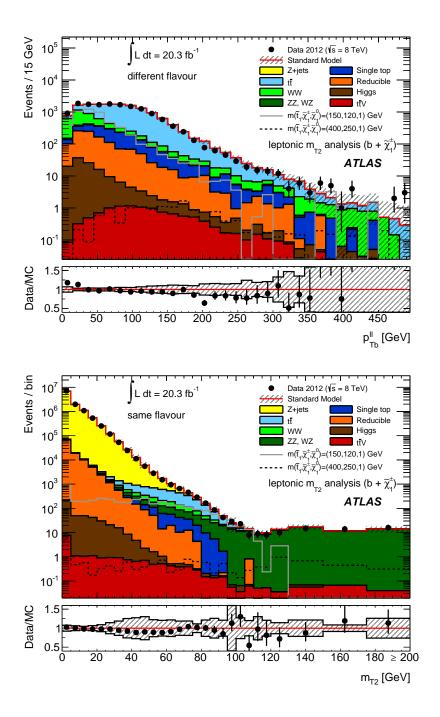


Figure 5. Top: distribution of  $p_{\mathrm{Tb}}^{\ell\ell}$  for DF events with  $40 < m_{\mathrm{T2}} < 80$  GeV,  $\Delta\phi_j > 1.0$  rad and  $\Delta\phi_b < 1.5$  rad. Bottom: Distribution of  $m_{\mathrm{T2}}$  for SF events with a dilepton invariant mass in the 71–111 GeV range,  $\Delta\phi > 1.0$  rad and  $\Delta\phi_b < 1.5$  rad. The contributions from all SM backgrounds are shown as a histogram stack; the bands represent the total uncertainty. The components labelled "Reducible" correspond to the fake and non-prompt lepton backgrounds and are estimated from data as described in section 6.2; the other backgrounds are estimated from MC simulation. The expected distribution for two signal models is also shown. The full line corresponds to a model with  $m(\tilde{t}_1) = 150$  GeV,  $m(\tilde{\chi}_1^{\pm}) = 120$  GeV and  $m(\tilde{\chi}_1^0) = 1$  GeV; the dashed line to a model with  $m(\tilde{t}_1) = 400$  GeV,  $m(\tilde{\chi}_1^{\pm}) = 250$  GeV and  $m(\tilde{\chi}_1^0) = 1$  GeV.

#### 6.4 Hadronic $m_{\rm T2}$ analysis

Top-quark pair and single-top (Wt-Channel) production contribute significantly to the background event yields in the SR for this analysis. Simulation shows that 49% of background events in the SR are from top-quark pair production and 37% are from Wt. The next most significant SM background contributions are those arising from fake or non-prompt leptons. The remainder of the background is composed of  $Z/\gamma^*$ +jets and WW events. The contributions from other diboson (WZ and ZZ),  $t\bar{t}V$  and Higgs processes are negligible, and are estimated using the MC simulation.

The CRs are defined for the combined  $t\bar{t}$  and Wt process, and  $Z/\gamma^*(\to ee, \mu\mu)$ +jets backgrounds (the  $Z/\gamma^*(\to \tau\tau)$ +jets contribution is fixed at the MC expectation). The contribution from Wt in the SR is dominated by its NLO contributions (which can be interpreted as top-pair production, followed by decay of one of the top-quarks). These CRs are referred to as CRX<sub>H</sub>, where X=T,Z for the  $(t\bar{t},Wt)$  and  $Z/\gamma^*(\to ee,\mu\mu)$ +jet backgrounds respectively. The validity of the combined estimate of the Wt and  $t\bar{t}$  backgrounds is tested using a validation region for the top-quark background (VRT<sub>H</sub>). The definitions of these regions are given in table 7, and their composition before and after the likelihood fit described in section 6.1 is given in table 8. Good agreement is found between data and SM prediction before and after the fit, leading to normalisations consistent with one:  $0.93\pm0.32$  for the  $(t\bar{t},Wt)$  and  $1.5\pm0.5$  for the  $Z/\gamma^*$ +jets backgrounds.

The signal contamination in  $CRZ_H$  is negligible, whilst in  $CRT_H$  it is of order 10% (16%) for models with a 300 GeV top squark and a 150 GeV (100 GeV) chargino, for neutralino masses below 100 GeV, which the region where H160 is sensitive. The signal contamination in  $VRT_H$  is much higher ( $\sim 30\%$ ) in the same mass-space.

**Table 7**. Definitions of the CRs and VR in the hadronic  $m_{\rm T2}$  analysis: CRT<sub>H</sub> (used to constrain  $t\bar{t}$  and Wt), CRZ<sub>H</sub> (used to constrain  $Z/\gamma^*+$ jets decays to ee and  $\mu\mu$ ) and VRT<sub>H</sub> (validation region for  $t\bar{t}$  and Wt).

Selection Variable	$\mathrm{CRT}_{\mathrm{H}}$	$\mathrm{CRZ}_{\mathrm{H}}$	$VRT_{H}$
Flavour	any	SF	any
$b ext{-jets}$	=1	=2	=2
leading lepton $p_{\rm T}$ [GeV]	< 60	> 60	> 60
$m_{\ell\ell}$ (SF events only) [GeV]	-	81101	< 81  or  > 101
$m_{\mathrm{T2}} \; [\mathrm{GeV}]$	< 90	< 90	< 90
$m_{\mathrm{T2}}^{b-\mathrm{jet}}$ [GeV]	> 160	> 160	> 160

Figure 6 shows the  $m_{\rm T2}^{b-{
m jet}}$  distribution for events with one b-jet (using the highest  $p_{\rm T}$  jet which is not a b-jet with the single b-jet in the calculation of  $m_{\rm T2}^{b-{
m jet}}$ ),  $m_{\rm T2} < 90$  GeV and leading lepton  $p_{\rm T} < 60$  GeV. The events with  $m_{\rm T2}^{b-{
m jet}} > 160$  GeV in the figure are those entering CRT<sub>H</sub>. The data are in agreement with the background expectation across the distribution.

Table 8. Background fit results for the two CRs and VR region in the hadronic  $m_{\rm T2}$  analysis. The nominal expectations from MC simulation are given for comparison for those backgrounds  $(t\bar{t}, Wt \text{ and } Z/\gamma^*(\to ee, \mu^+\mu^-)+\text{jets})$  production) which are normalised to data. Combined statistical and systematic uncertainties are given. Events with fake or non-prompt leptons are estimated with the data-driven technique described in section 6.2. The observed events and the total (constrained) background are the same in the CRs by construction; this is not the case for the VR, where the consistency between these event yields is the test of the background model. Uncertainties on the predicted background event yields are quoted as symmetric except where the negative error reaches down to zero predicted events, in which case the negative error is truncated.

Channel	$\mathrm{CRT}_{\mathrm{H}}$	$\mathrm{CRZ}_{\mathrm{H}}$	$VRT_H$
Observed events	315	156	112
Total (constrained) bkg events	$315\pm18$	$156 \pm 13$	$110 \pm 50$
Fit output, $t\bar{t}, Wt$ events	$256 \pm 27$	$4\pm4$	$70 \pm 40$
Fit output, $Z/\gamma^* \rightarrow ee, \mu\mu+{\rm jets}$ events	$0.9^{+1.1}_{-0.9}$	$147\pm13$	$20 \pm 8$
Total expected bkg events	$335 \pm 90$	$110 \pm 36$	$110 \pm 60$
Fit input, expected $t\bar{t}, Wt$ events	$280 \pm 90$	$5\pm5$	$80 \pm 60$
Fit input, expected $Z/\gamma^* \to ee, \mu\mu$ +jets events	$0.6^{+0.7}_{-0.6}$	$100 \pm 34$	$13.8 \pm 2.4$
Expected $WW$ events	$3_{-3}^{+4}$	$0.07^{+0.14}_{-0.07}$	$1^{+3}_{-1}$
Expected $t\bar{t}V$ events	$2.3 \pm 0.8$	$1.5 \pm 0.5$	$2.3 \pm 0.7$
Expected $WZ$ , $ZZ$ events	$0.40 \pm 0.16$	$0.06^{+0.32}_{-0.06}$	$0.10^{+0.15}_{-0.10}$
Expected $Z/\gamma^* \to \tau\tau$ +jets events	$23 \pm 17$	$0.14 \pm 0.09$	$2.15 \pm 0.28$
Expected events with fake and non-prompt leptons	$29.4 \pm 1.7$	$0.36 \pm 0.24$	$12.8 \pm 1.2$
Expected Higgs boson events	$0.35 \pm 0.05$	$2.06 \pm 0.30$	$0.50 \pm 0.06$

#### 6.5 Multivariate analysis

In this analysis, the dominant SM background processes are top-quark pair production and diboson production. The  $Z/\gamma^*+$ jets contribution, relevant only for the SF channel, is strongly suppressed by the BDTG requirement. The CRs are defined for  $t\bar{t}$  (table 9) in regions mutually exclusive to the SRs, using BDTG intervals much more populated with  $t\bar{t}$  events, while all other SM background with two isolated leptons are small and evaluated using MC simulation. The fake and non-prompt lepton background is estimated using the method described in section 6.2. In addition to the application of all non-BDTG SR cuts, the following selections are applied in the CRs:  $m_{\rm T2} > 90$  GeV and, in SF events,  $m_{\ell\ell}$  which must be less than 61 GeV or greater than 121 GeV. The composition before and after the likelihood fit is given in tables 10 and 11 for the DF and SF CRs, respectively. The corresponding CR for the DF (SF) SR labelled N is denoted CRT $_{\rm MN}^{\rm DF(SF)}$ . The normalisation factors derived in each CR for  $t\bar{t}$  are consistent within one standard deviation (1 $\sigma$ ) of the normalisation factor derived for  $t\bar{t}$  in the leptonic- $m_{\rm T2}$  analysis.

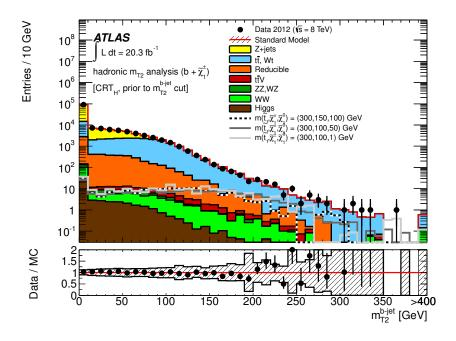


Figure 6. Distribution of  $m_{\mathrm{T2}}^{b\mathrm{-jet}}$  for events with 1  $b\mathrm{-jet}$  and all other CRT<sub>H</sub> cuts, except that on  $m_{\mathrm{T2}}^{b\mathrm{-jet}}$  itself. The contributions from all SM backgrounds are shown as a histogram stack; the bands represent the total uncertainty. The component labelled "Reducible" corresponds to the fake and non-prompt lepton background and is estimated from data as described in section 6.2; the other backgrounds are estimated from MC samples normalised to the luminosity of the data and their respective cross-sections. The expected distribution for three signal models is also shown. The dotted line corresponds to a model with  $m(\tilde{t}_1) = 300$  GeV,  $m(\tilde{\chi}_1^{\pm}) = 150$  GeV and  $m(\tilde{\chi}_1^0) = 100$  GeV; the full line corresponds to a model with  $m(\tilde{t}_1) = 300$  GeV,  $m(\tilde{\chi}_1^{\pm}) = 100$  GeV and  $m(\tilde{\chi}_1^0) = 50$  GeV; the dashed line to a model with  $m(\tilde{t}_1) = 300$  GeV,  $m(\tilde{\chi}_1^{\pm}) = 100$  GeV and  $m(\tilde{\chi}_1^0) = 1$  GeV. The last bin includes the histogram overflow.

Figure 7 shows the BDTG distributions for data and MC simulation in  $CRT_{M3}^{DF}$  and  $CRT_{M2}^{SF}$ . The data are in agreement with the background expectations. The expected distribution for the signal point which was used to train the corresponding SR is also shown on each plot  $m(\tilde{t}_1), m(\tilde{\chi}_1^0) = (300, 50)$  GeV.

The validity of the background estimate is tested using a set of VRs. Analogously to the CR, the corresponding VR for the DF (SF) SR labelled N is referred to as  $VRT_{MN}^{DF(SF)}$ . The definitions of these regions are given in table 12 and their composition before and after the likelihood fit is given in tables 13 and 14 for the DF and SF VRs, respectively.

The signal contamination in the CRs ranges from 1.5–30% (4.8–24%) in the DF (SF) CRs, whilst the contamination in the DF (SF) VRs ranges from 0.4–20% (0.9–13%).

**Table 9.** Definitions of the CRs for the MVA analysis: the name of each CR is given in the first column and these have a one-to-one correspondence with the equivalently named SR. The middle column lists all selection cuts made, whilst the final column gives the BDTG range.

Control Region	Event Variable Selection [GeV]	BDTG range
$\mathrm{CRT}_{\mathrm{M1}}^{\mathrm{DF}}$	C1, $m_{\rm T2} > 90$	[-1.00, -0.20]
$\mathrm{CRT^{DF}_{M2}}$	C1, $m_{\rm T2} > 90$	[-1.00, -0.30]
$\mathrm{CRT^{DF}_{M3}}$	C1, $m_{\rm T2} > 90$	[-1.00, 0.00]
$\mathrm{CRT}_{\mathrm{M4}}^{\mathrm{DF}}$	C2, $m_{\rm T2} > 90$	[-1.00, -0.70]
$\text{CRT}_{\text{M5}}^{\text{DF}}$	C4, $m_{\rm T2} > 90$	[-1.00, -0.50]
$\mathrm{CRT}^{\mathrm{SF}}_{\mathrm{M1}}$	C1, $m_{\text{T2}} > 90$ , $m_{\ell\ell} < 61$ or $m_{\ell\ell} > 121$	[-0.85, -0.75]
$\mathrm{CRT^{SF}_{M2}}$	C1, $m_{\text{T2}} > 90$ , $m_{\ell\ell} < 61$ or $m_{\ell\ell} > 121$	[-0.85, -0.20]
$\mathrm{CRT^{SF}_{M3}}$	C1, $m_{\text{T2}} > 90$ , $m_{\ell\ell} < 61$ or $m_{\ell\ell} > 121$	[-0.95, -0.80]
$CRT_{M4}^{SF}$	C3, $m_{\text{T2}} > 90$ , $m_{\ell\ell} < 61$ or $m_{\ell\ell} > 121$	[-0.98, -0.78]

Table 10. Background fit results for the DF CRs in the MVA analysis. The nominal expectations from MC simulation are given for comparison for  $t\bar{t}$ , which is normalised to data by the fit. Combined statistical and systematic uncertainties are given. Events with fake or non-prompt leptons are estimated with the data-driven technique described in section 6.2. The observed events and the total (constrained) background are the same in the CRs by construction. Uncertainties on the predicted background event yields are quoted as symmetric except where the negative error reaches down to zero predicted events, in which case the negative error is truncated.

Channel	$CRT_{M1}^{DF}$	$CRT_{M2}^{DF}$	$CRT_{M3}^{DF}$	$CRT_{M4}^{DF}$	$CRT_{M5}^{DF}$
Observed events	419	410	428	368	251
Total (constrained) bkg events	$419 \pm 20$	$410 \pm 20$	$428 \pm 21$	$368 \pm 19$	$251 \pm 16$
Fit output, $t\bar{t}$ events	$369 \pm 23$	$363 \pm 23$	$379 \pm 24$	$325 \pm 22$	$214 \pm 19$
Total expected bkg events	$430 \pm 70$	$420 \pm 60$	$440 \pm 70$	$380 \pm 60$	$260 \pm 50$
Fit input, expected $t\bar{t}$	$380 \pm 60$	$375 \pm 60$	$390 \pm 70$	$340 \pm 50$	$220 \pm 40$
Expected $t\bar{t}V$ events	$2.7 \pm 0.8$	$2.2 \pm 0.7$	$2.4 \pm 0.7$	$2.7 \pm 0.8$	$1.9 \pm 0.6$
Expected $Wt$ events	$20 \pm 5$	$19 \pm 5$	$20 \pm 5$	$16 \pm 5$	$15 \pm 4$
Expected WW events	$8^{+9}_{-8}$	$7^{+8}_{-7}$	$7^{+9}_{-7}$	$6^{+8}_{-6}$	$6^{+7}_{-6}$
Expected $ZW, ZZ$ events	$1.0 \pm 1.0$	0.0 + 1.0	$1.0 \pm 1.0$	$0.5^{+0.8}_{-0.5}$	$1.0 \pm 0.8$
Expected $Z/\gamma^* \to \ell\ell$ +jets events	$0.3^{+0.4}_{-0.3}$	$0.9_{-0.9}^{+0.35}$ $0.31_{-0.31}^{+0.35}$	$0.31^{+0.35}_{-0.31}$	$0.3^{+0.3}_{-0.3}$	$0.3^{+0.4}_{-0.3}$
Expected Higgs boson events	$0.26 \pm 0.10$	$0.24 \pm 0.10$	$0.26 \pm 0.10$	$0.12 \pm 0.05$	$0.19 \pm 0.10$
Expected events with fake and non-prompt leptons	$18\pm4$	$18\pm4$	$19\pm4$	$17\pm4$	$12.5\pm3.2$

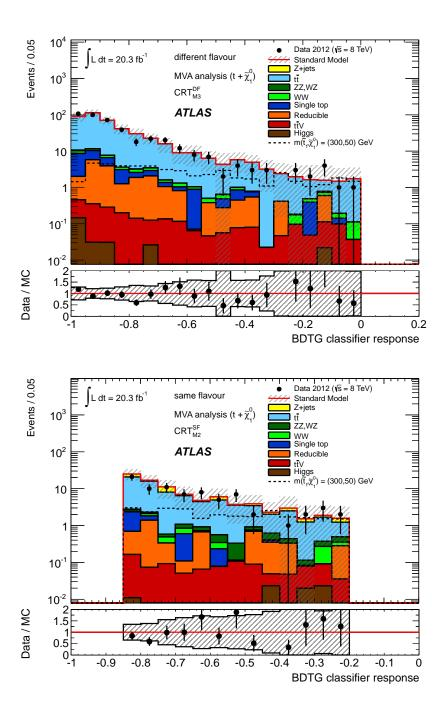


Figure 7. BDTG distributions of data and MC events in control regions  $CRT_{M3}^{DF}$  (top) and  $CRT_{M2}^{SF}$  (bottom). The contributions from all SM backgrounds are shown as a histogram stack. The bands represent the total uncertainty. The components labelled "Reducible" correspond to the fake and non-prompt lepton backgrounds and are estimated from data as described in section 6.2; the remaining backgrounds are estimated from MC samples normalised to the luminosity of the data. The expected distribution for the signal point which was used to train the corresponding SR is also shown on each plot (see text).

Table 11. Background fit results for the SF CRs in the MVA analysis. The nominal expectations from MC simulation are given for comparison for  $t\bar{t}$ , which is normalised to data by the fit. Combined statistical and systematic uncertainties are given. Events with fake or non-prompt leptons are estimated with the data-driven technique described in section 6.2. The observed events and the total (constrained) background are the same in the CRs by construction. Uncertainties on the predicted background event yields are quoted as symmetric except where the negative error reaches down to zero predicted events, in which case the negative error is truncated.

Channel	$CRT_{M1}^{SF}$	$CRT_{M2}^{SF}$	$CRT_{M3}^{SF}$	$CRT_{M4}^{SF}$
Observed events	99	79	133	27
Total (constrained) bkg events	$99 \pm 10$	$79 \pm 9$	$133 \pm 12$	$27 \pm 5$
Fit output, $t\bar{t}$ events	$82 \pm 12$	$55 \pm 14$	$101 \pm 16$	$14 \pm 8$
Total expected bkg events	$94 \pm 16$	$88 \pm 16$	$129 \pm 23$	$32 \pm 10$
Fit input, expected $t\bar{t}$	$77 \pm 13$	$65 \pm 9$	$95 \pm 20$	$19 \pm 7$
Expected $t\bar{t}V$ events	$0.98 \pm 0.31$	$0.95 \pm 0.31$	$1.4 \pm 0.4$	$0.70 \pm 0.23$
Expected $Wt$ events	$1.6\pm1.5$	$2.8\pm1.6$	$4.0\pm1.6$	$0.20^{+0.33}_{-0.20}$
Expected $WW$ events	$1.3^{+1.7}_{-1.3}$	$1.4^{+1.5}_{-1.4}$	$1.7^{+1.8}_{-1.7}$	$0.7^{+1.0}_{-0.7}$
Expected $ZW, ZZ$ events	$1.3 \pm 0.8$	$2.1 \pm 0.7$	$2.1 \pm 1.3$	$1.4 \pm 0.5$
Expected $Z/\gamma^* \to \ell\ell$ +jets events	$7\pm7$	$12 \pm 11$	$14 \pm 9$	$7 \pm 6$
Expected Higgs boson events	$0.06 \pm 0.06$	$0.08 \pm 0.05$	$0.12 \pm 0.05$	$0.04 \pm 0.04$
Expected events with fake and non-prompt leptons	$3.7\pm1.7$	$3.7\pm1.7$	$6.9 \pm 2.3$	$2.8\pm1.2$

**Table 12**. VRs for the MVA analysis. The name of each VR is given in the first column and these have a one-to-one correspondence with the equivalently named SR. The middle column lists all selection cuts made, whilst the final column gives the BDTG range.

Validation Region	Event Variable Selection [GeV]	BDTG range
$ m VRT^{DF}_{M1}$	C1, $80 < m_{\rm T2} < 90$	[-0.75, -0.13]
$ m VRT^{DF}_{M2}$	C1, $80 < m_{\rm T2} < 90$	[-0.75, -0.18]
$ m VRT^{DF}_{M3}$	C1, $80 < m_{\rm T2} < 90$	[-0.80, 0.19]
$ m VRT^{DF}_{M4}$	$C2, 80 < m_{T2} < 90$	[-0.98, -0.65]
$ m VRT^{DF}_{M5}$	C4, $80 < m_{\rm T2} < 90$	[-0.998, -0.33]
$ m VRT^{SF}_{M1}$	C1, $80 < m_{\text{T2}} < 90$ , $m_{\ell\ell} < 61$ or $m_{\ell\ell} > 121$	[-0.80, -0.66]
$ m VRT^{SF}_{M2}$	C1, $80 < m_{\text{T2}} < 90$ , $m_{\ell\ell} < 61$ or $m_{\ell\ell} > 121$	[-0.85, -0.11]
$ m VRT^{SF}_{M3}$	C1, $80 < m_{\text{T2}} < 90$ , $m_{\ell\ell} < 61$ or $m_{\ell\ell} > 121$	[-0.95, -0.77]
$ m VRT^{SF}_{M4}$	C3, $80 < m_{\text{T2}} < 90$ , $m_{\ell\ell} < 61$ or $m_{\ell\ell} > 121$	[-0.995, -0.76]

Table 13. Background fit results for the DF VRs in the MVA analysis. The nominal expectations from MC simulation are given for comparison for  $t\bar{t}$ , which is normalised to data. Combined statistical and systematic uncertainties are given. Events with fake or non-prompt leptons are estimated with the data-driven technique described in section 6.2. The observed events and the total (constrained) background are the same in the CRs by construction; this is not the case for the VRs, where the consistency between these event yields is the test of the background model. Entries marked - - indicate a negligible background contribution. Backgrounds which contribute negligibly to all VRs are not listed. Uncertainties on the predicted background event yields are quoted as symmetric except where the negative error reaches down to zero predicted events, in which case the negative error is truncated.

Channel	$VRT_{M1}^{DF}$	$VRT_{M2}^{DF}$	$VRT_{M3}^{DF}$	$VRT_{M4}^{DF}$	$VRT_{M5}^{DF}$
Observed events	149	57	30	40	47
Total bkg events	$144 \pm 24$	$59 \pm 8$	$30 \pm 6$	$43 \pm 9$	$41 \pm 10$
Fit output, $t\bar{t}$ events	$136 \pm 23$	$54 \pm 7$	$30 \pm 6$	$37 \pm 9$	$36 \pm 9$
Fit input, expected $t\bar{t}$	$141 \pm 20$	$56 \pm 10$	$30 \pm 8$	$39 \pm 10$	$37 \pm 7$
Expected $t\bar{t}V$ events	$0.64 \pm 0.21$	$0.34 \pm 0.13$	$0.32 \pm 0.14$	$0.50 \pm 0.17$	$0.39 \pm 0.14$
Expected $Wt$ events	$4.4 \pm 2.2$	$2.4 \pm 1.6$	$0.4^{+1.0}_{-0.4}$	$0.8^{+1.2}_{-0.8}$	$2.6 \pm 1.5$
Expected $WW$ events	$1.0_{-1.0}^{+1.6} \\ 0.09_{-0.09}^{+0.16}$	$0.5_{-0.5}^{+1.0} \\ 0.10_{-0.10}^{+0.16}$	$0.4 \pm 0.4$	$0.8_{-0.8}^{+1.2} \\ 0.9_{-0.9}^{+1.1} \\ 0.17_{-0.17}^{+0.21}$	$1.0^{+1.2}_{-1.0}$
Expected $ZW, ZZ$ events	$0.09^{+0.16}_{-0.09}$	$0.10^{+0.16}_{-0.10}$	$0.08^{+0.14}_{-0.08}$	$0.17^{+0.21}_{-0.17}$	$0.31 \pm 0.31$
Expected Higgs boson events	$0.03 \pm 0.03$		$0.01^{+0.02}_{-0.01}$	$0.03 \pm 0.03$	$0.02 \pm 0.02$
Expected events with fake and non-prompt leptons	$1.7\pm1.7$	$1.6\pm1.2$	$1.6 \pm 1.2$	$3.0\pm1.5$	$0.3^{+0.6}_{-0.3}$

Table 14. Background fit results for the SF VRs in the MVA analysis. The nominal expectations from MC simulation are given for comparison for  $t\bar{t}$ , which is normalised to data. Combined statistical and systematic uncertainties are given. Events with fake or non-prompt leptons are estimated with the data-driven technique described in section 6.2. The observed events and the total (constrained) background are the same in the CRs by construction; this is not the case for the VRs, where the consistency between these event yields is the test of the background models. Entries marked - indicate a negligible background contribution. Uncertainties on the predicted background event yields are quoted as symmetric except where the negative error reaches down to zero predicted events, in which case the negative error is truncated.

Channel	$\mathrm{VRT}_{\mathrm{M1}}^{\mathrm{SF}}$	$VRT_{M2}^{SF}$	$VRT_{M3}^{SF}$	$VRT_{M4}^{SF}$
Observed events	65	20	140	17
Total bkg events	$75 \pm 19$	$23 \pm 9$	$150 \pm 40$	$22 \pm 13$
Fit output, $t\bar{t}$ events	$69 \pm 19$	$19 \pm 10$	$130 \pm 40$	$17 \pm 13$
Fit input, expected $t\bar{t}$	$64 \pm 12$	$22 \pm 9$	$128 \pm 23$	$23 \pm 5$
Expected $t\bar{t}V$ events	$0.26 \pm 0.10$	$0.22\pm0.09$	$0.6 \pm 0.2$	$0.20\pm0.09$
Expected $Wt$ events	$2.0\pm1.1$	$1.4 \pm 0.9$	$6.4 \pm 2.3$	$1.6\pm1.0$
Expected $WW$ events	$0.9 \pm 0.6$	$0.3^{+0.5}_{-0.3}$	$2.1\pm1.7$	$0.4 \pm 0.4$
Expected $ZW, ZZ$ events	$0.19 \pm 0.14$	$0.07^{+0.18}_{-0.07}$	$0.39 \pm 0.19$	$0.12 \pm 0.12$
Expected $Z/\gamma^* \to \ell\ell$ +jets events	$0.4^{+0.6}_{-0.4}$	$0.7^{+0.9}_{-0.7}$	$0.9^{+1.0}_{-0.9}$	$0.3^{+0.4}_{-0.3}$
Expected Higgs boson events			$0.02 \pm 0.02$	
Expected events with fake and non-prompt leptons	$2.8\pm1.3$	$0.8 \pm 0.8$	$3.2\pm1.9$	$1.7\pm1.0$

#### 7 Systematic uncertainties

Various systematic uncertainties affecting the predicted background rates in the signal regions are considered. Such uncertainties are either used directly in the evaluation of the predicted background in the SRs when this is taken directly from MC simulation, or to compute the uncertainty on the background fit.

The dominant detector-related systematic uncertainties considered in the analyses are:

- Jet energy scale and resolution. The uncertainty on the jet energy scale (JES) was derived using a combination of MC simulations and data [76], taking into account the dependence on  $p_{\rm T}$ ,  $\eta$ , jet flavour and number of primary vertices. The components of the JES uncertainty are varied by  $\pm 1\sigma$  in the MC simulations and propagated to the expected event yield. Uncertainties related to the jet energy resolution (JER) are obtained with in situ measurements of the jet response balance in dijet events [91]. Their impact on the event yield is estimated by applying an additional smearing to the jet transverse momenta in the MC simulations. The JES and JER variations applied to jets are also propagated to the  $E_{\rm T}^{\rm miss}$ .
- Clusters in the calorimeter energy scale, resolution and pile-up modelling. The uncertainties related to the contribution to  $E_{\rm T}^{\rm miss}$  from the energy scale and resolution of clusters in the calorimeter not associated to electrons, muons or jets (including low momentum (7 <  $p_{\rm T}$  < 20 GeV) jets), as well as the uncertainty due to the modelling of pile-up were evaluated.
- b-tagging (where applicable). The b-tagging uncertainty is evaluated by varying the p<sub>T</sub>- and flavour-dependent correction factors applied to each jet in the simulation within a range that reflects the systematic uncertainty on the measured tagging efficiency and rejection rates. The relative impact of this uncertainty on the final event yield is dominated by the uncertainty on the b-tagging efficiency.
- Fake and non-prompt lepton background uncertainties. The uncertainty on the fake and non-prompt lepton background arises from the limited size of the control samples used to measure the probabilities for loose leptons to pass the tight selections, the comparison of results obtained with probabilities computed with alternative control samples, and from the number of events in the loose and tight event samples.

The remaining detector-related systematic uncertainties, such as those on lepton reconstruction efficiency and on the modelling of the trigger, are of the order of a few percent. A 2.8% uncertainty on the luminosity determination was measured using techniques similar to that of Ref. [70] from a calibration of the luminosity scale derived from beam-separation scans performed in November 2012, and it is included for all signal and background MC simulations.

Various theoretical uncertainties are considered in the MC modelling of the major SM backgrounds. In the case of top-quark contributions, the predictions of MC@NLO-4.06 are

compared with POWHEG interfaced to HERWIG to estimate the uncertainty due to the choice of generator, while the difference in the yields obtained from POWHEG interfaced to PYTHIA and POWHEG interfaced to HERWIG is taken as the systematic uncertainty on parton showering, and the predictions of dedicated ACERMC-3.8 samples generated with different tuning parameters are compared to give the uncertainty related to the amount of ISR/FSR.

At next-to-leading order, contributions with an additional bottom quark in the final state lead to ambiguities in the distinction between the Wt process  $(gb \to Wt)$  and top-quark pair production. In the hadronic  $m_{\rm T2}$  analysis this becomes significant as the SR is a region of phase space where these ambiguities are important. All the Wt samples, generated using MC@NLO-4.06 and POWHEG-1.0, use the diagram removal [92] scheme. ACERMC-3.8 is used to generate a leading-order (LO) prediction of the WWb and  $WWb\bar{b}$  final state (which includes both  $t\bar{t}$  and Wt single-top processes); the predictions of these ACERMC-3.8 samples and MC@NLO-4.06 are then compared in order to assess the uncertainty on the background estimate from this interference.

The uncertainties on diboson production are evaluated by comparing the predictions of POWHEG-1.0 and SHERPA-1.4.1, and the uncertainties on  $Z/\gamma^*$ +jets production are evaluated by comparing the predictions of SHERPA-1.4.1 and ALPGEN-2.14. The former comparison includes the impact of choice of parton showering scheme.

The impact of the evaluated systematic uncertainties on the different SRs presented are shown in tables 15, 16 and 17. These tables quote, for each SR, the percentage of the total systematic uncertainty on the background yield which is attributed to each source. Since these uncertainties are correlated, there is no requirement for these to sum in quadrature to 100%. These correlations are particularly strong in H160, where there are strong cancellations between the  $t\bar{t}$  and Wt normalisation and the top-quark generator systematic uncertainties. The uncertainty on the WZ/ZZ normalisation (where appropriate) has comparable statistical and systematic components, whilst the  $t\bar{t}$  ( $t\bar{t}$ , Wt) and WW normalisation uncertainties are dominated by systematic effects.

Systematic uncertainties are also taken into account for expected signal yields. The uncertainty on the signal cross-sections is calculated with an envelope of cross-section predictions which is defined using the 68% CL ranges of the CTEQ [39] (including the  $\alpha_s$  uncertainty) and MSTW [55] PDF sets, together with variations of the factorisation and renormalisation scales by factors of two or one half. The nominal cross-section value is taken to be the midpoint of the envelope and the uncertainty assigned is half the full width of the envelope, using the procedure described in ref. [43]. The typical cross-section uncertainty is 15% for the top-squark signal. Uncertainties on signal shape related to the generation of the SUSY samples are determined using additional samples with modified parameters. This includes uncertainties on the modelling of ISR and FSR, the choice of renormalisation/factorisation scales, and the parton-shower matching scale settings. These uncertainties are relevant only in the case of small  $\Delta m(\tilde{t}_1, \tilde{\chi}_1^{\pm})$  for the  $\tilde{t}_1 \to b + \tilde{\chi}_1^{\pm}$  decay mode or when  $m(\tilde{t}_1) \simeq m(t) + m(\tilde{\chi}_1^0)$  for the  $\tilde{t}_1 \to b + \tilde{\chi}_1^{\pm}$  decay mode. They have an impact of up to 10% (20%) on the acceptance in the  $\tilde{t}_1 \to b + \tilde{\chi}_1^{\pm}$  ( $\tilde{t}_1 \to b + \tilde{\chi}_1^{\pm}$ ) case depending on the SR, but yield negligible effects on

Table 15. Summary of the systematic uncertainties on the background estimates for the two  $m_{T2}$ -based analyses. The size of each uncertainty is quoted as a percent of the total uncertainty. Note that the individual uncertainties can be correlated, and thus do not necessarily sum in quadrature to 100%.

	L90	L100	L110	L120	H160
Background	$300 \pm 50$	$5.2 \pm 2.2$	$9.3 \pm 3.5$	$19 \pm 9$	$26 \pm 6$
Uncertainty Breakdown (%):					
JES	2	12	3	2	49
JER	46	47	1	9	67
Cluster energy scale and resolution	44	30	11	4	4
Pile-up	42	22	19	12	10
b-tagging	-	-	-	-	19
Diboson generator	18	23	40	92	7
Top-quark generator	44	52	73	4	19
Top-quark decay: ISR/FSR	19	27	1	8	16
Top-quark decay: parton shower	17	20	21	5	33
$t\bar{t},Wt$ interference	-	-	-	-	70
Simulation statistics	15	31	29	15	40
Fake and non-prompt leptons	3	0	1	1	4
$tar{t}$ normalisation	30	13	8	1	-
$t\bar{t},Wt$ normalisation	-	-	-	-	125
WW normalisation	32	8	18	25	-
WZ, ZZ normalisation	5	2	5	9	-
$Z/\gamma^* \rightarrow ee, \mu\mu+{\rm jets}$ normalisation	-	-	-	-	1.5

the sensitivity.

#### 8 Results and interpretation

Tables 18 to 21 report the background yields (before and after the background-only likelihood fit) and the observed numbers of events in the various SRs. In each, agreement is found between the SM prediction and the data, within uncertainties. In all tables the quoted uncertainty includes all the sources of statistical and systematic uncertainty considered (see section 7).

The agreement between the SM prediction and the data is tested separately for the SF and DF populations in L90 (the SR with the highest predicted background yield) as an additional check. Results of this check are consistent with the inclusive result in both the SF (123 observed and  $136 \pm 19$  expected events) and DF (151 observed and  $164 \pm 31$  expected events) samples, with the background composition being dominated by the flavour symmetric

**Table 16**. Summary of the systematic uncertainties on the background estimates for the MVA analysis DF signal regions. The size of each uncertainty is quoted as a percent of the total uncertainty. Note that the individual uncertainties can be correlated, and thus do not necessarily sum in quadrature to 100%.

	$\mathrm{M1^{DF}}$	$\mathrm{M2^{DF}}$	$M3^{DF}$	${ m M4^{DF}}$	$\mathrm{M5^{DF}}$
Background	$5.8 \pm 1.9$	$13 \pm 4$	$5.1 \pm 2.0$	$1.3 \pm 1.0$	$1.0\pm0.5$
Uncertainty Breakdown (%):					
JES	7	28	6	10	4
JER	12	37	29	14	25
Cluster energy scale and resolution	31	42	33	30	11
Pile-up	25	35	14	-	13
Diboson generator	26	27	44	47	23
Top-quark generator	100	87	75	56	51
Top-quark decay: ISR/FSR	27	45	34	39	15
Top-quark decay: parton shower	35	1	33	5	15
Simulation statistics	40	32	39	30	44
Fake and non-prompt leptons	15	8	15	27	66
$t\bar{t}$ normalisation	47	48	30	10	11

 $t\bar{t}$  and WW backgrounds. Small differences in the background composition arise from the WZ and ZZ backgrounds, which account for 8% of the total background SF events and < 1% of the total background DF events. Other minor differences are a result of the fake and non-prompt lepton background which accounts for 6% of the DF background but only 2% of the SF background.  $Z\gamma^* \to \ell\ell$  events contribute only to the SF channel, and are 2% of the total background event yield.

Figures 8 to 10 illustrate the distribution of  $m_{\rm T2}$  in the different SRs of the leptonic  $m_{\rm T2}$  analysis, prior to any cut on  $m_{\rm T2}$ , after the background fit. In this figure, the events are separated into DF and SF lepton pairs, illustrating the similarity of the background composition between the two populations (and the negligible size of  $Z/\gamma^*$ +jets in the SRs themselves). Figure 11 illustrates the distribution of  $m_{\rm T2}^{b-\rm jet}$  in SR H160, prior to any cut on  $m_{\rm T2}^{b-\rm jet}$ , after the background fit. Figure 12 illustrates the BDTG distribution, prior to any cut on BDTG and after the background fit, for the DF and SF channels of the MVA analysis as obtained from the trainings which used the point  $(m(\tilde{t}), m(\tilde{\chi}_1^0)) = (300, 50)$  GeV and  $(m(\tilde{t}), m(\tilde{\chi}_1^0)) = (300, 100)$  GeV, respectively.

**Table 17**. Summary of the systematic uncertainties on the background estimates for the MVA analysis SF signal regions. The size of each uncertainty is quoted as a percent of the total uncertainty. Note that the individual uncertainties can be correlated, and thus do not necessarily sum in quadrature to 100%.

	$\mathrm{M1^{SF}}$	$ m M2^{SF}$	$\mathrm{M3^{SF}}$	$\mathrm{M4^{SF}}$
Background	$7.6 \pm 2.2$	$9.5 \pm 2.1$	$1.1 \pm 0.7$	$2.5 \pm 1.0$
Uncertainty Breakdown (%):				
JES	12	12	21	13
JER	48	36	53	26
Cluster energy scale and resolution	21	23	23	15
Pile-up	21	32	21	14
Diboson generator	6	13	5	2
Top-quark generator	71	50	42	26
Top-quark decay: ISR/FSR	25	24	12	17
Top-quark decay: parton shower	16	14	21	13
Simulation statistics	48	38	44	37
Fake and non-prompt leptons	19	38	36	6
$tar{t}$ normalisation	75	55	27	37

Table 18. Number of events and composition in the leptonic  $m_{\rm T2}$  SRs for an integrated luminosity of 20.3 fb<sup>-1</sup>. The nominal expectations from MC simulation are given for comparison for those backgrounds that are normalised to data. Combined statistical and systematic uncertainties are given. Events with fake or non-prompt leptons are estimated with the data-driven technique described in section 6.2. Entries marked - - indicate a negligible background contribution. Uncertainties on the predicted background event yields are quoted as symmetric except where the negative error reaches down to zero predicted events, in which case the negative error is truncated.

Channel	L90	L100	L110	L120
Observed events	274	3	8	18
Total bkg events	$300 \pm 50$	$5.2 \pm 2.2$	$9.3 \pm 3.5$	$19 \pm 9$
Fit output, $t\bar{t}$ events	$172 \pm 33$	$3.5 \pm 2.1$	$3.4 \pm 2.9$	$1.1 \pm 1.1$
Fit output, WW events	$78 \pm 20$	$1.0 \pm 0.5$	$3.2\pm1.4$	$12 \pm 7$
Fit output, $WZ$ , $ZZ$ events	$11.6 \pm 2.4$	$0.22^{+0.26}_{-0.22}$	$0.9 \pm 0.5$	$4.1 \pm 2.1$
Fit input, expected $t\bar{t}$ events	$190 \pm 40$	$3.9 \pm 2.4$	$3.7 \pm 3.2$	$1.2 \pm 1.2$
Fit input, expected $WW$ events	$62 \pm 9$	$0.75 \pm 0.38$	$3\pm1$	$9 \pm 5$
Fit input, expected $WZ$ , $ZZ$ events	$13.6 \pm 2.4$	$0.26^{+0.31}_{-0.26}$	$1.1\pm0.6$	$4.8 \pm 2.5$
Expected $Z/\gamma^* \to \ell\ell$ events	$2.8 \pm 1.4$	$0.14^{+0.14}_{-0.14}$	$0.09^{+0.14}_{-0.09}$	$0.07^{+0.09}_{-0.07}$
Expected $t\bar{t}V$ events	$1.8 \pm 0.6$	$0.35 \pm 0.14$	$0.62 \pm 0.21$	$0.51 \pm 0.18$
Expected $Wt$ events	$21 \pm 7$	$0.00^{+0.19}_{-0.00}$		$0.35^{+0.39}_{-0.35}$
Expected Higgs boson events	$0.65 \pm 0.22$	$0.02^{+0.02}_{-0.02}$	$0.03 \pm 0.03$	$0.31 \pm 0.12$
Expected events with fake and non-prompt leptons	$13.0 \pm 3.5$		$1.0\pm0.6$	$1.1\pm0.8$

Table 19. Number of events and composition in SR H160 for an integrated luminosity of 20.3 fb<sup>-1</sup> in the hadronic  $m_{\rm T2}$  analysis. The nominal expectations from MC simulation are given for comparison for those backgrounds  $(t\bar{t},Wt$  and  $Z/\gamma^*(\to ee,\mu^+\mu^-)$ +jets production) that are normalised to data. Combined statistical and systematic uncertainties are given. Events with fake or non-prompt leptons are estimated with the data-driven technique described in section 6.2.. Uncertainties on the predicted background event yields are quoted as symmetric except where the negative error reaches down to zero predicted events, in which case the negative error is truncated.

Channel	H160
Observed events	33
Total bkg events	$26 \pm 6$
Fit output, $t\bar{t},Wt$ events	$22\pm 5$
Fit output, $Z/\gamma^* \to ee, \mu\mu$ +jets events	$0.2^{+1.8}_{-0.2}$
Fit input, expected $t\bar{t},Wt$ events	$24\pm7$
Fit input, expected $Z/\gamma^* \to ee, \mu\mu$ +jets events	$0.2^{+1.2}_{-0.2}$
Expected WW events	$0.00^{+0.35}_{-0.00}$
Expected $t\bar{t}V$ events	$0.47 \pm 0.16$
Expected $WZ$ , $ZZ$ events	$0.11 \pm 0.11$
Expected $Z/\gamma^* \to \tau\tau + \text{jets}$ events	$0.86 \pm 0.15$
Expected events with fake and non-prompt leptons	$2.5 \pm 0.4$
Expected Higgs boson events	$0.08 \pm 0.02$

Table 20. Number of events and composition of the DF signal regions for an integrated luminosity of  $20.3~{\rm fb^{-1}}$  in the MVA analysis. Nominal MC simulation expectation is given for comparison for the background  $(t\bar{t})$  that is normalised to data. Combined statistical and systematic uncertainties are given. Events with fake or non-prompt leptons are estimated with the data-driven technique described in section 6.3. Entries marked - - indicate a negligible background contribution. Backgrounds which contribute negligibly to all SRs are not listed. Uncertainties on the predicted background event yields are quoted as symmetric except where the negative error reaches down to zero predicted events, in which case the negative error is truncated.

Channel	$\mathrm{M1^{DF}}$	$\mathrm{M2^{DF}}$	${ m M3^{DF}}$	$\mathrm{M4^{DF}}$	$\mathrm{M5^{DF}}$
Observed events	9	11	5	3	1
Total bkg events	$5.8 \pm 1.9$	$13 \pm 4$	$5.1 \pm 2.0$	$1.3 \pm 1.0$	$1.0 \pm 0.5$
Fit output, $t\bar{t}$ events	$5.0 \pm 1.9$	$11 \pm 4$	$3.1 \pm 1.7$	$0.6^{+0.8}_{-0.6}$	$0.29^{+0.35}_{-0.29}$
Fit input, expected $t\bar{t}$	$5.2 \pm 2.6$	$11 \pm 5$	$3.2 \pm 2.1$	$0.6^{+0.8}_{-0.6}$	$0.3^{+0.4}_{-0.3}$
Expected $t\bar{t}V$ events	$0.43 \pm 0.15$	$0.83 \pm 0.27$	$0.73 \pm 0.24$	$0.38 \pm 0.13$	$0.23 \pm 0.09$
Expected $Wt$ events	$0.00^{+0.09}_{-0.00}$	$0.9 \pm 0.7$	$0.4 \pm 0.4$		
Expected $WW$ events	$0.3^{+0.5}_{-0.3}$	$0.7^{+1.1}_{-0.7}$	$0.8^{+0.9}_{-0.8}$	$0.3^{+0.5}_{-0.3}$	$0.49 \pm 0.19$
Expected $ZW, ZZ$ events	$0.05^{+0.06}_{-0.05}$	$0.11 \pm 0.10$	$0.10^{+0.12}_{-0.10}$	$0.05^{+0.07}_{-0.05}$	$0.03 \pm 0.03$
Expected events with fake and non-prompt leptons	$0.3^{+0.5}_{-0.3}$ $0.05^{+0.06}_{-0.05}$ $0.00^{+0.29}_{-0.00}$	$0.00^{+0.33}_{-0.00}$	$\begin{array}{c} 0.8^{+0.9}_{-0.8} \\ 0.10^{+0.12}_{-0.10} \\ 0.00^{+0.30}_{-0.00} \end{array}$	$0.3_{-0.3}^{+0.5} \\ 0.05_{-0.05}^{+0.07} \\ 0.00_{-0.00}^{+0.27}$	$0.00^{+0.35}_{-0.00}$

Table 21. Number of events and composition of the SF signal regions for an integrated luminosity of  $20.3 \text{ fb}^{-1}$  in the MVA analysis. Nominal MC simulation expectation is given for comparison for the background  $(t\bar{t})$  that is normalised to data. Combined statistical and systematic uncertainties are given. Events with fake or non-prompt leptons are estimated with the data-driven technique described in section 6.3. Entries marked - - indicate a negligible background contribution. Backgrounds which contribute negligibly to all SRs are not listed. Uncertainties on the predicted background event yields are quoted as symmetric except where the negative error reaches down to zero predicted events, in which case the negative error is truncated.

Channel	$\mathrm{M1^{SF}}$	$\mathrm{M2^{SF}}$	$M3^{SF}$	$\mathrm{M4^{SF}}$
Observed events	6	9	0	5
Total bkg events	$7.6 \pm 2.2$	$9.5 \pm 2.1$	$1.1 \pm 0.7$	$2.5 \pm 1.0$
Fit output, $t\bar{t}$ events	$7.1 \pm 2.2$	$3.8 \pm 1.6$	$0.7 \pm 0.7$	$0.6 \pm 0.5$
Fit input, expected $t\bar{t}$	$6.6 \pm 2.2$	$4.4 \pm 1.8$	$0.7 \pm 0.7$	$0.7 \pm 0.6$
Expected $t\bar{t}V$ events	$0.07 \pm 0.03$	$0.50 \pm 0.17$	$0.06 \pm 0.04$	$0.17 \pm 0.10$
Expected $Wt$ events	$0.02^{+0.08}_{-0.02}$	$0.02^{+0.20}_{-0.02}$		
Expected $WW$ events	$0.08^{+0.14}_{-0.08}$	$0.18^{+0.30}_{-0.18}$	$0.00^{+0.04}_{-0.00}$	$0.06^{+0.07}_{-0.06}$
Expected $ZW, ZZ$ events	$0.03^{+0.05}_{-0.03}$	$2.3 \pm 0.5$	$0.08^{+0.15}_{-0.08}$	$1.2 \pm 0.9$
Expected $Z/\gamma^* \to \ell\ell$ +jets events	$0.02^{+0.03}_{-0.02}$	$1.4^{+1.6}_{-1.4}$		$0.5^{+0.6}_{-0.5}$
Expected events with fake and non-prompt leptons	$0.3^{+0.4}_{-0.3}$	$1.1 \pm 0.8$	$0.25^{+0.26}_{-0.25}$	$0.00^{+0.06}_{-0.00}$

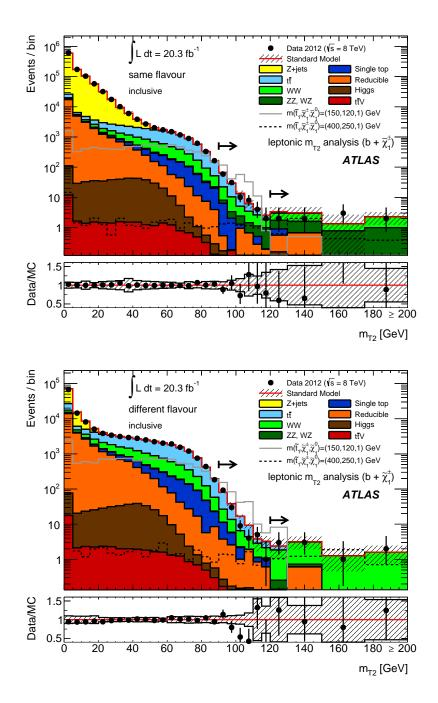


Figure 8. Distribution of  $m_{\rm T2}$  for events passing all the signal candidate selection requirements, except that on  $m_{\rm T2}$  of the L90 and L120 selections, for SF (top) and DF (bottom) events. The contributions from all SM backgrounds are shown as a histogram stack; the bands represent the total uncertainty. The components labelled "Reducible" correspond to the fake and non-prompt lepton backgrounds and are estimated from data as described in section 6.2; the other backgrounds are estimated from MC simulation with normalisations measured in control regions described in section 6.3 for  $t\bar{t}$  and diboson backgrounds. The expected distribution for two signal models is also shown. The full line corresponds to a model with  $m(\tilde{t}_1) = 150$  GeV,  $m(\tilde{\chi}_1^{\pm}) = 120$  GeV and  $m(\tilde{\chi}_1^0) = 1$  GeV; the dashed line to a model with  $m(\tilde{t}_1) = 400$  GeV,  $m(\tilde{\chi}_1^{\pm}) = 250$  GeV and  $m(\tilde{\chi}_1^0) = 1$  GeV. The arrows mark the cut values used to define the SRs.

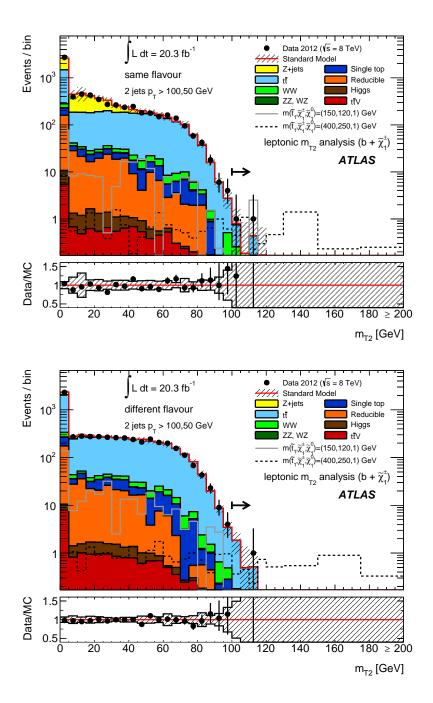


Figure 9. Distribution of  $m_{\rm T2}$  for events passing all the signal candidate selection requirements, except that on  $m_{\rm T2}$  of the L100 selection, for SF (top) and DF (bottom) events. The contributions from all SM backgrounds are shown as a histogram stack; the bands represent the total uncertainty. The components labelled "Reducible" correspond to the fake and non-prompt lepton backgrounds and are estimated from data as described in section 6.2; the other backgrounds are estimated from MC simulation with normalisations measured in control regions described in section 6.3 for  $t\bar{t}$  and diboson backgrounds. The expected distribution for two signal models is also shown. The full line corresponds to a model with  $m(\tilde{t}_1) = 150$  GeV,  $m(\tilde{\chi}_1^{\pm}) = 120$  GeV and  $m(\tilde{\chi}_1^0) = 1$  GeV; the dashed line to a model with  $m(\tilde{t}_1) = 400$  GeV,  $m(\tilde{\chi}_1^{\pm}) = 250$  GeV and  $m(\tilde{\chi}_1^0) = 1$  GeV. The arrows mark the cut values used to define the SRs.

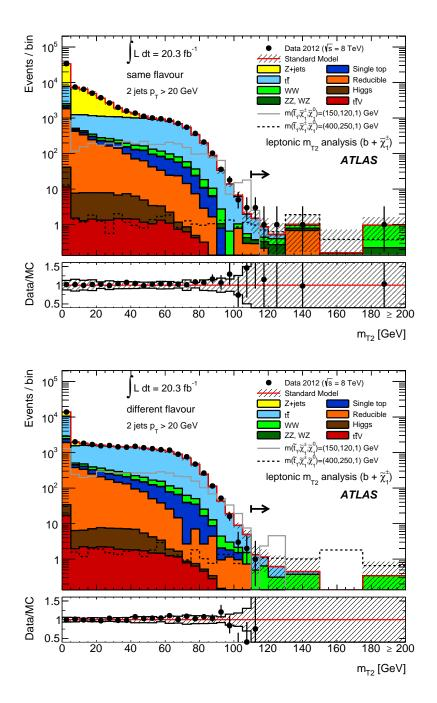


Figure 10. Distribution of  $m_{\rm T2}$  for events passing all the signal candidate selection requirements, except that on  $m_{\rm T2}$  of the L110 selection, for SF (top) and DF (bottom) events. The contributions from all SM backgrounds are shown as a histogram stack; the bands represent the total uncertainty. The components labelled "Reducible" correspond to the fake and non-prompt lepton backgrounds and are estimated from data as described in section 6.2; the other backgrounds are estimated from MC simulation with normalisations measured in control regions described in section 6.3 for  $t\bar{t}$  and diboson backgrounds. The expected distribution for two signal models is also shown. The full line corresponds to a model with  $m(\tilde{t}_1) = 150$  GeV,  $m(\tilde{\chi}_1^{\pm}) = 120$  GeV and  $m(\tilde{\chi}_1^0) = 1$  GeV; the dashed line to a model with  $m(\tilde{t}_1) = 400$  GeV,  $m(\tilde{\chi}_1^{\pm}) = 250$  GeV and  $m(\tilde{\chi}_1^0) = 1$  GeV. The arrows mark the cut values used to define the SRs.

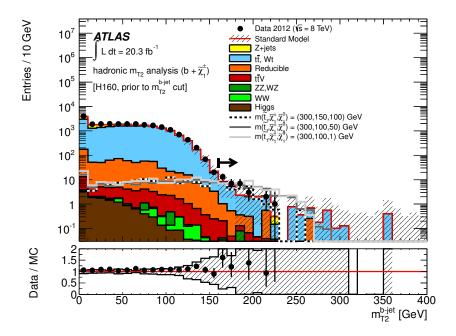


Figure 11. Distribution of  $m_{\mathrm{T2}}^{b\mathrm{-jet}}$  for events with two  $b\mathrm{-jets}$  and all other H160 cuts, minus that on  $m_{\mathrm{T2}}^{b\mathrm{-jet}}$  itself. The contributions from all SM backgrounds are shown as a histogram stack; the bands represent the total uncertainty. The component labelled "Reducible" represents the fake and non-prompt lepton background and is estimated from data as described in section 6.2 and the combined  $t\bar{t}$  and Wt component is shown renormalised after the background fit; the other backgrounds are estimated from MC samples normalised to the luminosity of the data and their respective cross-sections. The expected distribution for three signal models is also shown. The dotted line corresponds to a model with  $m(\tilde{t}_1) = 300 \text{ GeV}$ ,  $m(\tilde{\chi}_1^{\pm}) = 150 \text{ GeV}$  and  $m(\tilde{\chi}_1^0) = 100 \text{ GeV}$ ; the full line corresponds to a model with  $m(\tilde{t}_1) = 300 \text{ GeV}$ ,  $m(\tilde{\chi}_1^{\pm}) = 100 \text{ GeV}$  and  $m(\tilde{\chi}_1^0) = 50 \text{ GeV}$ ; the dashed line to a model with  $m(\tilde{t}_1) = 300 \text{ GeV}$ ,  $m(\tilde{\chi}_1^{\pm}) = 100 \text{ GeV}$  and  $m(\tilde{\chi}_1^0) = 1 \text{ GeV}$ . The arrow marks the cut value used to define the SR.

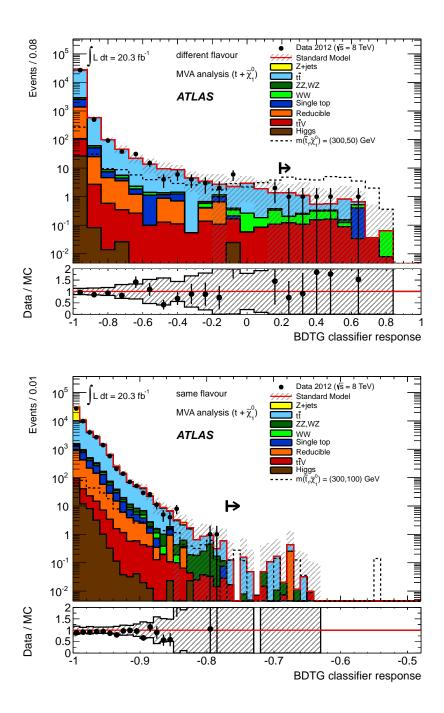


Figure 12. BDTG distribution after all selection requirements, except the cut on the BDTG itself, after the background fit and for the DF (top) and SF (bottom) channels, as obtained from the trainings which used the point  $(m(\tilde{t}_1), m(\tilde{\chi}_1^0)) = (300, 50)$  GeV and  $(m(\tilde{t}_1), m(\tilde{\chi}_1^0)) = (300, 100)$  GeV, respectively. The contributions from all SM backgrounds are shown as a histogram stack. The components labelled "Reducible" correspond to the fake and non-prompt lepton backgrounds and are estimated from data as described in section 6.2; the remaining backgrounds are estimated from MC samples normalised to the luminosity of the data. The reference signal points used in the training of each channel are also shown. The bands represent the total uncertainty. The arrows mark the cut values used to define the SRs: M3<sup>DF</sup> (top) and M3<sup>SF</sup> (bottom).

Upper limits at 95% CL on the number of beyond-the-SM (BSM) events for each SR are derived using the  $CL_s$  likelihood ratio prescription as described in ref. [93] and neglecting any possible contamination in the control regions. Normalising these by the integrated luminosity of the data sample, they can be interpreted as upper limits on the visible BSM cross-section,  $\sigma_{\text{vis}} = \sigma \times \epsilon \times \mathcal{A}$ , where  $\sigma$  is the production cross-section for the BSM signal,  $\mathcal{A}$  is the acceptance defined by the fraction of events passing the geometric and kinematic selections at particle level, and  $\epsilon$  is the detector reconstruction, identification and trigger efficiency (see appendix A). Table 22 summarises, for each SR, the estimated SM background yield, the observed numbers of events, and the expected and observed upper limits on event yields from a BSM signal and on  $\sigma_{\text{vis}}$ .

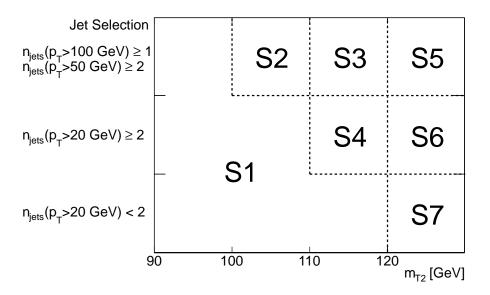
Table 22. Left to right: Expected background, observed events, and 95% CL expected (observed) upper limits on the number of BSM events  $(S_{\text{exp.(obs.)}}^{95})$  and the visible cross-section  $(\langle \mathcal{A}\epsilon\sigma\rangle_{\text{exp.(obs.)}}^{95})$ . For each SR the numbers are calculated using toy MC pseudo-experiments. The equivalent limits on the visible cross-section calculated using an asymptotic method [88] are given inside the square brackets.

Signal Region	Background	Observation	$S_{\text{exp.(obs.)}}^{95}$	$\sigma_{ m vis}$ [fb]
L90	$300 \pm 50$	274	85 (74)	4.2 (3.6) [4.3 (3.7)]
L100	$5.2 \pm 2.2$	3	6.4(5.6)	$0.32 \ (0.28) \ [0.30 \ (0.24)]$
L110	$9.3 \pm 3.5$	8	9.4(9.0)	$0.46 \ (0.44) \ [0.45 \ (0.42)]$
L120	$19 \pm 9$	18	17 (17)	$0.89 \ (0.86) \ [0.85 \ (0.82)]$
H160	$26 \pm 6$	33	17 (22)	0.85 (1.1) [0.83 (1.1)]
$\mathrm{M1^{DF}}$	$5.8 \pm 1.9$	9	7.7(9.7)	$0.38 \ (0.48) \ [0.37 \ (0.44)]$
$ m M2^{DF}$	$13 \pm 4$	11	10.5 (9.4)	$0.52 \ (0.46) \ [0.51 \ (0.45)]$
$\mathrm{M3^{DF}}$	$5.1 \pm 2.0$	5	7.1(7.1)	$0.35 \ (0.35) \ [0.33 \ (0.33)]$
$ m M4^{DF}$	$1.3 \pm 1.0$	3	4.5 (6.5)	$0.22 \ (0.32) \ [0.22 \ (0.31)]$
$ m M5^{DF}$	$1.0 \pm 0.5$	1	3.7(3.7)	$0.18 \ (0.18) \ [0.18 \ (0.17)]$
$ m M1^{SF}$	$7.6 \pm 2.2$	6	7.6(6.7)	$0.37 \ (0.33) \ [0.37 \ (0.32)]$
$ m M2^{SF}$	$9.5 \pm 2.1$	9	8.4 (8.2)	$0.41 \ (0.40) \ [0.41 \ (0.39)]$
$\mathrm{M3^{SF}}$	$1.1 \pm 0.7$	0	3.1(3.1)	$0.15 \ (0.15) \ [0.15 \ (0.11)]$
$ m M4^{SF}$	$2.5 \pm 1.0$	5	5.2 (8.0)	$0.26 \ (0.39) \ [0.26 \ (0.38)]$

The results obtained are used to derive limits on the mass of a pair-produced top squark  $\tilde{t}_1$  decaying with 100% BR into the lightest chargino and a *b*-quark (for the leptonic and hadronic  $m_{\rm T2}$  analyses), an off-shell *t*-quark and the lightest neutralino (for the leptonic  $m_{\rm T2}$  analyses) or an on-shell top quark and the lightest neutralino (for the MVA).

The inclusive SRs in the leptonic  $m_{\rm T2}$  analysis were designed to maximise the discovery potential of the analysis. In the absence of any excess, a set of statistically exclusive SR can be defined in order to maximise the exclusion power of the search. Thus, in order to

allow a statistical combination of the leptonic  $m_{\rm T2}$  SRs and maximise this potential, a set of seven statistically independent SRs is defined in the (jet selections,  $m_{\rm T2}$ ) plane, as shown in figure 13. These SRs are labelled Sn, with n ranging from one to seven. Table 23 reports the background yields (after the likelihood fit) and upper limits on the visible cross-sections for each of these SRs. In each, agreement is found between the SM prediction and the data.



**Figure 13**. Definition of the "leptonic  $m_{\rm T2}$ " SRs used in the exclusion. The (jet selections,  $m_{\rm T2}$ ) plane is divided into 7 non-overlapping SRs.

A fit similar to that described in section 6.1 is used to evaluate exclusion contours in various two-dimensional mass parameter planes. In this fit, the CRs and SR(s) are fit simultaneously taking into account the experimental and theoretical systematic uncertainties as nuisance parameters. The signal contamination of the CRs is taken into account in the fit. The fit thus differs from the "background-only" fit described in section 6.1 as follows:

- 1. An extra free parameter for a possible BSM signal strength which is constrained to be non-negative is added.
- 2. The number of events observed in the signal region is now also considered as an input to the fit.
- 3. The expected contamination of the control regions by the signal is included in the fit.

Systematic uncertainties on the signal expectations stemming from detector effects are included in the fit in the same way as for the backgrounds. Systematic uncertainties on the signal cross-section due to the choice of renormalisation and factorisation scale and PDF uncertainties are calculated as described earlier but not included directly in the fit. In all

**Table 23.** Number of events in the leptonic  $m_{\rm T2}$  SRs used in the exclusion interpretation for an integrated luminosity of 20.3 fb<sup>-1</sup>. Combined statistical and systematic uncertainties are given. Upper limits on the visible cross-section ( $\langle \mathcal{A}\epsilon\sigma \rangle_{\rm exp.(obs.)}^{95}$ ) are also reported for each SR using toy MC pseudo-experiments. The equivalent limits on the visible cross-section calculated using an asymptotic method [88] are given inside the square brackets.

S1	S2	S3	S4
250	1	2	3
$270 \pm 40$	$3.4\pm1.8$	$1.3\pm0.6$	$3.7\pm2.7$
3.79 (3.76)	0.22 (0.18)	0.20 (0.23)	0.32 (0.32)
[3.85 (3.79)]	[0.23 (0.17)]	[0.19 (0.23)]	[0.13 (0.11)]
S5	S6	S7	
0	3	15	
$0.5 \pm 0.4$	$3.8 \pm 1.6$	$15\pm7$	
0.15 (0.15)	0.28 (0.28)	0.46 (0.48)	
$[0.13 \ (0.11)]$	$[0.28 \ (0.25)]$	$[0.48 \ (0.48)]$	
	$250$ $270 \pm 40$ $3.79 (3.76)$ $[3.85 (3.79)]$ $S5$ $0$ $0.5 \pm 0.4$ $0.15 (0.15)$	$\begin{array}{cccc} 250 & & 1 \\ 270 \pm 40 & & 3.4 \pm 1.8 \\ \hline & 3.79 & (3.76) & & 0.22 & (0.18) \\ [3.85 & (3.79)] & & [0.23 & (0.17)] \\ \hline & & S5 & & S6 \\ & & 0 & & 3 \\ & & 0.5 \pm 0.4 & & 3.8 \pm 1.6 \\ \hline & & & 0.15 & (0.15) & & 0.28 & (0.28) \\ \hline \end{array}$	$\begin{array}{cccccccccccccccccccccccccccccccccccc$

resulting exclusion contours the dashed (black) and solid (red) lines show the 95% CL expected and observed limits, respectively, including all uncertainties except for the theoretical signal cross-section uncertainty (PDF and scale). The (yellow) bands around the expected limits show the  $\pm 1\sigma$  expectations. The dotted  $\pm 1\sigma$  (red) lines around the observed limit represent the results obtained when moving the nominal signal cross-section up or down by its theoretical uncertainty. Quoted numerical limits on the particle masses are taken from these  $-1\sigma$  "theory lines".

For the leptonic and hadronic  $m_{\rm T2}$  analyses, various two-dimensional slices in the three-dimensional mass parameter space  $m(\tilde{t}_1,\tilde{\chi}_1^\pm,\tilde{\chi}_1^0)$  are used to quantify the exclusion contours on these parameters in the  $\tilde{t}_1 \to b + \tilde{\chi}_1^\pm$  mode: in the  $(\tilde{t}_1,\tilde{\chi}_1^\pm)$  mass plane for a neutralino with a mass of 1 GeV (figure 14); in the  $(\tilde{t}_1,\tilde{\chi}_1^0)$  mass plane for a fixed value of  $m(\tilde{t}_1) - m(\tilde{\chi}_1^\pm) = 10$  GeV (figure 15); in the  $(\tilde{\chi}_1^\pm,\tilde{\chi}_1^0)$  mass plane for a fixed 300 GeV top squark (figure 16); and in the  $(\tilde{t}_1,\tilde{\chi}_1^0)$  mass plane for  $m(\tilde{\chi}_1^\pm) = 2m(\tilde{\chi}_1^0)$  (figure 17). For the above limits, in each case all the exclusive SRs of the leptonic  $m_{\rm T2}$  analysis are combined when setting the exclusions. The hadronic  $m_{\rm T2}$  SR, H160, is added into the combination in the plane with fixed 300 GeV top-squark mass, a projection in which the  $m_{\rm T2}^{b-\rm jet}$  variable is expected to increase sensitivity, and for points in the 1 GeV neutralino and the  $m(\tilde{\chi}_1^\pm) = 2m(\tilde{\chi}_1^0)$  planes with  $m(\tilde{t}_1) = 300$  GeV. In particular, in this last plane (figure 17), the contribution from the hadronic  $m_{\rm T2}$  SR is the narrow corridor at  $m(\tilde{t}_1) = 300$  GeV and low  $m(\tilde{\chi}_1^0)$ : this is the result of the sensitivity being limited on the higher  $m(\tilde{t}_1)$  side by the decreasing  $\tilde{t}_1$  production cross-section and at lower masses by the  $m_{\rm T2}^{b-\rm jet}$  cut acceptance. The optimal choice of  $m_{\rm T2}^{b-\rm jet}$ 

cut-value is heavily dictated by the shape and expected sharp end-point of  $m_{\rm T2}^{b\text{-jet}}$  for the  $t\bar{t}$  background, rather than the end-points expected for signal events.

For the MVA analysis, the exclusion contours for an on-shell top-quark in a  $\tilde{t}_1 \to t + \tilde{\chi}_1^0$  decay are quantified in the  $m(\tilde{t}_1) - m(\tilde{\chi}_1^0)$  plane (figure 18), taking the best expected DF and SF SRs (defined as the regions with the lowest value of the expected  $\text{CL}_s$ ), for each point, and combining them statistically.

The results of the leptonic  $m_{\rm T2}$  analysis are used to derive limits on the mass of a top squark decaying with 100% BR into  $bW\tilde{\chi}_1^0$  (figure 19) and the results of the hadronic  $m_{\rm T2}$  analysis are also used to derive limits on  $\tilde{t}_1 \to b + \tilde{\chi}_1^{\pm}$  for fixed 106 GeV chargino mass (figure 20), a grid introduced by CDF in ref. [29].

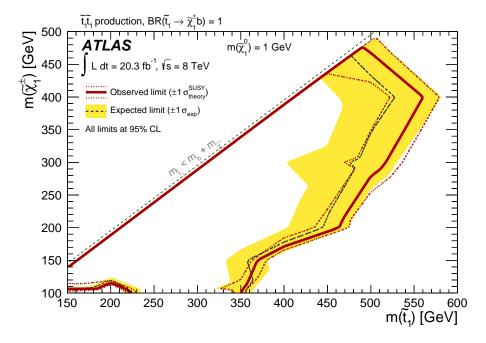


Figure 14. Observed and expected exclusion contours at 95% CL in the  $(\tilde{t}_1, \tilde{\chi}_1^{\pm})$  mass plane for a fixed value of  $m(\tilde{\chi}_1^0) = 1$  GeV. The dashed and solid lines show the 95% CL expected and observed limits, respectively, including all uncertainties except for the theoretical signal cross-section uncertainty (PDF and scale). The band around the expected limit shows the  $\pm 1\sigma$  expectation. The dotted  $\pm 1\sigma$  lines around the observed limit represent the results obtained when moving the nominal signal cross-section up or down by the theoretical uncertainty.

#### 9 Conclusions

The results of a search for the production of the lightest top squark  $\tilde{t}_1$  in a 20.3 fb<sup>-1</sup> dataset of LHC pp collisions at  $\sqrt{s}=8$  TeV recorded by ATLAS are reported. Events with two oppositely charged leptons (electrons or muons) were analysed and data compared to SM predictions in a variety of SRs. Results are in agreement with SM predictions across all SRs.

The observations in the various SRs are used to produce 95% CL upper limits on  $\tilde{t}_1$  pair production assuming either the decay  $\tilde{t}_1 \to b + \tilde{\chi}_1^{\pm}$  or the decay  $\tilde{t}_1 \to t + \tilde{\chi}_1^0$  (each with 100% BR) for different assumptions on the mass hierarchy of the top squark, chargino and lightest neutralino. In the  $\tilde{t}_1 \to t + \tilde{\chi}_1^0$  case, and for an on-shell t-quark, the SRs considered utilised an MVA technique.

For the case of a 1 GeV neutralino, a top-squark  $\tilde{t}_1$  with a mass between 150 GeV and 445 GeV decaying to a b-quark and a chargino is excluded at 95% CL for a chargino approximately degenerate with the top squark. For a 300 GeV top squark decaying to a b-quark and a chargino, chargino masses between 100 GeV and 290 GeV are excluded for a lightest neutralino with mass below 70 GeV. Top squarks of masses between 215 GeV and 530 GeV decaying to an on-shell t-quark and a neutralino of mass 1 GeV are excluded at 95% CL. Limits are also set on the direct three-body decay mode,  $\tilde{t}_1 \to t + \tilde{\chi}_1^0$  with an offshell t-quark ( $\tilde{t}_1 \to W \tilde{\chi}_1^0 b$ ), excluding a top squark between 90 GeV and 170 GeV, under the assumption of a 1 GeV neutralino.

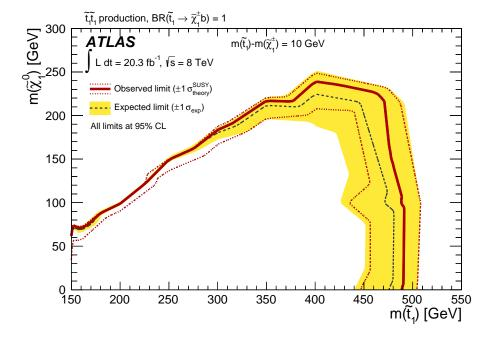


Figure 15. Observed and expected exclusion contours at 95% CL in the  $(\tilde{t}_1, \tilde{\chi}_1^0)$  mass plane for a fixed value of  $m(\tilde{t}_1) - m(\tilde{\chi}_1^{\pm}) = 10$  GeV. The dashed and solid lines show the 95% CL expected and observed limits, respectively, including all uncertainties except for the theoretical signal cross-section uncertainty (PDF and scale). The band around the expected limit shows the  $\pm 1\sigma$  expectation. The dotted  $\pm 1\sigma$  lines around the observed limit represent the results obtained when moving the nominal signal cross-section up or down by the theoretical uncertainty.

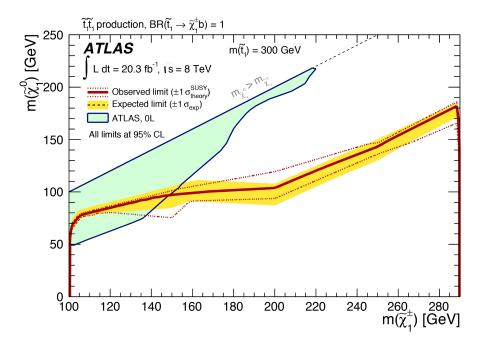


Figure 16. Observed and expected exclusion contours at 95% CL in the  $(\tilde{\chi}_1^{\pm}, \tilde{\chi}_1^0)$  mass plane for a fixed value of  $m(\tilde{t}_1) = 300$  GeV. The dashed and solid lines show the 95% CL expected and observed limits, respectively, including all uncertainties except for the theoretical signal cross-section uncertainty (PDF and scale). The band around the expected limit shows the  $\pm 1\sigma$  expectation. The dotted  $\pm 1\sigma$  lines around the observed limit represent the results obtained when moving the nominal signal cross-section up or down by the theoretical uncertainty. The solid light azure area labelled 0L is the exclusion contour from the ATLAS zero lepton direct top squark analysis [21].

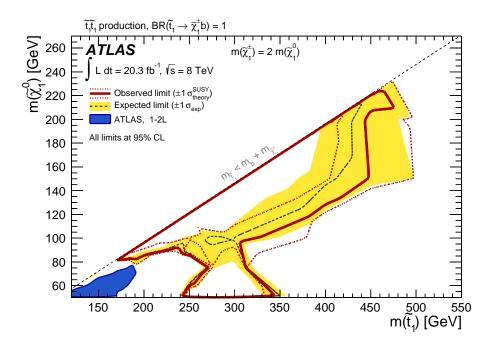
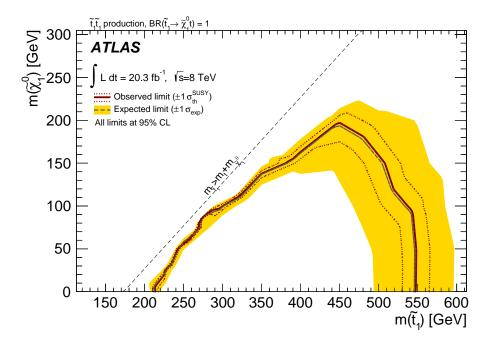
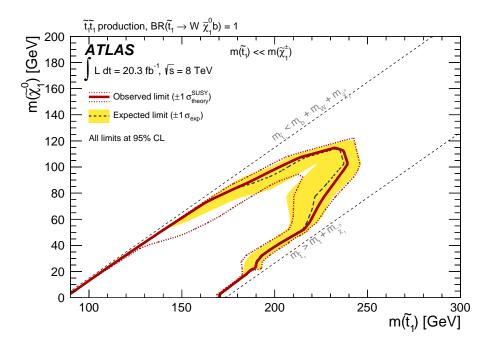


Figure 17. Observed and expected exclusion contours at 95% CL in the  $(\tilde{t}_1, \tilde{\chi}_1^0)$  mass plane for  $m(\tilde{\chi}_1^{\pm}) = 2m(\tilde{\chi}_1^0)$ . The dashed and solid lines show the 95% CL expected and observed limits, respectively, including all uncertainties except for the theoretical signal cross-section uncertainty (PDF and scale). The band around the expected limit shows the  $\pm 1\sigma$  expectation. The dotted  $\pm 1\sigma$  lines around the observed limit represent the results obtained when moving the nominal signal cross-section up or down by the theoretical uncertainty. The solid blue area labelled 1-2L is the exclusion contour from an ATLAS search for direct top squark production in events with one or two leptons [19].



**Figure 18**. Observed and expected exclusion contours at 95% CL in the  $(\tilde{t}_1, \tilde{\chi}_1^0)$  mass plane assuming  $\tilde{t}_1 \to t + \tilde{\chi}_1^0$ . The dashed and solid lines show the 95% CL expected and observed limits, respectively, including all uncertainties except for the theoretical signal cross-section uncertainty (PDF and scale). The band around the expected limit shows the  $\pm 1\sigma$  expectation. The dotted  $\pm 1\sigma$  lines around the observed limit represent the results obtained when moving the nominal signal cross-section up or down by the theoretical uncertainty.



**Figure 19**. Observed and expected exclusion contours at 95% CL in the  $(\tilde{t}_1, \tilde{\chi}_1^0)$  mass plane assuming  $\tilde{t}_1 \to bW\tilde{\chi}_1^0$  with 100% BR. The dashed and solid lines show the 95% CL expected and observed limits, respectively, including all uncertainties except for the theoretical signal cross-section uncertainty (PDF and scale). The band around the expected limit shows the  $\pm 1\sigma$  expectation. The dotted  $\pm 1\sigma$  lines around the observed limit represent the results obtained when moving the nominal signal cross-section up or down by the theoretical uncertainty.

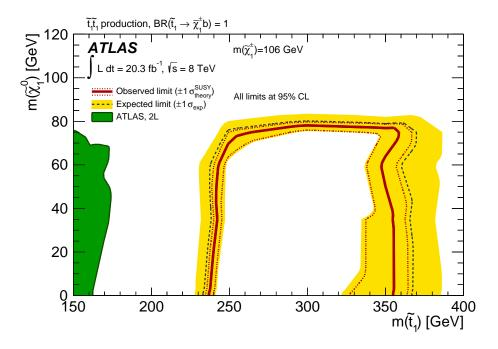


Figure 20. Observed and expected exclusion contours at 95% CL in the  $(\tilde{t}_1, \tilde{\chi}_1^0)$  mass plane for a fixed value of  $m(\tilde{\chi}_1^{\pm}) = 106$  GeV. The dashed and solid lines show the 95% CL expected and observed limits, respectively, including all uncertainties except for the theoretical signal cross-section uncertainty (PDF and scale). The band around the expected limit shows the  $\pm 1\sigma$  expectation. The dotted  $\pm 1\sigma$  lines around the observed limit represent the results obtained when moving the nominal signal cross-section up or down by the theoretical uncertainty. The solid green area shows the excluded region from a previous ATLAS two-lepton analysis [19].

#### 10 Acknowledgements

We thank CERN for the very successful operation of the LHC, as well as the support staff from our institutions without whom ATLAS could not be operated efficiently.

We acknowledge the support of ANPCyT, Argentina; YerPhI, Armenia; ARC, Australia; BMWF and FWF, Austria; ANAS, Azerbaijan; SSTC, Belarus; CNPq and FAPESP, Brazil; NSERC, NRC and CFI, Canada; CERN; CONICYT, Chile; CAS, MOST and NSFC, China; COLCIENCIAS, Colombia; MSMT CR, MPO CR and VSC CR, Czech Republic; DNRF, DNSRC and Lundbeck Foundation, Denmark; EPLANET, ERC and NSRF, European Union; IN2P3-CNRS, CEA-DSM/IRFU, France; GNSF, Georgia; BMBF, DFG, HGF, MPG and AvH Foundation, Germany; GSRT and NSRF, Greece; ISF, MINERVA, GIF, I-CORE and Benoziyo Center, Israel; INFN, Italy; MEXT and JSPS, Japan; CNRST, Morocco; FOM and NWO, Netherlands; BRF and RCN, Norway; MNiSW and NCN, Poland; GRICES and FCT, Portugal; MNE/IFA, Romania; MES of Russia and ROSATOM, Russian Federation; JINR; MSTD, Serbia; MSSR, Slovakia; ARRS and MIZŠ, Slovenia; DST/NRF, South Africa; MINECO, Spain; SRC and Wallenberg Foundation, Sweden; SER, SNSF and Cantons of Bern and Geneva, Switzerland; NSC, Taiwan; TAEK, Turkey; STFC, the Royal Society and Leverhulme Trust, United Kingdom; DOE and NSF, United States of America.

The crucial computing support from all WLCG partners is acknowledged gratefully, in particular from CERN and the ATLAS Tier-1 facilities at TRIUMF (Canada), NDGF (Denmark, Norway, Sweden), CC-IN2P3 (France), KIT/GridKA (Germany), INFN-CNAF (Italy), NL-T1 (Netherlands), PIC (Spain), ASGC (Taiwan), RAL (UK) and BNL (USA) and in the Tier-2 facilities worldwide.

## References

- [1] H. Miyazawa, Baryon Number Changing Currents, Prog. Theor. Phys. 36 (6) (1966) 1266–1276.
- [2] P. Ramond, Dual Theory for Free Fermions, Phys. Rev. D 3 (1971) 2415–2418.
- [3] Y. Golfand and E. Likhtman, Extension of the Algebra of Poincare Group Generators and Violation of p Invariance, JETP Lett. 13 (1971) 323–326.
- [4] A. Neveu and J. H. Schwarz, Factorizable dual model of pions, Nucl. Phys. B 31 (1971) 86–112.
- [5] A. Neveu and J. H. Schwarz, Quark Model of Dual Pions, Phys. Rev. D 4 (1971) 1109–1111.
- [6] J. Gervais and B. Sakita, Field theory interpretation of supergauges in dual models, Nucl. Phys. B 34 (1971) 632-639.
- [7] D. Volkov and V. Akulov, Is the Neutrino a Goldstone Particle?, Phys. Lett. B 46 (1973) 109–110.
- [8] J. Wess and B. Zumino, A Lagrangian Model Invariant Under Supergauge Transformations, Phys. Lett. B49 (1974) 52.
- [9] J. Wess and B. Zumino, Supergauge Transformations in Four-Dimensions, Nucl. Phys. B 70 (1974) 39–50.
- [10] C. Regis and others (Super-Kamiokande collaboration), Search for proton decay via  $p \to \mu^+ K^0$  in Super-Kamiokande I, II, and III, Phys. Rev. **D 86** (2012) 012006, [arXiv:1205.6538].
- [11] P. Fayet, Supersymmetry and Weak, Electromagnetic and Strong Interactions, Phys. Lett. B 64 (1976) 159.
- [12] P. Fayet, Spontaneously Broken Supersymmetric Theories of Weak, Electromagnetic and Strong Interactions, Phys. Lett. B 69 (1977) 489.
- [13] G. R. Farrar and P. Fayet, Phenomenology of the Production, Decay, and Detection of New Hadronic States Associated with Supersymmetry, Phys. Lett. B 76 (1978) 575–579.
- [14] P. Fayet, Relations Between the Masses of the Superpartners of Leptons and Quarks, the Goldstino Couplings and the Neutral Currents, Phys. Lett. B 84 (1979) 416.
- [15] S. Dimopoulos and H. Georgi, Softly Broken Supersymmetry and SU(5), Nucl. Phys. B 193 (1981) 150.
- [16] R. Barbieri and G. Giudice, Upper Bounds on Supersymmetric Particle Masses, Nucl. Phys. B 306 (1988) 63.
- [17] B. de Carlos and J. Casas, One loop analysis of the electroweak breaking in supersymmetric models and the fine tuning problem, Phys. Lett. B 309 (1993) 320–328, [hep-ph/9303291].
- [18] LEP SUSY Working Group (ALEPH, DELPHI, L3, OPAL), Notes LEPSUSYWG/01-03.1 and 04-01.1, http://lepsusy.web.cern.ch/lepsusy/Welcome.html.
- [19] ATLAS collaboration, Search for light top squark pair production in final states with leptons and  $b^-$  jets with the ATLAS detector in  $\sqrt{s} = 7$  TeV proton-proton collisions, Phys. Lett. B **720** (2013) 13–31, [arXiv:1209.2102].

- [20] ATLAS collaboration, Search for light scalar top quark pair production in final states with two leptons with the ATLAS detector in  $\sqrt{s} = 7$  TeV proton-proton collisions, Eur. Phys. J. C 72 (2012) 2237, [arXiv:1208.4305].
- [21] ATLAS collaboration, Search for direct third-generation squark pair production in final states with missing transverse momentum and two b-jets in  $\sqrt{s} = 8$  TeV pp collisions with the ATLAS detector, JHEP 10 (2013) 189, [arXiv:1308.2631].
- [22] ATLAS collaboration, Search for a supersymmetric partner to the top quark in final states with jets and missing transverse momentum at  $\sqrt{s} = 7$  TeV with the ATLAS detector, Phys. Rev. Lett. 109 (2012) 211802, [arXiv:1208.1447].
- [23] ATLAS collaboration, Search for direct top squark pair production in final states with one isolated lepton, jets, and missing transverse momentum in  $\sqrt{s} = 7$  TeV pp collisions using 4.7 fb<sup>-1</sup> of ATLAS data, Phys. Rev. Lett. **109** (2012) 211803, [arXiv:1208.2590].
- [24] ATLAS collaboration, Search for a heavy top-quark partner in final states with two leptons with the ATLAS detector at the LHC, JHEP 11 (2012) 094, [arXiv:1209.4186].
- [25] CMS collaboration, Inclusive search for supersymmetry using the razor variables in pp collisions at  $\sqrt{s} = 7$  TeV, Phys.Rev.Lett. 111 (2013) 081802, [arXiv:1212.6961].
- [26] CMS collaboration, Search for supersymmetry in final states with missing transverse energy and 0, 1, 2, or at least 3 b-quark jets in 7 TeV pp collisions using the variable  $\alpha_T$ , JHEP **01** (2013) 077, [arXiv:1210.8115].
- [27] CMS collaboration, Search for supersymmetry in hadronic final states with missing transverse energy using the variables α<sub>T</sub> and b-quark multiplicity in pp collisions at 8 TeV, Eur. Phys. J. C 73 (2013) 2568, [arXiv:1303.2985].
- [28] CMS collaboration, Search for top-squark pair production in the single-lepton final state in pp collisions at  $\sqrt{s} = 8$  TeV, Eur. Phys. J. C 73 (2013) 2677, [arXiv:1308.1586].
- [29] T. Aaltonen and others (CDF collaboration), Search for Pair Production of Supersymmetric Top Quarks in Dilepton Events from  $p\bar{p}$  Collisions at  $\sqrt{s} = 1.96$  TeV, Phys. Rev. Lett. 104 (2010) 251801, [arXiv:0912.1308].
- [30] Abazov, V.M. and others (D0 collaboration), Search for the lightest scalar top quark in events with two leptons in  $p\bar{p}$  collisions at  $\sqrt{s} = 1.96$ -TeV, Phys.Lett. **B675** (2009) 289–296, [arXiv:0811.0459].
- [31] ATLAS collaboration, The ATLAS Experiment at the CERN Large Hadron Collider, JINST 3 (2008) S08003.
- [32] ATLAS Collaboration, Measurement of underlying event characteristics using charged particles in pp collisions at  $\sqrt{s} = 900$  GeV and 7 TeV with the ATLAS detector in a limited phase space, ATLAS-CONF-2011-009. https://cds.cern.ch/record/1330721.
- [33] ATLAS collaboration, The ATLAS Simulation Infrastructure, Eur. Phys. J. C 70 (2010) 823–874, [arXiv:1005.4568].
- [34] S. Agostinelli and others (GEANT4 collaboration), GEANT4: A Simulation toolkit, Nucl. Instrum. Meth. A 506 (2003) 250–303.
- [35] ATLAS Collaboration, The simulation principle and performance of the ATLAS fast

- calorimeter simulation FastCaloSim, ATL-PHYS-PUB-2010-013. https://cdsweb.cern.ch/record/1300517.
- [36] M. Bahr et al., Herwig++ Physics and Manual, Eur. Phys. J. C 58 (2008) 639–707, [arXiv:0803.0883]. 143 pages, program and additional information available from http://projects.hepforge.org/herwig.
- [37] J. Alwall, M. Herquet, F. Maltoni, O. Mattelaer, and T. Stelzer, MadGraph 5: Going Beyond, JHEP 06 (2011) 128, [arXiv:1106.522].
- [38] T. Sjostrand, S. Mrenna, and P. Z. Skands, PYTHIA 6.4 Physics and Manual, JHEP 05 (2006) 026, [hep-ph/0603175].
- [39] P. M. Nadolsky et al., Implications of CTEQ global analysis for collider observation, Phys. Rev. D 78 (2008) 013004, [arXiv:0802.0007].
- [40] W. Beenakker, M. Kramer, T. Plehn, M. Spira, and P. M. Zerwas, Stop production at hadron colliders, Nucl. Phys. B 515 (1998) 3–14, [hep-ph/9710451].
- [41] W. Beenakker et al., Supersymmetric top and bottom squark production at hadron colliders, JHEP 1008 (2010) 098, [arXiv:1006.4771].
- [42] W. Beenakker et al., Squark and gluino hadroproduction, Int. J. Mod. Phys. A 26 (2011) 2637–2664, [arXiv:1105.1110].
- [43] M. Kramer, A. Kulesza, R. van der Leeuw, M. Mangano, S. Padhi, T. Plehn, and X. Portell, Supersymmetry production cross sections in pp collisions at  $\sqrt{s} = 7$  TeV, arXiv:1206.2892.
- [44] S. Frixione and B. R. Webber, Matching NLO QCD computations and parton shower simulations, JHEP 06 (2002) 029, [hep-ph/0204244].
- [45] S. Frixione, E. Laenen, P. Motylinski, and B. R. Webber, Single-top production in MC@NLO, JHEP 03 (2006) 092, [hep-ph/0512250].
- [46] G. Corcella et al., HERWIG 6: An Event generator for hadron emission reactions with interfering gluons (including supersymmetric processes), JHEP **01** (2001) 010, [hep-ph/0011363].
- [47] J. Butterworth, J. R. Forshaw, and M. Seymour, Multiparton interactions in photoproduction at HERA, Z. Phys. C 72 (1996) 637–646, [hep-ph/9601371].
- [48] B. P. Kersevan and E. Richter-Was, The Monte Carlo event generator AcerMC version 2.0 with interfaces to PYTHIA 6.2 and HERWIG 6.5, hep-ph/0405247.
- [49] S. Frixione, P. Nason, and C. Oleari, Matching NLO QCD computations with Parton Shower simulations: the POWHEG method, JHEP 11 (2007) 070, [arXiv:0709.2092].
- [50] T. Gleisberg et al., Event generation with SHERPA 1.1, JHEP 02 (2009) 007, [arXiv:0811.4622].
- [51] M. L. Mangano, M. Moretti, F. Piccinini, R. Pittau, and A. D. Polosa, *ALPGEN*, a generator for hard multiparton processes in hadronic collisions, *JHEP* **07** (2003) 001, [hep-ph/0206293].
- [52] T. Sjostrand, S. Mrenna, and P. Z. Skands, A Brief Introduction to PYTHIA 8.1, Comput. Phys. Common. 178 (2008) 852–867, [arXiv:0710.3820].

- [53] J. Pumplin et al., New generation of parton distributions with uncertainties from global QCD analysis, JHEP 07 (2002) 012, [hep-ph/0201195].
- [54] S. Catani et al., Vector boson production at hadron colliders: A Fully exclusive QCD calculation at NNLO, Phys. Rev. Lett. 103 (2009) 082001, [arXiv:0903.2120].
- [55] A. Martin, W. Stirling, R. Thorne, and G. Watt, Parton distributions for the LHC, Eur. Phys. J. C 63 (2009) 189–285, [arXiv:0901.0002].
- [56] M. Cacciari, M. Czakon, M. Mangano, A. Mitov, and P. Nason, Top-pair production at hadron colliders with next-to-next-to-leading logarithmic soft-gluon resummation, Phys. Lett. B 710 (2012) 612–622, [arXiv:1111.5869].
- [57] P. Baernreuther, M. Czakon, and A. Mitov, Percent Level Precision Physics at the Tevatron: First Genuine NNLO QCD Corrections to  $q\bar{q} \to t\bar{t} + X$ , Phys. Rev. Lett. 109 (2012) 132001, [arXiv:1204.5201].
- [58] M. Czakon and A. Mitov, NNLO corrections to top-pair production at hadron colliders: the all-fermionic scattering channels, JHEP 12 (2012) 054, [arXiv:1207.0236].
- [59] M. Czakon and A. Mitov, NNLO corrections to top pair production at hadron colliders: the quark-gluon reaction, JHEP 01 (2013) 080, [arXiv:1210.6832].
- [60] M. Czakon, P. Fiedler, and A. Mitov, The total top quark pair production cross-section at hadron colliders through  $O(\alpha_S^4)$ , arXiv:1303.6254.
- [61] M. Czakon and A. Mitov, Top++: A Program for the Calculation of the Top-Pair Cross-Section at Hadron Colliders, arXiv:1112.5675.
- [62] M. Botje, J. Butterworth, A. Cooper-Sarkar, A. de Roeck, J. Feltesse, et al., The PDF4LHC Working Group Interim Recommendations, arXiv:1101.0538.
- [63] A. Martin, W. Stirling, R. Thorne, and G. Watt, Uncertainties on alpha(S) in global PDF analyses and implications for predicted hadronic cross sections, Eur. Phys. J. C 64 (2009) 653–680, [arXiv:0905.3531].
- [64] H.-L. Lai, M. Guzzi, J. Huston, Z. Li, P. M. Nadolsky, et al., New parton distributions for collider physics, Phys. Rev. D 82 (2010) 074024, [arXiv:1007.2241].
- [65] J. Gao, M. Guzzi, J. Huston, H.-L. Lai, Z. Li, et al., The CT10 NNLO Global Analysis of QCD, arXiv:1302.6246.
- [66] R. D. Ball, V. Bertone, S. Carrazza, C. S. Deans, L. Del Debbio, et al., Parton distributions with LHC data, Nucl. Phys. B 867 (2013) 244–289, [arXiv:1207.1303].
- [67] N. Kidonakis, Two-loop soft anomalous dimensions for single top quark associated production with a W- or H-, Phys. Rev. D 82 (2010) 054018, [arXiv:1005.4451].
- [68] T. Binoth, M. Ciccolini, N. Kauer, and M. Kramer, Gluon-induced W-boson pair production at the LHC, JHEP 0612 (2006) 046, [hep-ph/0611170].
- [69] M. Garzelli, A. Kardos, C. Papadopoulos, and Z. Trocsanyi, t \(\bar{t}\) W<sup>+-</sup> and t \(\bar{t}\) Z Hadroproduction at NLO accuracy in QCD with Parton Shower and Hadronization effects, JHEP 11 (2012) 056, [arXiv:1208.2665].
- [70] ATLAS collaboration, Improved luminosity determination in pp collisions at  $\sqrt{s} = 7$  TeV using the ATLAS detector at the LHC, Eur. Phys. J. C 73 (2013) 2518, [arXiv:1302.4393].

- [71] W. Lampl et al., Calorimeter Clustering Algorithms: Description and Performance, ATL-LARG-PUB-2008-002 (2008). http://cds.cern.ch/record/1099735.
- [72] M. Cacciari and G. P. Salam, Dispelling the  $N^3$  myth for the  $k_t$  jet-finder, Phys. Lett. **B 641** (2006) 57–61, [hep-ph/0512210].
- [73] M. Cacciari, G. P. Salam, and G. Soyez, The Anti-k(t) jet clustering algorithm, JHEP **04** (2008) 063, [arXiv:0802.1189].
- [74] T. Barillari et al., Local cluster calibration, ATLAS-LARG-PUB-2009-001. http://cdsweb.cern.ch/record/1112035.
- [75] ATLAS Collaboration, Jet energy scale and its systematic uncertainty in proton-proton collisions at  $\sqrt{s} = 7$  TeV with ATLAS 2011 data, ATLAS-CONF-2013-004. http://cdsweb.cern.ch/record/1509552.
- [76] ATLAS collaboration, Jet energy measurement with the ATLAS detector in proton-proton collisions at  $\sqrt{s} = 7$  TeV, Eur. Phys. J. C 73 (2013) 2304, [arXiv:1112.6426].
- [77] ATLAS collaboration, Commissioning of the ATLAS high-performance b-tagging algorithms in the 7 TeV collision data, ATLAS-CONF-2011-102 (2011). http://cdsweb.cern.ch/record/1369219.
- [78] ATLAS Collaboration, Measuring the b-tag efficiency in a  $t\bar{t}$  sample with 4.7 fb<sup>-1</sup> of data from the ATLAS detector, ATLAS-CONF-2012-097 (2012). http://cdsweb.cern.ch/record/1460443.
- [79] ATLAS collaboration, Electron performance measurements with the ATLAS detector using the 2010 LHC proton-proton collision data, Eur. Phys. J. C 72 (2012) 1909, [arXiv:1110.3174].
- [80] ATLAS Collaboration, Muon reconstruction efficiency in reprocessed 2010 LHC proton-proton collision data recorded with the ATLAS detector, ATLAS-CONF-2011-063. http://cdsweb.cern.ch/record/1345743.
- [81] ATLAS collaboration, Performance of Missing Transverse Momentum Reconstruction in Proton-Proton Collisions at 7 TeV with ATLAS, Eur. Phys. J. C 72 (2012) 1844, [arXiv:1108.5602].
- [82] C. G. Lester and D. J. Summers, Measuring masses of semiinvisibly decaying particles pair produced at hadron colliders, Phys. Lett. B 463 (1999) 99–103, [hep-ph/9906349].
- [83] A. Barr, C. Lester, and P. Stephens, m(T2): The Truth behind the glamour, J. Phys. G 29 (2003) 2343–2363, [hep-ph/0304226].
- [84] W. S. Cho, K. Choi, Y. G. Kim, and C. B. Park, Measuring superparticle masses at hadron collider using the transverse mass kink, JHEP 02 (2008) 035, [arXiv:0711.4526].
- [85] M. Burns, K. Kong, K. T. Matchev, and M. Park, Using Subsystem MT2 for Complete Mass Determinations in Decay Chains with Missing Energy at Hadron Colliders, JHEP 03 (2009) 143, [arXiv:0810.5576].
- [86] G. Polesello and D. R. Tovey, Supersymmetric particle mass measurement with the boost-corrected contransverse mass, JHEP 03 (2010) 030, [arXiv:0910.0174].
- [87] J. H. Friedman, Stochastic Gradient Boosting, Comput. Stat. & Data Anal. 38 (1999) 367.

- [88] G. Cowan, K. Cranmer, E. Gross, and O. Vitells, Asymptotic formulae for likelihood-based tests of new physics, Eur. Phys. J. C 71 (2011) 1554, [arXiv:1007.1727].
- [89] ATLAS collaboration, Measurement of the top quark-pair production cross section with ATLAS in pp collisions at  $\sqrt{s} = 7$  TeV, Eur. Phys. J. C 71 (2011) 1577, [arXiv:1012.1792].
- [90] ATLAS collaboration, Measurement of the top quark pair production cross section in pp collisions at  $\sqrt{s} = 7$  TeV in dilepton final states with ATLAS, Phys. Lett. **B 707** (2012) 459–477, [arXiv:1108.3699].
- [91] ATLAS Collaboration, Jet energy resolution and reconstruction efficiencies from in-situ techniques with the ATLAS detector using proton-proton collisions at a centre-of-mass energy  $\sqrt{s} = 7 \text{ TeV}$ , ATL-CONF-2010-054. http://cdsweb.cern.ch/record/1281311.
- [92] S. Frixione, E. Laenen, P. Motylinski, B. R. Webber, and C. D. White, *Single-top hadroproduction in association with a W boson*, *JHEP* **07** (2008) 029, [arXiv:0805.3067].
- [93] A. L. Read, Presentation of search results: The CL(s) technique, J. Phys. G 28 (2002) 2693–2704.

## A Generator-level object and event selection

The generator-level MC information is used to determine the acceptance and the efficiency for simulated signal events in this analysis. The acceptance is defined as the fraction of signal events which pass the analysis selection performed on generator-level objects, therefore emulating an ideal detector with perfect particle identification and no measurement resolution effects. The efficiency is the ratio between the expected signal rate calculated with simulated data passing all the reconstruction level cuts applied to reconstructed objects, and the signal rate for the ideal detector. In this section, the details of the generator-level object and event selection information are given.

The input to the object selection algorithm is the particles from the generated primary proton-proton collision after parton shower and final-state radiation, and after the decay of unstable supersymmetric particles, hadrons and  $\tau$  leptons. Muons and hadrons with a lifetime comparable to or larger than the time of flight through the detector are not decayed.

Jets are reconstructed using the anti- $k_t$  jet clustering algorithm with radius parameter of 0.4, as for the simulated and observed data, but the particle input to the algorithm is restricted to MC particles other than muons, neutrinos, and neutralinos. All jets which have a b-quark with  $p_T > 5$  GeV within a  $\Delta R < 0.4$  of the jet axis are considered as b-jet.

Electrons or muons are considered if they are produced by the decay of a W,Z, or Higgs boson, a supersymmetric particle, or if they are produced by the decay of a  $\tau$  lepton which was produced by the decay of these particles. The same selections on  $p_T$  and  $\eta$  applied to reconstructed electrons, muons and jets, as well as the  $\Delta R$  selections between them, described in section 4, are applied also at generator-level.

The truth  $E_{\rm T}^{\rm miss}$  is taken as the sum of momenta of weakly interacting particles (neutrinos and neutralinos).

The event selection described in section 5 is then performed on the selected electrons, muons, jets, and  $E_{\rm T}^{\rm miss}$ .

# The ATLAS Collaboration

```
G. Aad<sup>84</sup>, T. Abajyan<sup>21</sup>, B. Abbott<sup>112</sup>, J. Abdallah<sup>152</sup>, S. Abdel Khalek<sup>116</sup>, O. Abdinov<sup>11</sup>,
R. Aben<sup>106</sup>, B. Abi<sup>113</sup>, M. Abolins<sup>89</sup>, O.S. AbouZeid<sup>159</sup>, H. Abramowicz<sup>154</sup>, H. Abreu<sup>137</sup>,
Y. Abulaiti<sup>147a,147b</sup>, B.S. Acharya<sup>165a,165b,a</sup>, L. Adamczyk<sup>38a</sup>, D.L. Adams<sup>25</sup>, J. Adelman<sup>177</sup>,
S. Adomeit<sup>99</sup>, T. Adye<sup>130</sup>, T. Agatonovic-Jovin<sup>13b</sup>, J.A. Aguilar-Saavedra<sup>125f,125a</sup>,
M. Agustoni<sup>17</sup>, S.P. Ahlen<sup>22</sup>, A. Ahmad<sup>149</sup>, F. Ahmadov<sup>64</sup>, G. Aielli<sup>134a,134b</sup>,
T.P.A. Åkesson<sup>80</sup>, G. Akimoto<sup>156</sup>, A.V. Akimov<sup>95</sup>, J. Albert<sup>170</sup>, S. Albrand<sup>55</sup>,
M.J. Alconada Verzini<sup>70</sup>, M. Aleksa<sup>30</sup>, I.N. Aleksandrov<sup>64</sup>, C. Alexa<sup>26a</sup>, G. Alexander<sup>154</sup>,
G. Alexandre<sup>49</sup>, T. Alexopoulos<sup>10</sup>, M. Alhroob<sup>165a,165c</sup>, G. Alimonti<sup>90a</sup>, L. Alio<sup>84</sup>,
J. Alison<sup>31</sup>, B.M.M. Allbrooke<sup>18</sup>, L.J. Allison<sup>71</sup>, P.P. Allport<sup>73</sup>, S.E. Allwood-Spiers<sup>53</sup>,
J. Almond<sup>83</sup>, A. Aloisio<sup>103a,103b</sup>, R. Alon<sup>173</sup>, A. Alonso<sup>36</sup>, F. Alonso<sup>70</sup>, C. Alpigiani<sup>75</sup>,
A. Altheimer ^{35}, B. Alvarez Gonzalez ^{89}, M.G. Alviggi ^{103a,103b}, K. Amako ^{65},
Y. Amaral Coutinho<sup>24a</sup>, C. Amelung<sup>23</sup>, D. Amidei<sup>88</sup>, V.V. Ammosov<sup>129,*</sup>,
S.P. Amor Dos Santos<sup>125a,125c</sup>, A. Amorim<sup>125a,125b</sup>, S. Amoroso<sup>48</sup>, N. Amram<sup>154</sup>,
G. Amundsen<sup>23</sup>, C. Anastopoulos<sup>140</sup>, L.S. Ancu<sup>17</sup>, N. Andari<sup>30</sup>, T. Andeen<sup>35</sup>,
C.F. Anders<sup>58b</sup>, G. Anders<sup>30</sup>, K.J. Anderson<sup>31</sup>, A. Andreazza<sup>90a,90b</sup>, V. Andrei<sup>58a</sup>,
X.S. Anduaga<sup>70</sup>, S. Angelidakis<sup>9</sup>, P. Anger<sup>44</sup>, A. Angerami<sup>35</sup>, F. Anghinolfi<sup>30</sup>,
A.V. Anisenkov<sup>108</sup>, N. Anjos<sup>125a</sup>, A. Annovi<sup>47</sup>, A. Antonaki<sup>9</sup>, M. Antonelli<sup>47</sup>, A. Antonov<sup>97</sup>,
J. Antos<sup>145b</sup>, F. Anulli<sup>133a</sup>, M. Aoki<sup>65</sup>, L. Aperio Bella<sup>18</sup>, R. Apolle<sup>119,c</sup>, G. Arabidze<sup>89</sup>,
I. Aracena<sup>144</sup>, Y. Arai<sup>65</sup>, J.P. Araque<sup>125a</sup>, A.T.H. Arce<sup>45</sup>, J-F. Arguin<sup>94</sup>, S. Argyropoulos<sup>42</sup>,
M. Arik<sup>19a</sup>, A.J. Armbruster<sup>30</sup>, O. Arnaez<sup>82</sup>, V. Arnal<sup>81</sup>, O. Arslan<sup>21</sup>, A. Artamonov<sup>96</sup>,
G. Artoni<sup>23</sup>, S. Asai<sup>156</sup>, N. Asbah<sup>94</sup>, A. Ashkenazi<sup>154</sup>, S. Ask<sup>28</sup>, B. Åsman<sup>147a,147b</sup>.
L. Asquith<sup>6</sup>, K. Assamagan<sup>25</sup>, R. Astalos<sup>145a</sup>, M. Atkinson<sup>166</sup>, N.B. Atlay<sup>142</sup>, B. Auerbach<sup>6</sup>,
E. Auge<sup>116</sup>, K. Augsten<sup>127</sup>, M. Aurousseau<sup>146b</sup>, G. Avolio<sup>30</sup>, G. Azuelos<sup>94,d</sup>, Y. Azuma<sup>156</sup>,
M.A. Baak<sup>30</sup>, C. Bacci<sup>135a,135b</sup>, H. Bachacou<sup>137</sup>, K. Bachas<sup>155</sup>, M. Backes<sup>30</sup>, M. Backhaus<sup>30</sup>,
 J. Backus Mayes^{144}, E. Badescu^{26a}, P. Bagiacchi^{133a,133b}, P. Bagnaia^{133a,133b}, Y. Bai^{33a}.
D.C. Bailey<sup>159</sup>, T. Bain<sup>35</sup>, J.T. Baines<sup>130</sup>, O.K. Baker<sup>177</sup>, S. Baker<sup>77</sup>, P. Balek<sup>128</sup>,
F. Balli<sup>137</sup>, E. Banas<sup>39</sup>, Sw. Banerjee<sup>174</sup>, D. Banfi<sup>30</sup>, A. Bangert<sup>151</sup>, A.A.E. Bannoura<sup>176</sup>,
V. Bansal<sup>170</sup>, H.S. Bansil<sup>18</sup>, L. Barak<sup>173</sup>, S.P. Baranov<sup>95</sup>, T. Barber<sup>48</sup>, E.L. Barberio<sup>87</sup>,
D. Barberis<sup>50a,50b</sup>, M. Barbero<sup>84</sup>, T. Barillari<sup>100</sup>, M. Barisonzi<sup>176</sup>, T. Barklow<sup>144</sup>,
N. Barlow<sup>28</sup>, B.M. Barnett<sup>130</sup>, R.M. Barnett<sup>15</sup>, Z. Barnovska<sup>5</sup>, A. Baroncelli<sup>135a</sup>,
G. Barone<sup>49</sup>, A.J. Barr<sup>119</sup>, F. Barreiro<sup>81</sup>, J. Barreiro Guimarães da Costa<sup>57</sup>,
R. Bartoldus<sup>144</sup>, A.E. Barton<sup>71</sup>, P. Bartos<sup>145a</sup>, V. Bartsch<sup>150</sup>, A. Bassalat<sup>116</sup>, A. Basye<sup>166</sup>,
R.L. Bates<sup>53</sup>, L. Batkova<sup>145a</sup>, J.R. Batley<sup>28</sup>, M. Battistin<sup>30</sup>, F. Bauer<sup>137</sup>, H.S. Bawa<sup>144</sup>,
T. Beau<sup>79</sup>, P.H. Beauchemin<sup>162</sup>, R. Beccherle<sup>123a,123b</sup>, P. Bechtle<sup>21</sup>, H.P. Beck<sup>17</sup>,
K. Becker<sup>176</sup>, S. Becker<sup>99</sup>, M. Beckingham<sup>139</sup>, C. Becot<sup>116</sup>, A.J. Beddall<sup>19c</sup>, A. Beddall<sup>19c</sup>,
S. Bedikian<sup>177</sup>, V.A. Bednyakov<sup>64</sup>, C.P. Bee<sup>149</sup>, L.J. Beemster<sup>106</sup>, T.A. Beermann<sup>176</sup>,
```

M. Begel<sup>25</sup>, K. Behr<sup>119</sup>, C. Belanger-Champagne<sup>86</sup>, P.J. Bell<sup>49</sup>, W.H. Bell<sup>49</sup>, G. Bella<sup>154</sup>, L. Bellagamba<sup>20a</sup>, A. Bellerive<sup>29</sup>, M. Bellomo<sup>85</sup>, A. Belloni<sup>57</sup>, O.L. Beloborodova<sup>108</sup>, K. Belotskiy<sup>97</sup>, O. Beltramello<sup>30</sup>, O. Benary<sup>154</sup>, D. Benchekroun<sup>136a</sup>, K. Bendtz<sup>147a,147b</sup>,

```
N. Benekos<sup>166</sup>, Y. Benhammou<sup>154</sup>, E. Benhar Noccioli<sup>49</sup>, J.A. Benitez Garcia<sup>160b</sup>,
```

- D.P. Benjamin<sup>45</sup>, J.R. Bensinger<sup>23</sup>, K. Benslama<sup>131</sup>, S. Bentvelsen<sup>106</sup>, D. Berge<sup>106</sup>,
- E. Bergeaas Kuutmann<sup>16</sup>, N. Berger<sup>5</sup>, F. Berghaus<sup>170</sup>, E. Berglund<sup>106</sup>, J. Beringer<sup>15</sup>,
- C. Bernard<sup>22</sup>, P. Bernat<sup>77</sup>, C. Bernius<sup>78</sup>, F.U. Bernlochner<sup>170</sup>, T. Berry<sup>76</sup>, P. Berta<sup>128</sup>,
- C. Bertella<sup>84</sup>, F. Bertolucci<sup>123a,123b</sup>, M.I. Besana<sup>90a</sup>, G.J. Besjes<sup>105</sup>, O. Bessidskaia<sup>147a,147b</sup>,
- N. Besson<sup>137</sup>, C. Betancourt<sup>48</sup>, S. Bethke<sup>100</sup>, W. Bhimji<sup>46</sup>, R.M. Bianchi<sup>124</sup>, L. Bianchini<sup>23</sup>,
- M. Bianco<sup>30</sup>, O. Biebel<sup>99</sup>, S.P. Bieniek<sup>77</sup>, K. Bierwagen<sup>54</sup>, J. Biesiada<sup>15</sup>, M. Biglietti<sup>135a</sup>,
- J. Bilbao De Mendizabal<sup>49</sup>, H. Bilokon<sup>47</sup>, M. Bindi<sup>54</sup>, S. Binet<sup>116</sup>, A. Bingul<sup>19c</sup>,
- C. Bini<sup>133a,133b</sup>, C.W. Black<sup>151</sup>, J.E. Black<sup>144</sup>, K.M. Black<sup>22</sup>, D. Blackburn<sup>139</sup>, R.E. Blair<sup>6</sup>,
- J.-B. Blanchard<sup>137</sup>, T. Blazek<sup>145a</sup>, I. Bloch<sup>42</sup>, C. Blocker<sup>23</sup>, W. Blum<sup>82,\*</sup>, U. Blumenschein<sup>54</sup>,
- G.J. Bobbink<sup>106</sup>, V.S. Bobrovnikov<sup>108</sup>, S.S. Bocchetta<sup>80</sup>, A. Bocci<sup>45</sup>, C.R. Boddy<sup>119</sup>,
- M. Boehler<sup>48</sup>, J. Boek<sup>176</sup>, T.T. Boek<sup>176</sup>, J.A. Bogaerts<sup>30</sup>, A.G. Bogdanchikov<sup>108</sup>,
- A. Bogouch<sup>91,\*</sup>, C. Bohm<sup>147a</sup>, J. Bohm<sup>126</sup>, V. Boisvert<sup>76</sup>, T. Bold<sup>38a</sup>, V. Boldea<sup>26a</sup>,
- A.S. Boldyrev<sup>98</sup>, N.M. Bolnet<sup>137</sup>, M. Bomben<sup>79</sup>, M. Bona<sup>75</sup>, M. Boonekamp<sup>137</sup>,
- A. Borisov<sup>129</sup>, G. Borissov<sup>71</sup>, M. Borri<sup>83</sup>, S. Borroni<sup>42</sup>, J. Bortfeldt<sup>99</sup>, V. Bortolotto<sup>135a,135b</sup>,
- K. Bos<sup>106</sup>, D. Boscherini<sup>20a</sup>, M. Bosman<sup>12</sup>, H. Boterenbrood<sup>106</sup>, J. Boudreau<sup>124</sup>,
- J. Bouffard<sup>2</sup>, E.V. Bouhova-Thacker<sup>71</sup>, D. Boumediene<sup>34</sup>, C. Bourdarios<sup>116</sup>, N. Bousson<sup>113</sup>,
- S. Boutouil<sup>136d</sup>, A. Boveia<sup>31</sup>, J. Boyd<sup>30</sup>, I.R. Boyko<sup>64</sup>, I. Bozovic-Jelisavcic<sup>13b</sup>, J. Bracinik<sup>18</sup>,
- P. Branchini<sup>135a</sup>, A. Brandt<sup>8</sup>, G. Brandt<sup>15</sup>, O. Brandt<sup>58a</sup>, U. Bratzler<sup>157</sup>, B. Brau<sup>85</sup>,
- J.E. Brau<sup>115</sup>, H.M. Braun<sup>176,\*</sup>, S.F. Brazzale<sup>165a,165c</sup>, B. Brelier<sup>159</sup>, K. Brendlinger<sup>121</sup>,
- A.J. Brennan<sup>87</sup>, R. Brenner<sup>167</sup>, S. Bressler<sup>173</sup>, K. Bristow<sup>146c</sup>, T.M. Bristow<sup>46</sup>, D. Britton<sup>53</sup>,
- F.M. Brochu<sup>28</sup>, I. Brock<sup>21</sup>, R. Brock<sup>89</sup>, C. Bromberg<sup>89</sup>, J. Bronner<sup>100</sup>, G. Brooijmans<sup>35</sup>,
- T. Brooks<sup>76</sup>, W.K. Brooks<sup>32b</sup>, J. Brosamer<sup>15</sup>, E. Brost<sup>115</sup>, G. Brown<sup>83</sup>, J. Brown<sup>55</sup>,
- P.A. Bruckman de Renstrom<sup>39</sup>, D. Bruncko<sup>145b</sup>, R. Bruneliere<sup>48</sup>, S. Brunet<sup>60</sup>, A. Bruni<sup>20a</sup>,
- G. Bruni<sup>20a</sup>, M. Bruschi<sup>20a</sup>, L. Bryngemark<sup>80</sup>, T. Buanes<sup>14</sup>, Q. Buat<sup>143</sup>, F. Bucci<sup>49</sup>,
- P. Buchholz<sup>142</sup>, R.M. Buckingham<sup>119</sup>, A.G. Buckley<sup>53</sup>, S.I. Buda<sup>26a</sup>, I.A. Budagov<sup>64</sup>,
- F. Buehrer<sup>48</sup>, L. Bugge<sup>118</sup>, M.K. Bugge<sup>118</sup>, O. Bulekov<sup>97</sup>, A.C. Bundock<sup>73</sup>, H. Burckhart<sup>30</sup>,
- S. Burdin<sup>73</sup>, B. Burghgrave<sup>107</sup>, S. Burke<sup>130</sup>, I. Burmeister<sup>43</sup>, E. Busato<sup>34</sup>, V. Büscher<sup>82</sup>,
- P. Bussey<sup>53</sup>, C.P. Buszello<sup>167</sup>, B. Butler<sup>57</sup>, J.M. Butler<sup>22</sup>, A.I. Butt<sup>3</sup>, C.M. Buttar<sup>53</sup>,
- J.M. Butterworth<sup>77</sup>, P. Butti<sup>106</sup>, W. Buttinger<sup>28</sup>, A. Buzatu<sup>53</sup>, M. Byszewski<sup>10</sup>,
- S. Cabrera Urbán<sup>168</sup>, D. Caforio<sup>20a,20b</sup>, O. Cakir<sup>4a</sup>, P. Calafiura<sup>15</sup>, G. Calderini<sup>79</sup>,
- P. Calfayan<sup>99</sup>, R. Calkins<sup>107</sup>, L.P. Caloba<sup>24a</sup>, D. Calvet<sup>34</sup>, S. Calvet<sup>34</sup>, R. Camacho Toro<sup>49</sup>,
- S. Camarda<sup>42</sup>, D. Cameron<sup>118</sup>, L.M. Caminada<sup>15</sup>, R. Caminal Armadans<sup>12</sup>, S. Campana<sup>30</sup>,
- M. Campanelli<sup>77</sup>, A. Campoverde<sup>149</sup>, V. Canale<sup>103a,103b</sup>, A. Canepa<sup>160a</sup>, J. Cantero<sup>81</sup>,
- R. Cantrill<sup>76</sup>, T. Cao<sup>40</sup>, M.D.M. Capeans Garrido<sup>30</sup>, I. Caprini<sup>26a</sup>, M. Caprini<sup>26a</sup>,
- M. Capua<sup>37a,37b</sup>, R. Caputo<sup>82</sup>, R. Cardarelli<sup>134a</sup>, T. Carli<sup>30</sup>, G. Carlino<sup>103a</sup>,
- L. Carminati<sup>90a,90b</sup>, S. Caron<sup>105</sup>, E. Carquin<sup>32a</sup>, G.D. Carrillo-Montoya<sup>146c</sup>, A.A. Carter<sup>75</sup>,
- J.R. Carter<sup>28</sup>, J. Carvalho<sup>125a,125c</sup>, D. Casadei<sup>77</sup>, M.P. Casado<sup>12</sup>, E. Castaneda-Miranda<sup>146b</sup>,
- A. Castelli<sup>106</sup>, V. Castillo Gimenez<sup>168</sup>, N.F. Castro<sup>125a</sup>, P. Catastini<sup>57</sup>, A. Catinaccio<sup>30</sup>,
- J.R. Catmore<sup>71</sup>, A. Cattai<sup>30</sup>, G. Cattani<sup>134a,134b</sup>, S. Caughron<sup>89</sup>, V. Cavaliere<sup>166</sup>,
- D. Cavalli<sup>90a</sup>, M. Cavalli-Sforza<sup>12</sup>, V. Cavasinni<sup>123a,123b</sup>, F. Ceradini<sup>135a,135b</sup>, B. Cerio<sup>45</sup>,

- K. Cerny<sup>128</sup>, A.S. Cerqueira<sup>24b</sup>, A. Cerri<sup>150</sup>, L. Cerrito<sup>75</sup>, F. Cerutti<sup>15</sup>, M. Cerv<sup>30</sup>,
- A. Cervelli<sup>17</sup>, S.A. Cetin<sup>19b</sup>, A. Chafaq<sup>136a</sup>, D. Chakraborty<sup>107</sup>, I. Chalupkova<sup>128</sup>, K. Chan<sup>3</sup>,
- P. Chang<sup>166</sup>, B. Chapleau<sup>86</sup>, J.D. Chapman<sup>28</sup>, D. Charfeddine<sup>116</sup>, D.G. Charlton<sup>18</sup>,
- C.C. Chau<sup>159</sup>, C.A. Chavez Barajas<sup>150</sup>, S. Cheatham<sup>86</sup>, A. Chegwidden<sup>89</sup>, S. Chekanov<sup>6</sup>,
- S.V. Chekulaev<sup>160a</sup>, G.A. Chelkov<sup>64</sup>, M.A. Chelstowska<sup>88</sup>, C. Chen<sup>63</sup>, H. Chen<sup>25</sup>,
- K. Chen<sup>149</sup>, L. Chen<sup>33d</sup>, S. Chen<sup>33c</sup>, X. Chen<sup>146c</sup>, Y. Chen<sup>35</sup>, H.C. Cheng<sup>88</sup>, Y. Cheng<sup>31</sup>,
- A. Cheplakov<sup>64</sup>, R. Cherkaoui El Moursli<sup>136e</sup>, V. Chernyatin<sup>25,\*</sup>, E. Cheu<sup>7</sup>, L. Chevalier<sup>137</sup>,
- V. Chiarella<sup>47</sup>, G. Chiefari<sup>103a,103b</sup>, J.T. Childers<sup>6</sup>, A. Chilingarov<sup>71</sup>, G. Chiodini<sup>72a</sup>,
- A.S. Chisholm<sup>18</sup>, R.T. Chislett<sup>77</sup>, A. Chitan<sup>26a</sup>, M.V. Chizhov<sup>64</sup>, S. Chouridou<sup>9</sup>,
- B.K.B. Chow<sup>99</sup>, I.A. Christidi<sup>77</sup>, D. Chromek-Burckhart<sup>30</sup>, M.L. Chu<sup>152</sup>, J. Chudoba<sup>126</sup>,
- L. Chytka<sup>114</sup>, G. Ciapetti<sup>133a,133b</sup>, A.K. Ciftci<sup>4a</sup>, R. Ciftci<sup>4a</sup>, D. Cinca<sup>62</sup>, V. Cindro<sup>74</sup>,
- A. Ciocio<sup>15</sup>, P. Cirkovic<sup>13b</sup>, Z.H. Citron<sup>173</sup>, M. Citterio<sup>90a</sup>, M. Ciubancan<sup>26a</sup>, A. Clark<sup>49</sup>,
- P.J. Clark<sup>46</sup>, R.N. Clarke<sup>15</sup>, W. Cleland<sup>124</sup>, J.C. Clemens<sup>84</sup>, B. Clement<sup>55</sup>,
- C. Clement<sup>147a,147b</sup>, Y. Coadou<sup>84</sup>, M. Cobal<sup>165a,165c</sup>, A. Coccaro<sup>139</sup>, J. Cochran<sup>63</sup>,
- L. Coffey<sup>23</sup>, J.G. Cogan<sup>144</sup>, J. Coggeshall<sup>166</sup>, B. Cole<sup>35</sup>, S. Cole<sup>107</sup>, A.P. Colijn<sup>106</sup>,
- C. Collins-Tooth<sup>53</sup>, J. Collot<sup>55</sup>, T. Colombo<sup>58c</sup>, G. Colon<sup>85</sup>, G. Compostella<sup>100</sup>,
- P. Conde Muiño<sup>125a,125b</sup>, E. Coniavitis<sup>167</sup>, M.C. Conidi<sup>12</sup>, S.H. Connell<sup>146b</sup>, I.A. Connelly<sup>76</sup>,
- S.M. Consonni<sup>90a,90b</sup>, V. Consorti<sup>48</sup>, S. Constantinescu<sup>26a</sup>, C. Conta<sup>120a,120b</sup>, G. Conti<sup>57</sup>,
- F. Conventi<sup>103a,h</sup>, M. Cooke<sup>15</sup>, B.D. Cooper<sup>77</sup>, A.M. Cooper-Sarkar<sup>119</sup>,
- N.J. Cooper-Smith<sup>76</sup>, K. Copic<sup>15</sup>, T. Cornelissen<sup>176</sup>, M. Corradi<sup>20a</sup>, F. Corriveau<sup>86,i</sup>,
- A. Corso-Radu<sup>164</sup>, A. Cortes-Gonzalez<sup>12</sup>, G. Cortiana<sup>100</sup>, G. Costa<sup>90a</sup>, M.J. Costa<sup>168</sup>,
- D. Costanzo<sup>140</sup>, D. Côté<sup>8</sup>, G. Cottin<sup>28</sup>, G. Cowan<sup>76</sup>, B.E. Cox<sup>83</sup>, K. Cranmer<sup>109</sup>, G. Cree<sup>29</sup>,
- S. Crépé-Renaudin<sup>55</sup>, F. Crescioli<sup>79</sup>, M. Crispin Ortuzar<sup>119</sup>, M. Cristinziani<sup>21</sup>,
- G. Crosetti<sup>37a,37b</sup>, C.-M. Cuciuc<sup>26a</sup>, C. Cuenca Almenar<sup>177</sup>, T. Cuhadar Donszelmann<sup>140</sup>,
- J. Cummings<sup>177</sup>, M. Curatolo<sup>47</sup>, C. Cuthbert<sup>151</sup>, H. Czirr<sup>142</sup>, P. Czodrowski<sup>3</sup>,
- Z. Czyczula<sup>177</sup>, S. D'Auria<sup>53</sup>, M. D'Onofrio<sup>73</sup>, M.J. Da Cunha Sargedas De Sousa<sup>125a,125b</sup>,
- C. Da Via<sup>83</sup>, W. Dabrowski<sup>38a</sup>, A. Dafinca<sup>119</sup>, T. Dai<sup>88</sup>, O. Dale<sup>14</sup>, F. Dallaire<sup>94</sup>,
- C. Dallapiccola<sup>85</sup>, M. Dam<sup>36</sup>, A.C. Daniells<sup>18</sup>, M. Dano Hoffmann<sup>137</sup>, V. Dao<sup>105</sup>,
- G. Darbo<sup>50a</sup>, G.L. Darlea<sup>26c</sup>, S. Darmora<sup>8</sup>, J.A. Dassoulas<sup>42</sup>, W. Davey<sup>21</sup>, C. David<sup>170</sup>,
- T. Davidek<sup>128</sup>, E. Davies<sup>119,c</sup>, M. Davies<sup>94</sup>, O. Davignon<sup>79</sup>, A.R. Davison<sup>77</sup>, P. Davison<sup>77</sup>,
- Y. Davygora<sup>58a</sup>, E. Dawe<sup>143</sup>, I. Dawson<sup>140</sup>, R.K. Daya-Ishmukhametova<sup>23</sup>, K. De<sup>8</sup>,
- R. de Asmundis<sup>103a</sup>, S. De Castro<sup>20a,20b</sup>, S. De Cecco<sup>79</sup>, J. de Graat<sup>99</sup>, N. De Groot<sup>105</sup>,
- P. de Jong<sup>106</sup>, C. De La Taille<sup>116</sup>, H. De la Torre<sup>81</sup>, F. De Lorenzi<sup>63</sup>, L. De Nooij<sup>106</sup>,
- D. De Pedis<sup>133a</sup>, A. De Salvo<sup>133a</sup>, U. De Sanctis<sup>165a,165c</sup>, A. De Santo<sup>150</sup>,
- J.B. De Vivie De Regie<sup>116</sup>, G. De Zorzi<sup>133a,133b</sup>, W.J. Dearnaley<sup>71</sup>, R. Debbe<sup>25</sup>,
- C. Debenedetti<sup>46</sup>, B. Dechenaux<sup>55</sup>, D.V. Dedovich<sup>64</sup>, J. Degenhardt<sup>121</sup>, I. Deigaard<sup>106</sup>,
- J. Del Peso<sup>81</sup>, T. Del Prete<sup>123a,123b</sup>, F. Deliot<sup>137</sup>, C.M. Delitzsch<sup>49</sup>, M. Deliyergiyev<sup>74</sup>,
- A. Dell'Acqua<sup>30</sup>, L. Dell'Asta<sup>22</sup>, M. Dell'Orso<sup>123a,123b</sup>, M. Della Pietra<sup>103a,h</sup>,
- D. della Volpe<sup>49</sup>, M. Delmastro<sup>5</sup>, P.A. Delsart<sup>55</sup>, C. Deluca<sup>106</sup>, S. Demers<sup>177</sup>,
- M. Demichev<sup>64</sup>, A. Demilly<sup>79</sup>, S.P. Denisov<sup>129</sup>, D. Derendarz<sup>39</sup>, J.E. Derkaoui<sup>136d</sup>,
- F. Derue<sup>79</sup>, P. Dervan<sup>73</sup>, K. Desch<sup>21</sup>, C. Deterre<sup>42</sup>, P.O. Deviveiros<sup>106</sup>, A. Dewhurst<sup>130</sup>,

- S. Dhaliwal<sup>106</sup>, A. Di Ciaccio<sup>134a,134b</sup>, L. Di Ciaccio<sup>5</sup>, A. Di Domenico<sup>133a,133b</sup>,
- C. Di Donato<sup>103a,103b</sup>, A. Di Girolamo<sup>30</sup>, B. Di Girolamo<sup>30</sup>, A. Di Mattia<sup>153</sup>,
- B. Di Micco<sup>135a,135b</sup>, R. Di Nardo<sup>47</sup>, A. Di Simone<sup>48</sup>, R. Di Sipio<sup>20a,20b</sup>, D. Di Valentino<sup>29</sup>,
- M.A. Diaz<sup>32a</sup>, E.B. Diehl<sup>88</sup>, J. Dietrich<sup>42</sup>, T.A. Dietzsch<sup>58a</sup>, S. Diglio<sup>87</sup>, A. Dimitrievska<sup>13a</sup>,
- J. Dingfelder<sup>21</sup>, C. Dionisi<sup>133a,133b</sup>, P. Dita<sup>26a</sup>, S. Dita<sup>26a</sup>, F. Dittus<sup>30</sup>, F. Djama<sup>84</sup>,
- T. Djobava<sup>51b</sup>, M.A.B. do Vale<sup>24c</sup>, A. Do Valle Wemans<sup>125a,125g</sup>, T.K.O. Doan<sup>5</sup>, D. Dobos<sup>30</sup>,
- E. Dobson<sup>77</sup>, C. Doglioni<sup>49</sup>, T. Doherty<sup>53</sup>, T. Dohmae<sup>156</sup>, J. Dolejsi<sup>128</sup>, Z. Dolezal<sup>128</sup>,
- B.A. Dolgoshein<sup>97,\*</sup>, M. Donadelli<sup>24d</sup>, S. Donati<sup>123a,123b</sup>, P. Dondero<sup>120a,120b</sup>, J. Donini<sup>34</sup>,
- J. Dopke<sup>30</sup>, A. Doria<sup>103a</sup>, A. Dos Anjos<sup>174</sup>, M.T. Dova<sup>70</sup>, A.T. Doyle<sup>53</sup>, M. Dris<sup>10</sup>,
- J. Dubbert<sup>88</sup>, S. Dube<sup>15</sup>, E. Dubreuil<sup>34</sup>, E. Duchovni<sup>173</sup>, G. Duckeck<sup>99</sup>, O.A. Ducu<sup>26a</sup>,
- D. Duda<sup>176</sup>, A. Dudarev<sup>30</sup>, F. Dudziak<sup>63</sup>, L. Duflot<sup>116</sup>, L. Duguid<sup>76</sup>, M. Dührssen<sup>30</sup>,
- M. Dunford<sup>58a</sup>, H. Duran Yildiz<sup>4a</sup>, M. Düren<sup>52</sup>, A. Durglishvili<sup>51b</sup>, M. Dwuznik<sup>38a</sup>,
- M. Dyndal<sup>38a</sup>, J. Ebke<sup>99</sup>, W. Edson<sup>2</sup>, N.C. Edwards<sup>46</sup>, W. Ehrenfeld<sup>21</sup>, T. Eifert<sup>144</sup>,
- G. Eigen<sup>14</sup>, K. Einsweiler<sup>15</sup>, T. Ekelof<sup>167</sup>, M. El Kacimi<sup>136c</sup>, M. Ellert<sup>167</sup>, S. Elles<sup>5</sup>,
- F. Ellinghaus  $^{82},$  N. Ellis  $^{30},$  J. Elmsheuser  $^{99},$  M. Elsing  $^{30},$  D. Emeliyanov  $^{130},$  Y. Enari  $^{156},$
- O.C. Endner<sup>82</sup>, M. Endo<sup>117</sup>, R. Engelmann<sup>149</sup>, J. Erdmann<sup>177</sup>, A. Ereditato<sup>17</sup>,
- D. Eriksson<sup>147a</sup>, G. Ernis<sup>176</sup>, J. Ernst<sup>2</sup>, M. Ernst<sup>25</sup>, J. Ernwein<sup>137</sup>, D. Errede<sup>166</sup>,
- S. Errede<sup>166</sup>, E. Ertel<sup>82</sup>, M. Escalier<sup>116</sup>, H. Esch<sup>43</sup>, C. Escobar<sup>124</sup>, B. Esposito<sup>47</sup>,
- A.I. Etienvre<sup>137</sup>, E. Etzion<sup>154</sup>, H. Evans<sup>60</sup>, L. Fabbri<sup>20a,20b</sup>, G. Facini<sup>30</sup>,
- R.M. Fakhrutdinov<sup>129</sup>, S. Falciano<sup>133a</sup>, Y. Fang<sup>33a</sup>, M. Fanti<sup>90a,90b</sup>, A. Farbin<sup>8</sup>,
- A. Farilla<sup>135a</sup>, T. Faroque<sup>12</sup>, S. Farrell<sup>164</sup>, S.M. Farrington<sup>171</sup>, P. Farthouat<sup>30</sup>, F. Fassi<sup>168</sup>,
- P. Fassnacht<sup>30</sup>, D. Fassouliotis<sup>9</sup>, A. Favareto<sup>50a,50b</sup>, L. Fayard<sup>116</sup>, P. Federic<sup>145a</sup>,
- O.L. Fedin<sup>122</sup>, W. Fedorko<sup>169</sup>, M. Fehling-Kaschek<sup>48</sup>, S. Feigl<sup>30</sup>, L. Feligioni<sup>84</sup>, C. Feng<sup>33d</sup>,
- E.J. Feng<sup>6</sup>, H. Feng<sup>88</sup>, A.B. Fenyuk<sup>129</sup>, S. Fernandez Perez<sup>30</sup>, S. Ferrag<sup>53</sup>, J. Ferrando<sup>53</sup>,
- V. Ferrari<sup>42</sup>, A. Ferrari<sup>167</sup>, P. Ferrari<sup>106</sup>, R. Ferrari<sup>120a</sup>, D.E. Ferreira de Lima<sup>53</sup>,
- A. Ferrer<sup>168</sup>, D. Ferrere<sup>49</sup>, C. Ferretti<sup>88</sup>, A. Ferretto Parodi<sup>50a,50b</sup>, M. Fiascaris<sup>31</sup>,
- F. Fiedler<sup>82</sup>, A. Filipčič<sup>74</sup>, M. Filipuzzi<sup>42</sup>, F. Filthaut<sup>105</sup>, M. Fincke-Keeler<sup>170</sup>,
- K.D. Finelli<sup>151</sup>, M.C.N. Fiolhais<sup>125a,125c</sup>, L. Fiorini<sup>168</sup>, A. Firan<sup>40</sup>, J. Fischer<sup>176</sup>,
- M.J. Fisher<sup>110</sup>, W.C. Fisher<sup>89</sup>, E.A. Fitzgerald<sup>23</sup>, M. Flechl<sup>48</sup>, I. Fleck<sup>142</sup>,
- P. Fleischmann<sup>175</sup>, S. Fleischmann<sup>176</sup>, G.T. Fletcher<sup>140</sup>, G. Fletcher<sup>75</sup>, T. Flick<sup>176</sup>,
- A. Floderus<sup>80</sup>, L.R. Flores Castillo<sup>174</sup>, A.C. Florez Bustos<sup>160b</sup>, M.J. Flowerdew<sup>100</sup>,
- A. Formica<sup>137</sup>, A. Forti<sup>83</sup>, D. Fortin<sup>160a</sup>, D. Fournier<sup>116</sup>, H. Fox<sup>71</sup>, S. Fracchia<sup>12</sup>,
- P. Francavilla<sup>79</sup>, M. Franchini<sup>20a,20b</sup>, S. Franchino<sup>30</sup>, D. Francis<sup>30</sup>, M. Franklin<sup>57</sup>, S. Franz<sup>61</sup>,
- M. Fraternali<sup>120a,120b</sup>, S.T. French<sup>28</sup>, C. Friedrich<sup>42</sup>, F. Friedrich<sup>44</sup>, D. Froidevaux<sup>30</sup>,
- J.A. Frost<sup>28</sup>, C. Fukunaga<sup>157</sup>, E. Fullana Torregrosa<sup>82</sup>, B.G. Fulsom<sup>144</sup>, J. Fuster<sup>168</sup>,
- C. Gabaldon<sup>55</sup>, O. Gabizon<sup>173</sup>, A. Gabrielli<sup>20a,20b</sup>, A. Gabrielli<sup>133a,133b</sup>, S. Gadatsch<sup>106</sup>,
- S. Gadomski<sup>49</sup>, G. Gagliardi<sup>50a,50b</sup>, P. Gagnon<sup>60</sup>, C. Galea<sup>105</sup>, B. Galhardo<sup>125a,125c</sup>,
- E.J. Gallas<sup>119</sup>, V. Gallo<sup>17</sup>, B.J. Gallop<sup>130</sup>, P. Gallus<sup>127</sup>, G. Galster<sup>36</sup>, K.K. Gan<sup>110</sup>,
- R.P. Gandrajula<sup>62</sup>, J. Gao<sup>33b,g</sup>, Y.S. Gao<sup>144,e</sup>, F.M. Garay Walls<sup>46</sup>, F. Garberson<sup>177</sup>,
- C. García 168, J.E. García Navarro 168, M. Garcia-Sciveres 15, R.W. Gardner 31, N. Garelli 144,
- V. Garonne<sup>30</sup>, C. Gatti<sup>47</sup>, G. Gaudio<sup>120a</sup>, B. Gaur<sup>142</sup>, L. Gauthier<sup>94</sup>, P. Gauzzi<sup>133a,133b</sup>,

```
I.L. Gavrilenko<sup>95</sup>, C. Gay<sup>169</sup>, G. Gaycken<sup>21</sup>, E.N. Gazis<sup>10</sup>, P. Ge<sup>33d</sup>, Z. Gecse<sup>169</sup>,
```

- C.N.P. Gee<sup>130</sup>, D.A.A. Geerts<sup>106</sup>, Ch. Geich-Gimbel<sup>21</sup>, K. Gellerstedt<sup>147a,147b</sup>, C. Gemme<sup>50a</sup>,
- A. Gemmell<sup>53</sup>, M.H. Genest<sup>55</sup>, S. Gentile<sup>133a,133b</sup>, M. George<sup>54</sup>, S. George<sup>76</sup>,
- D. Gerbaudo<sup>164</sup>, A. Gershon<sup>154</sup>, H. Ghazlane<sup>136b</sup>, N. Ghodbane<sup>34</sup>, B. Giacobbe<sup>20a</sup>,
- S. Giagu<sup>133a,133b</sup>, V. Giangiobbe<sup>12</sup>, P. Giannetti<sup>123a,123b</sup>, F. Gianotti<sup>30</sup>, B. Gibbard<sup>25</sup>,
- S.M. Gibson<sup>76</sup>, M. Gilchriese<sup>15</sup>, T.P.S. Gillam<sup>28</sup>, D. Gillberg<sup>30</sup>, G. Gilles<sup>34</sup>,
- D.M. Gingrich<sup>3,d</sup>, N. Giokaris<sup>9</sup>, M.P. Giordani<sup>165a,165c</sup>, R. Giordano<sup>103a,103b</sup>, F.M. Giorgi<sup>16</sup>,
- P.F. Giraud<sup>137</sup>, D. Giugni<sup>90a</sup>, C. Giuliani<sup>48</sup>, M. Giulini<sup>58b</sup>, B.K. Gjelsten<sup>118</sup>, I. Gkialas<sup>155,j</sup>
- L.K. Gladilin<sup>98</sup>, C. Glasman<sup>81</sup>, J. Glatzer<sup>30</sup>, P.C.F. Glaysher<sup>46</sup>, A. Glazov<sup>42</sup>, G.L. Glonti<sup>64</sup>,
- M. Goblirsch-Kolb<sup>100</sup>, J.R. Goddard<sup>75</sup>, J. Godfrey<sup>143</sup>, J. Godlewski<sup>30</sup>, C. Goeringer<sup>82</sup>,
- S. Goldfarb<sup>88</sup>, T. Golling<sup>177</sup>, D. Golubkov<sup>129</sup>, A. Gomes<sup>125a,125b,125d</sup>, L.S. Gomez Fajardo<sup>42</sup>,
- R. Gonçalo<sup>125a</sup>, J. Goncalves Pinto Firmino Da Costa<sup>42</sup>, L. Gonella<sup>21</sup>,
- S. González de la Hoz<sup>168</sup>, G. Gonzalez Parra<sup>12</sup>, M.L. Gonzalez Silva<sup>27</sup>, S. Gonzalez-Sevilla<sup>49</sup>,
- L. Goossens<sup>30</sup>, P.A. Gorbounov<sup>96</sup>, H.A. Gordon<sup>25</sup>, I. Gorelov<sup>104</sup>, G. Gorfine<sup>176</sup>, B. Gorini<sup>30</sup>,
- E. Gorini<sup>72a,72b</sup>, A. Gorišek<sup>74</sup>, E. Gornicki<sup>39</sup>, A.T. Goshaw<sup>6</sup>, C. Gössling<sup>43</sup>, M.I. Gostkin<sup>64</sup>,
- M. Gouighri<sup>136a</sup>, D. Goujdami<sup>136c</sup>, M.P. Goulette<sup>49</sup>, A.G. Goussiou<sup>139</sup>, C. Goy<sup>5</sup>,
- S. Gozpinar<sup>23</sup>, H.M.X. Grabas<sup>137</sup>, L. Graber<sup>54</sup>, I. Grabowska-Bold<sup>38a</sup>, P. Grafström<sup>20a,20b</sup>,
- K-J. Grahn<sup>42</sup>, J. Gramling<sup>49</sup>, E. Gramstad<sup>118</sup>, F. Grancagnolo<sup>72a</sup>, S. Grancagnolo<sup>16</sup>,
- V. Grassi<sup>149</sup>, V. Gratchev<sup>122</sup>, H.M. Gray<sup>30</sup>, E. Graziani<sup>135a</sup>, O.G. Grebenyuk<sup>122</sup>,
- Z.D. Greenwood<sup>78,k</sup>, K. Gregersen<sup>36</sup>, I.M. Gregor<sup>42</sup>, P. Grenier<sup>144</sup>, J. Griffiths<sup>8</sup>,
- N. Grigalashvili $^{64},$  A.A. Grillo $^{138},$  K. Grimm $^{71},$  S. Grinstein $^{12,l},$  Ph. Gris $^{34},$
- Y.V. Grishkevich<sup>98</sup>, J.-F. Grivaz<sup>116</sup>, J.P. Grohs<sup>44</sup>, A. Grohsjean<sup>42</sup>, E. Gross<sup>173</sup>,
- J. Grosse-Knetter<sup>54</sup>, G.C. Grossi<sup>134a,134b</sup>, J. Groth-Jensen<sup>173</sup>, Z.J. Grout<sup>150</sup>, K. Grybel<sup>142</sup>,
- L. Guan<sup>33b</sup>, F. Guescini<sup>49</sup>, D. Guest<sup>177</sup>, O. Gueta<sup>154</sup>, C. Guicheney<sup>34</sup>, E. Guido<sup>50a,50b</sup>,
- T. Guillemin<sup>116</sup>, S. Guindon<sup>2</sup>, U. Gul<sup>53</sup>, C. Gumpert<sup>44</sup>, J. Gunther<sup>127</sup>, J. Guo<sup>35</sup>,
- S. Gupta<sup>119</sup>, P. Gutierrez<sup>112</sup>, N.G. Gutierrez Ortiz<sup>53</sup>, C. Gutschow<sup>77</sup>, N. Guttman<sup>154</sup>,
- C. Guyot<sup>137</sup>, C. Gwenlan<sup>119</sup>, C.B. Gwilliam<sup>73</sup>, A. Haas<sup>109</sup>, C. Haber<sup>15</sup>, H.K. Hadavand<sup>8</sup>,
- N. Haddad<sup>136e</sup>, P. Haefner<sup>21</sup>, S. Hageboeck<sup>21</sup>, Z. Hajduk<sup>39</sup>, H. Hakobyan<sup>178</sup>, M. Haleem<sup>42</sup>,
- D. Hall<sup>119</sup>, G. Halladjian<sup>89</sup>, K. Hamacher<sup>176</sup>, P. Hamal<sup>114</sup>, K. Hamano<sup>87</sup>, M. Hamer<sup>54</sup>,
- A. Hamilton<sup>146a</sup>, S. Hamilton<sup>162</sup>, P.G. Hamnett<sup>42</sup>, L. Han<sup>33b</sup>, K. Hanagaki<sup>117</sup>,
- K. Hanawa<sup>156</sup>, M. Hance<sup>15</sup>, P. Hanke<sup>58a</sup>, J.R. Hansen<sup>36</sup>, J.B. Hansen<sup>36</sup>, J.D. Hansen<sup>36</sup>
- P.H. Hansen<sup>36</sup>, K. Hara<sup>161</sup>, A.S. Hard<sup>174</sup>, T. Harenberg<sup>176</sup>, S. Harkusha<sup>91</sup>, D. Harper<sup>88</sup>,
- R.D. Harrington<sup>46</sup>, O.M. Harris<sup>139</sup>, P.F. Harrison<sup>171</sup>, F. Hartjes<sup>106</sup>, S. Hasegawa<sup>102</sup>,
- Y. Hasegawa<sup>141</sup>, A Hasib<sup>112</sup>, S. Hassani<sup>137</sup>, S. Haug<sup>17</sup>, M. Hauschild<sup>30</sup>, R. Hauser<sup>89</sup>,
- M. Havranek<sup>126</sup>, C.M. Hawkes<sup>18</sup>, R.J. Hawkings<sup>30</sup>, A.D. Hawkins<sup>80</sup>, T. Hayashi<sup>161</sup>,
- D. Hayden<sup>89</sup>, C.P. Hays<sup>119</sup>, H.S. Hayward<sup>73</sup>, S.J. Haywood<sup>130</sup>, S.J. Head<sup>18</sup>, T. Heck<sup>82</sup>,
- V. Hedberg<sup>80</sup>, L. Heelan<sup>8</sup>, S. Heim<sup>121</sup>, T. Heim<sup>176</sup>, B. Heinemann<sup>15</sup>, L. Heinrich<sup>109</sup>,
- S. Heisterkamp<sup>36</sup>, J. Hejbal<sup>126</sup>, L. Helary<sup>22</sup>, C. Heller<sup>99</sup>, M. Heller<sup>30</sup>, S. Hellman<sup>147a,147b</sup>,
- D. Hellmich<sup>21</sup>, C. Helsens<sup>30</sup>, J. Henderson<sup>119</sup>, R.C.W. Henderson<sup>71</sup>, C. Hengler<sup>42</sup>,
- A. Henrichs<sup>177</sup>, A.M. Henriques Correia<sup>30</sup>, S. Henrot-Versille<sup>116</sup>, C. Hensel<sup>54</sup>,
- G.H. Herbert<sup>16</sup>, Y. Hernández Jiménez<sup>168</sup>, R. Herrberg-Schubert<sup>16</sup>, G. Herten<sup>48</sup>,

- R. Hertenberger<sup>99</sup>, L. Hervas<sup>30</sup>, G.G. Hesketh<sup>77</sup>, N.P. Hessey<sup>106</sup>, R. Hickling<sup>75</sup>,
- E. Higón-Rodriguez<sup>168</sup>, J.C. Hill<sup>28</sup>, K.H. Hiller<sup>42</sup>, S. Hillert<sup>21</sup>, S.J. Hillier<sup>18</sup>, I. Hinchliffe<sup>15</sup>,
- E. Hines<sup>121</sup>, M. Hirose<sup>117</sup>, D. Hirschbuehl<sup>176</sup>, J. Hobbs<sup>149</sup>, N. Hod<sup>106</sup>, M.C. Hodgkinson<sup>140</sup>,
- P. Hodgson<sup>140</sup>, A. Hoecker<sup>30</sup>, M.R. Hoeferkamp<sup>104</sup>, J. Hoffman<sup>40</sup>, D. Hoffmann<sup>84</sup>,
- J.I. Hofmann<sup>58a</sup>, M. Hohlfeld<sup>82</sup>, T.R. Holmes<sup>15</sup>, T.M. Hong<sup>121</sup>,
- L. Hooft van Huysduynen<sup>109</sup>, J-Y. Hostachy<sup>55</sup>, S. Hou<sup>152</sup>, A. Hoummada<sup>136a</sup>, J. Howard<sup>119</sup>,
- J. Howarth<sup>42</sup>, M. Hrabovsky<sup>114</sup>, I. Hristova<sup>16</sup>, J. Hrivnac<sup>116</sup>, T. Hryn'ova<sup>5</sup>, P.J. Hsu<sup>82</sup>,
- S.-C. Hsu<sup>139</sup>, D. Hu<sup>35</sup>, X. Hu<sup>25</sup>, Y. Huang<sup>146c</sup>, Z. Hubacek<sup>30</sup>, F. Hubaut<sup>84</sup>, F. Huegging<sup>21</sup>,
- T.B. Huffman<sup>119</sup>, E.W. Hughes<sup>35</sup>, G. Hughes<sup>71</sup>, M. Huhtinen<sup>30</sup>, T.A. Hülsing<sup>82</sup>,
- M. Hurwitz<sup>15</sup>, N. Huseynov<sup>64,b</sup>, J. Huston<sup>89</sup>, J. Huth<sup>57</sup>, G. Iacobucci<sup>49</sup>, G. Iakovidis<sup>10</sup>,
- I. Ibragimov<sup>142</sup>, L. Iconomidou-Fayard<sup>116</sup>, J. Idarraga<sup>116</sup>, E. Ideal<sup>177</sup>, P. Iengo<sup>103a</sup>,
- O. Igonkina<sup>106</sup>, T. Iizawa<sup>172</sup>, Y. Ikegami<sup>65</sup>, K. Ikematsu<sup>142</sup>, M. Ikeno<sup>65</sup>, D. Iliadis<sup>155</sup>,
- N. Ilic<sup>159</sup>, Y. Inamaru<sup>66</sup>, T. Ince<sup>100</sup>, P. Ioannou<sup>9</sup>, M. Iodice<sup>135a</sup>, K. Iordanidou<sup>9</sup>,
- V. Ippolito<sup>57</sup>, A. Irles Quiles<sup>168</sup>, C. Isaksson<sup>167</sup>, M. Ishino<sup>67</sup>, M. Ishitsuka<sup>158</sup>,
- R. Ishmukhametov<sup>110</sup>, C. Issever<sup>119</sup>, S. Istin<sup>19a</sup>, J.M. Iturbe Ponce<sup>83</sup>, A.V. Ivashin<sup>129</sup>,
- W. Iwanski<sup>39</sup>, H. Iwasaki<sup>65</sup>, J.M. Izen<sup>41</sup>, V. Izzo<sup>103a</sup>, B. Jackson<sup>121</sup>, J.N. Jackson<sup>73</sup>,
- M. Jackson<sup>73</sup>, P. Jackson<sup>1</sup>, M.R. Jaekel<sup>30</sup>, V. Jain<sup>2</sup>, K. Jakobs<sup>48</sup>, S. Jakobsen<sup>36</sup>,
- T. Jakoubek<sup>126</sup>, J. Jakubek<sup>127</sup>, D.O. Jamin<sup>152</sup>, D.K. Jana<sup>78</sup>, E. Jansen<sup>77</sup>, H. Jansen<sup>30</sup>,
- J. Janssen<sup>21</sup>, M. Janus<sup>171</sup>, G. Jarlskog<sup>80</sup>, T. Javůrek<sup>48</sup>, L. Jeanty<sup>15</sup>, G.-Y. Jeng<sup>151</sup>,
- D. Jennens<sup>87</sup>, P. Jenni<sup>48,m</sup>, J. Jentzsch<sup>43</sup>, C. Jeske<sup>171</sup>, S. Jézéquel<sup>5</sup>, H. Ji<sup>174</sup>, W. Ji<sup>82</sup>,
- J. Jia<sup>149</sup>, Y. Jiang<sup>33b</sup>, M. Jimenez Belenguer<sup>42</sup>, S. Jin<sup>33a</sup>, A. Jinaru<sup>26a</sup>, O. Jinnouchi<sup>158</sup>
- M.D. Joergensen<sup>36</sup>, K.E. Johansson<sup>147a</sup>, P. Johansson<sup>140</sup>, K.A. Johns<sup>7</sup>, K. Jon-And<sup>147a,147b</sup>
- G. Jones<sup>171</sup>, R.W.L. Jones<sup>71</sup>, T.J. Jones<sup>73</sup>, J. Jongmanns<sup>58a</sup>, P.M. Jorge<sup>125a,125b</sup>,
- K.D. Joshi $^{83},$  J. Jovicevic  $^{148},$  X. Ju $^{174},$  C.A. Jung  $^{43},$  R.M. Jungst  $^{30},$  P. Jussel  $^{61},$
- A. Juste Rozas<sup>12,l</sup>, M. Kaci<sup>168</sup>, A. Kaczmarska<sup>39</sup>, M. Kado<sup>116</sup>, H. Kagan<sup>110</sup>, M. Kagan<sup>144</sup>,
- E. Kajomovitz<sup>45</sup>, S. Kama<sup>40</sup>, N. Kanaya<sup>156</sup>, M. Kaneda<sup>30</sup>, S. Kaneti<sup>28</sup>, T. Kanno<sup>158</sup>,
- V.A. Kantserov<sup>97</sup>, J. Kanzaki<sup>65</sup>, B. Kaplan<sup>109</sup>, A. Kapliy<sup>31</sup>, D. Kar<sup>53</sup>, K. Karakostas<sup>10</sup>,
- N. Karastathis<sup>10</sup>, M. Karnevskiy<sup>82</sup>, S.N. Karpov<sup>64</sup>, K. Karthik<sup>109</sup>, V. Kartvelishvili<sup>71</sup>,
- A.N. Karyukhin<sup>129</sup>, L. Kashif<sup>174</sup>, G. Kasieczka<sup>58b</sup>, R.D. Kass<sup>110</sup>, A. Kastanas<sup>14</sup>,
- Y. Kataoka<sup>156</sup>, A. Katre<sup>49</sup>, J. Katzy<sup>42</sup>, V. Kaushik<sup>7</sup>, K. Kawagoe<sup>69</sup>, T. Kawamoto<sup>156</sup>,
- G. Kawamura<sup>54</sup>, S. Kazama<sup>156</sup>, V.F. Kazanin<sup>108</sup>, M.Y. Kazarinov<sup>64</sup>, R. Keeler<sup>170</sup>,
- P.T. Keener<sup>121</sup>, R. Kehoe<sup>40</sup>, M. Keil<sup>54</sup>, J.S. Keller<sup>42</sup>, H. Keoshkerian<sup>5</sup>, O. Kepka<sup>126</sup>,
- B.P. Kerševan<sup>74</sup>, S. Kersten<sup>176</sup>, K. Kessoku<sup>156</sup>, J. Keung<sup>159</sup>, F. Khalil-zada<sup>11</sup>,
- H. Khandanyan<sup>147a,147b</sup>, A. Khanov<sup>113</sup>, A. Khodinov<sup>97</sup>, A. Khomich<sup>58a</sup>, T.J. Khoo<sup>28</sup>,
- G. Khoriauli<sup>21</sup>, A. Khoroshilov<sup>176</sup>, V. Khovanskiy<sup>96</sup>, E. Khramov<sup>64</sup>, J. Khubua<sup>51b</sup>,
- H.Y. Kim<sup>8</sup>, H. Kim<sup>147a,147b</sup>, S.H. Kim<sup>161</sup>, N. Kimura<sup>172</sup>, O. Kind<sup>16</sup>, B.T. King<sup>73</sup>,
- M.  $King^{168}$ , R.S.B.  $King^{119}$ , S.B.  $King^{169}$ , J.  $Kirk^{130}$ , A.E.  $Kiryunin^{100}$ , T.  $Kishimoto^{66}$ ,
- D. Kisielewska<sup>38a</sup>, F. Kiss<sup>48</sup>, T. Kitamura<sup>66</sup>, T. Kittelmann<sup>124</sup>, K. Kiuchi<sup>161</sup>, E. Kladiva<sup>145b</sup>,
- M. Klein<sup>73</sup>, U. Klein<sup>73</sup>, K. Kleinknecht<sup>82</sup>, P. Klimek<sup>147a,147b</sup>, A. Klimentov<sup>25</sup>,
- R. Klingenberg<sup>43</sup>, J.A. Klinger<sup>83</sup>, E.B. Klinkby<sup>36</sup>, T. Klioutchnikova<sup>30</sup>, P.F. Klok<sup>105</sup>,
- E.-E. Kluge<sup>58a</sup>, P. Kluit<sup>106</sup>, S. Kluth<sup>100</sup>, E. Kneringer<sup>61</sup>, E.B.F.G. Knoops<sup>84</sup>, A. Knue<sup>53</sup>,

- T. Kobayashi<sup>156</sup>, M. Kobel<sup>44</sup>, M. Kocian<sup>144</sup>, P. Kodys<sup>128</sup>, P. Koevesarki<sup>21</sup>, T. Koffas<sup>29</sup>,
- E. Koffeman<sup>106</sup>, L.A. Kogan<sup>119</sup>, S. Kohlmann<sup>176</sup>, Z. Kohout<sup>127</sup>, T. Kohriki<sup>65</sup>, T. Koi<sup>144</sup>,
- H. Kolanoski<sup>16</sup>, I. Koletsou<sup>5</sup>, J. Koll<sup>89</sup>, A.A. Komar<sup>95,\*</sup>, Y. Komori<sup>156</sup>, T. Kondo<sup>65</sup>,
- N. Kondrashova<sup>42</sup>, K. Köneke<sup>48</sup>, A.C. König<sup>105</sup>, S. König<sup>82</sup>, T. Kono<sup>65,n</sup>, R. Konoplich<sup>109,o</sup>,
- N. Konstantinidis<sup>77</sup>, R. Kopeliansky<sup>153</sup>, S. Koperny<sup>38a</sup>, L. Köpke<sup>82</sup>, A.K. Kopp<sup>48</sup>,
- K. Korcyl<sup>39</sup>, K. Kordas<sup>155</sup>, A. Korn<sup>77</sup>, A.A. Korol<sup>108</sup>, I. Korolkov<sup>12</sup>, E.V. Korolkova<sup>140</sup>,
- V.A. Korotkov<sup>129</sup>, O. Kortner<sup>100</sup>, S. Kortner<sup>100</sup>, V.V. Kostyukhin<sup>21</sup>, S. Kotov<sup>100</sup>,
- V.M. Kotov<sup>64</sup>, A. Kotwal<sup>45</sup>, C. Kourkoumelis<sup>9</sup>, V. Kouskoura<sup>155</sup>, A. Koutsman<sup>160a</sup>,
- R. Kowalewski<sup>170</sup>, T.Z. Kowalski<sup>38a</sup>, W. Kozanecki<sup>137</sup>, A.S. Kozhin<sup>129</sup>, V. Kral<sup>127</sup>,
- V.A. Kramarenko<sup>98</sup>, G. Kramberger<sup>74</sup>, D. Krasnopevtsev<sup>97</sup>, M.W. Krasny<sup>79</sup>,
- A. Krasznahorkay<sup>30</sup>, J.K. Kraus<sup>21</sup>, A. Kravchenko<sup>25</sup>, S. Kreiss<sup>109</sup>, M. Kretz<sup>58c</sup>,
- J. Kretzschmar<sup>73</sup>, K. Kreutzfeldt<sup>52</sup>, P. Krieger<sup>159</sup>, K. Kroeninger<sup>54</sup>, H. Kroha<sup>100</sup>,
- J. Kroll<sup>121</sup>, J. Kroseberg<sup>21</sup>, J. Krstic<sup>13a</sup>, U. Kruchonak<sup>64</sup>, H. Krüger<sup>21</sup>, T. Kruker<sup>17</sup>,
- N. Krumnack<sup>63</sup>, Z.V. Krumshteyn<sup>64</sup>, A. Kruse<sup>174</sup>, M.C. Kruse<sup>45</sup>, M. Kruskal<sup>22</sup>,
- T. Kubota<sup>87</sup>, S. Kuday<sup>4a</sup>, S. Kuehn<sup>48</sup>, A. Kugel<sup>58c</sup>, A. Kuhl<sup>138</sup>, T. Kuhl<sup>42</sup>, V. Kukhtin<sup>64</sup>,
- Y. Kulchitsky $^{91},$ S. Kuleshov $^{32\mathrm{b}},$ M. Kuna $^{133\mathrm{a},133\mathrm{b}},$ J. Kunkle $^{121},$ A. Kupco $^{126},$
- H. Kurashige<sup>66</sup>, Y.A. Kurochkin<sup>91</sup>, R. Kurumida<sup>66</sup>, V. Kus<sup>126</sup>, E.S. Kuwertz<sup>148</sup>,
- M. Kuze<sup>158</sup>, J. Kvita<sup>143</sup>, A. La Rosa<sup>49</sup>, L. La Rotonda<sup>37a,37b</sup>, L. Labarga<sup>81</sup>, C. Lacasta<sup>168</sup>,
- F. Lacava<sup>133a,133b</sup>, J. Lacey<sup>29</sup>, H. Lacker<sup>16</sup>, D. Lacour<sup>79</sup>, V.R. Lacuesta<sup>168</sup>, E. Ladygin<sup>64</sup>,
- R. Lafaye<sup>5</sup>, B. Laforge<sup>79</sup>, T. Lagouri<sup>177</sup>, S. Lai<sup>48</sup>, H. Laier<sup>58a</sup>, L. Lambourne<sup>77</sup>,
- S. Lammers<sup>60</sup>, C.L. Lampen<sup>7</sup>, W. Lampl<sup>7</sup>, E. Lançon<sup>137</sup>, U. Landgraf<sup>48</sup>, M.P.J. Landon<sup>75</sup>,
- V.S. Lang<sup>58a</sup>, C. Lange<sup>42</sup>, A.J. Lankford<sup>164</sup>, F. Lanni<sup>25</sup>, K. Lantzsch<sup>30</sup>, A. Lanza<sup>120a</sup>,
- S. Laplace<sup>79</sup>, C. Lapoire<sup>21</sup>, J.F. Laporte<sup>137</sup>, T. Lari<sup>90a</sup>, M. Lassnig<sup>30</sup>, P. Laurelli<sup>47</sup>,
- V. Lavorini<sup>37a,37b</sup>, W. Lavrijsen<sup>15</sup>, A.T. Law<sup>138</sup>, P. Laycock<sup>73</sup>, B.T. Le<sup>55</sup>, O. Le Dortz<sup>79</sup>,
- E. Le Guirriec<sup>84</sup>, E. Le Menedeu<sup>12</sup>, T. LeCompte<sup>6</sup>, F. Ledroit-Guillon<sup>55</sup>, C.A. Lee<sup>152</sup>,
- H. Lee<sup>106</sup>, J.S.H. Lee<sup>117</sup>, S.C. Lee<sup>152</sup>, L. Lee<sup>177</sup>, G. Lefebvre<sup>79</sup>, M. Lefebvre<sup>170</sup>, F. Legger<sup>99</sup>
- C. Leggett<sup>15</sup>, A. Lehan<sup>73</sup>, M. Lehmacher<sup>21</sup>, G. Lehmann Miotto<sup>30</sup>, X. Lei<sup>7</sup>, A.G. Leister<sup>177</sup>,
- M.A.L. Leite<sup>24d</sup>, R. Leitner<sup>128</sup>, D. Lellouch<sup>173</sup>, B. Lemmer<sup>54</sup>, K.J.C. Leney<sup>77</sup>, T. Lenz<sup>106</sup>,
- G. Lenzen<sup>176</sup>, B. Lenzi<sup>30</sup>, R. Leone<sup>7</sup>, K. Leonhardt<sup>44</sup>, S. Leontsinis<sup>10</sup>, C. Leroy<sup>94</sup>,
- C.G. Lester<sup>28</sup>, C.M. Lester<sup>121</sup>, J. Levêque<sup>5</sup>, D. Levin<sup>88</sup>, L.J. Levinson<sup>173</sup>, M. Levy<sup>18</sup>,
- A. Lewis<sup>119</sup>, G.H. Lewis<sup>109</sup>, A.M. Leyko<sup>21</sup>, M. Leyton<sup>41</sup>, B. Li<sup>33b,p</sup>, B. Li<sup>84</sup>, H. Li<sup>149</sup>,
- $\text{H.L. Li}^{31}$ , S.  $\text{Li}^{45}$ , X.  $\text{Li}^{88}$ , Y.  $\text{Li}^{116,q}$ , Z.  $\text{Liang}^{119,r}$ , H.  $\text{Liao}^{34}$ , B.  $\text{Liberti}^{134a}$ , P.  $\text{Lichard}^{30}$ ,
- K. Lie<sup>166</sup>, J. Liebal<sup>21</sup>, W. Liebig<sup>14</sup>, C. Limbach<sup>21</sup>, A. Limosani<sup>87</sup>, M. Limper<sup>62</sup>,
- S.C. Lin<sup>152,8</sup>, F. Linde<sup>106</sup>, B.E. Lindquist<sup>149</sup>, J.T. Linnemann<sup>89</sup>, E. Lipeles<sup>121</sup>,
- A. Lipniacka<sup>14</sup>, M. Lisovyi<sup>42</sup>, T.M. Liss<sup>166</sup>, D. Lissauer<sup>25</sup>, A. Lister<sup>169</sup>, A.M. Litke<sup>138</sup>,
- B. Liu<sup>152</sup>, D. Liu<sup>152</sup>, J.B. Liu<sup>33b</sup>, K. Liu<sup>33b</sup>, L. Liu<sup>88</sup>, M. Liu<sup>45</sup>, M. Liu<sup>33b</sup>, Y. Liu<sup>33b</sup>,
- M. Livan<sup>120a,120b</sup>, S.S.A. Livermore<sup>119</sup>, A. Lleres<sup>55</sup>, J. Llorente Merino<sup>81</sup>, S.L. Lloyd<sup>75</sup>,
- F. Lo Sterzo<sup>152</sup>, E. Lobodzinska<sup>42</sup>, P. Loch<sup>7</sup>, W.S. Lockman<sup>138</sup>, T. Loddenkoetter<sup>21</sup>,
- F.K. Loebinger<sup>83</sup>, A.E. Loevschall-Jensen<sup>36</sup>, A. Loginov<sup>177</sup>, C.W. Loh<sup>169</sup>, T. Lohse<sup>16</sup>,
- K. Lohwasser<sup>48</sup>, M. Lokajicek<sup>126</sup>, V.P. Lombardo<sup>5</sup>, J.D. Long<sup>88</sup>, R.E. Long<sup>71</sup>,
- L. Longo<sup>72a,72b</sup>, L. Lopes<sup>125a</sup>, D. Lopez Mateos<sup>57</sup>, B. Lopez Paredes<sup>140</sup>, J. Lorenz<sup>99</sup>,

- N. Lorenzo Martinez<sup>60</sup>, M. Losada<sup>163</sup>, P. Loscutoff<sup>15</sup>, X. Lou<sup>41</sup>, A. Lounis<sup>116</sup>, J. Love<sup>6</sup>,
- P.A. Love<sup>71</sup>, A.J. Lowe<sup>144,e</sup>, F. Lu<sup>33a</sup>, H.J. Lubatti<sup>139</sup>, C. Luci<sup>133a,133b</sup>, A. Lucotte<sup>55</sup>,
- F. Luehring<sup>60</sup>, W. Lukas<sup>61</sup>, L. Luminari<sup>133a</sup>, O. Lundberg<sup>147a,147b</sup>, B. Lund-Jensen<sup>148</sup>,
- M. Lungwitz<sup>82</sup>, D. Lynn<sup>25</sup>, R. Lysak<sup>126</sup>, E. Lytken<sup>80</sup>, H. Ma<sup>25</sup>, L.L. Ma<sup>33d</sup>,
- G. Maccarrone<sup>47</sup>, A. Macchiolo<sup>100</sup>, B. Maček<sup>74</sup>, J. Machado Miguens<sup>125a,125b</sup>, D. Macina<sup>30</sup>,
- D. Madaffari<sup>84</sup>, R. Madar<sup>48</sup>, H.J. Maddocks<sup>71</sup>, W.F. Mader<sup>44</sup>, A. Madsen<sup>167</sup>, M. Maeno<sup>8</sup>,
- T. Maeno<sup>25</sup>, E. Magradze<sup>54</sup>, K. Mahboubi<sup>48</sup>, J. Mahlstedt<sup>106</sup>, S. Mahmoud<sup>73</sup>, C. Maiani<sup>137</sup>,
- C. Maidantchik<sup>24a</sup>, A. Maio<sup>125a,125b,125d</sup>, S. Majewski<sup>115</sup>, Y. Makida<sup>65</sup>, N. Makovec<sup>116</sup>,
- P. Mal<sup>137,u</sup>, B. Malaescu<sup>79</sup>, Pa. Malecki<sup>39</sup>, V.P. Maleev<sup>122</sup>, F. Malek<sup>55</sup>, U. Mallik<sup>62</sup>,
- D. Malon<sup>6</sup>, C. Malone<sup>144</sup>, S. Maltezos<sup>10</sup>, V.M. Malyshev<sup>108</sup>, S. Malyukov<sup>30</sup>, J. Mamuzic<sup>13b</sup>,
- B. Mandelli<sup>30</sup>, L. Mandelli<sup>90a</sup>, I. Mandić<sup>74</sup>, R. Mandrysch<sup>62</sup>, J. Maneira<sup>125a,125b</sup>,
- A. Manfredini<sup>100</sup>, L. Manhaes de Andrade Filho<sup>24b</sup>, J.A. Manjarres Ramos<sup>160b</sup>, A. Mann<sup>99</sup>,
- P.M. Manning<sup>138</sup>, A. Manousakis-Katsikakis<sup>9</sup>, B. Mansoulie<sup>137</sup>, R. Mantifel<sup>86</sup>, L. Mapelli<sup>30</sup>,
- L. March<sup>168</sup>, J.F. Marchand<sup>29</sup>, G. Marchiori<sup>79</sup>, M. Marcisovsky<sup>126</sup>, C.P. Marino<sup>170</sup>,
- C.N. Marques<sup>125a</sup>, F. Marroquim<sup>24a</sup>, S.P. Marsden<sup>83</sup>, Z. Marshall<sup>15</sup>, L.F. Marti<sup>17</sup>,
- S. Marti-Garcia<sup>168</sup>, B. Martin<sup>30</sup>, B. Martin<sup>89</sup>, J.P. Martin<sup>94</sup>, T.A. Martin<sup>171</sup>, V.J. Martin<sup>46</sup>,
- B. Martin dit Latour<sup>14</sup>, H. Martinez<sup>137</sup>, M. Martinez<sup>12,l</sup>, S. Martin-Haugh<sup>130</sup>,
- A.C. Martyniuk<sup>77</sup>, M. Marx<sup>139</sup>, F. Marzano<sup>133a</sup>, A. Marzin<sup>30</sup>, L. Masetti<sup>82</sup>, T. Mashimo<sup>156</sup>,
- R. Mashinistov<sup>95</sup>, J. Masik<sup>83</sup>, A.L. Maslennikov<sup>108</sup>, I. Massa<sup>20a,20b</sup>, N. Massol<sup>5</sup>,
- P. Mastrandrea<sup>149</sup>, A. Mastroberardino<sup>37a,37b</sup>, T. Masubuchi<sup>156</sup>, P. Matricon<sup>116</sup>,
- H. Matsunaga<sup>156</sup>, T. Matsushita<sup>66</sup>, P. Mättig<sup>176</sup>, S. Mättig<sup>42</sup>, J. Mattmann<sup>82</sup>, J. Maurer<sup>26a</sup>,
- S.J. Maxfield<sup>73</sup>, D.A. Maximov<sup>108,f</sup>, R. Mazini<sup>152</sup>, L. Mazzaferro<sup>134a,134b</sup>,
- G. Mc Goldrick<sup>159</sup>, S.P. Mc Kee<sup>88</sup>, A. McCarn<sup>88</sup>, R.L. McCarthy<sup>149</sup>, T.G. McCarthy<sup>29</sup>,
- $\rm N.A.\ McCubbin^{130},\ K.W.\ McFarlane^{56,*},\ J.A.\ Mcfayden^{77},\ G.\ Mchedlidze^{54},$
- T. Mclaughlan<sup>18</sup>, S.J. McMahon<sup>130</sup>, R.A. McPherson<sup>170,i</sup>, A. Meade<sup>85</sup>, J. Mechnich<sup>106</sup>,
- M. Medinnis<sup>42</sup>, S. Meehan<sup>31</sup>, R. Meera-Lebbai<sup>112</sup>, S. Mehlhase<sup>36</sup>, A. Mehta<sup>73</sup>, K. Meier<sup>58a</sup>,
- C. Meineck<sup>99</sup>, B. Meirose<sup>80</sup>, C. Melachrinos<sup>31</sup>, B.R. Mellado Garcia<sup>146c</sup>, F. Meloni<sup>90a,90b</sup>,
- A. Mengarelli<sup>20a,20b</sup>, S. Menke<sup>100</sup>, E. Meoni<sup>162</sup>, K.M. Mercurio<sup>57</sup>, S. Mergelmeyer<sup>21</sup>,
- N. Meric $^{137}$ , P. Mermod $^{49}$ , L. Merola $^{103a,103b}$ , C. Meroni $^{90a}$ , F.S. Merritt $^{31}$ , H. Merritt $^{110}$ ,
- A. Messina<sup>30,v</sup>, J. Metcalfe<sup>25</sup>, A.S. Mete<sup>164</sup>, C. Meyer<sup>82</sup>, C. Meyer<sup>31</sup>, J-P. Meyer<sup>137</sup>,
- J. Meyer<sup>30</sup>, R.P. Middleton<sup>130</sup>, S. Migas<sup>73</sup>, L. Mijović<sup>137</sup>, G. Mikenberg<sup>173</sup>,
- M. Mikestikova<sup>126</sup>, M. Mikuž<sup>74</sup>, D.W. Miller<sup>31</sup>, C. Mills<sup>46</sup>, A. Milov<sup>173</sup>,
- D.A. Milstead<sup>147a,147b</sup>, D. Milstein<sup>173</sup>, A.A. Minaenko<sup>129</sup>, M. Miñano Moya<sup>168</sup>,
- I.A. Minashvili<sup>64</sup>, A.I. Mincer<sup>109</sup>, B. Mindur<sup>38a</sup>, M. Mineev<sup>64</sup>, Y. Ming<sup>174</sup>, L.M. Mir<sup>12</sup>,
- G. Mirabelli<sup>133a</sup>, T. Mitani<sup>172</sup>, J. Mitrevski<sup>99</sup>, V.A. Mitsou<sup>168</sup>, S. Mitsui<sup>65</sup>, A. Miucci<sup>49</sup>,
- P.S. Miyagawa<sup>140</sup>, J.U. Mjörnmark<sup>80</sup>, T. Moa<sup>147a,147b</sup>, K. Mochizuki<sup>84</sup>, V. Moeller<sup>28</sup>,
- 1.5. Miyagawa , 5.0. Mjorimiark , 1. Moa , 1. Mocinzuki , v. Mocinz
- S. Mohapatra<sup>35</sup>, W. Mohr<sup>48</sup>, S. Molander<sup>147a,147b</sup>, R. Moles-Valls<sup>168</sup>, K. Mönig<sup>42</sup>,
- C. Monini<sup>55</sup>, J. Monk<sup>36</sup>, E. Monnier<sup>84</sup>, J. Montejo Berlingen<sup>12</sup>, F. Monticelli<sup>70</sup>,
- S. Monzani<sup>133a,133b</sup>, R.W. Moore<sup>3</sup>, C. Mora Herrera<sup>49</sup>, A. Moraes<sup>53</sup>, N. Morange<sup>62</sup>,
- J. Morel<sup>54</sup>, D. Moreno<sup>82</sup>, M. Moreno Llácer<sup>54</sup>, P. Morettini<sup>50a</sup>, M. Morgenstern<sup>44</sup>,
- M. Morii<sup>57</sup>, S. Moritz<sup>82</sup>, A.K. Morley<sup>148</sup>, G. Mornacchi<sup>30</sup>, J.D. Morris<sup>75</sup>, L. Morvaj<sup>102</sup>,

- H.G. Moser<sup>100</sup>, M. Mosidze<sup>51b</sup>, J. Moss<sup>110</sup>, R. Mount<sup>144</sup>, E. Mountricha<sup>25</sup>,
- S.V. Mouraviev<sup>95,\*</sup>, E.J.W. Moyse<sup>85</sup>, S.G. Muanza<sup>84</sup>, R.D. Mudd<sup>18</sup>, F. Mueller<sup>58a</sup>,
- J. Mueller<sup>124</sup>, K. Mueller<sup>21</sup>, T. Mueller<sup>28</sup>, T. Mueller<sup>82</sup>, D. Muenstermann<sup>49</sup>, Y. Munwes<sup>154</sup>,
- J.A. Murillo Quijada<sup>18</sup>, W.J. Murray<sup>171,c</sup>, H. Musheghyan<sup>54</sup>, E. Musto<sup>153</sup>,
- A.G. Myagkov<sup>129,w</sup>, M. Myska<sup>126</sup>, O. Nackenhorst<sup>54</sup>, J. Nadal<sup>54</sup>, K. Nagai<sup>61</sup>, R. Nagai<sup>158</sup>,
- Y. Nagai<sup>84</sup>, K. Nagano<sup>65</sup>, A. Nagarkar<sup>110</sup>, Y. Nagasaka<sup>59</sup>, M. Nagel<sup>100</sup>, A.M. Nairz<sup>30</sup>,
- Y. Nakahama<sup>30</sup>, K. Nakamura<sup>65</sup>, T. Nakamura<sup>156</sup>, I. Nakano<sup>111</sup>, H. Namasivayam<sup>41</sup>,
- G. Nanava<sup>21</sup>, R. Narayan<sup>58b</sup>, T. Nattermann<sup>21</sup>, T. Naumann<sup>42</sup>, G. Navarro<sup>163</sup>, R. Nayyar<sup>7</sup>,
- $\rm H.A.\ Neal^{88},\ P.Yu.\ Nechaeva^{95},\ T.J.\ Neep^{83},\ A.\ Negrii^{120a,120b},\ G.\ Negrii^{30},\ M.\ Negrini^{20a},$
- S. Nektarijevic<sup>49</sup>, A. Nelson<sup>164</sup>, T.K. Nelson<sup>144</sup>, S. Nemecek<sup>126</sup>, P. Nemethy<sup>109</sup>,
- A.A. Nepomuceno<sup>24a</sup>, M. Nessi<sup>30,x</sup>, M.S. Neubauer<sup>166</sup>, M. Neumann<sup>176</sup>, R.M. Neves<sup>109</sup>,
- P. Nevski<sup>25</sup>, F.M. Newcomer<sup>121</sup>, P.R. Newman<sup>18</sup>, D.H. Nguyen<sup>6</sup>, R.B. Nickerson<sup>119</sup>,
- R. Nicolaidou<sup>137</sup>, B. Nicquevert<sup>30</sup>, J. Nielsen<sup>138</sup>, N. Nikiforou<sup>35</sup>, A. Nikiforov<sup>16</sup>,
- V. Nikolaenko<sup>129,w</sup>, I. Nikolic-Audit<sup>79</sup>, K. Nikolics<sup>49</sup>, K. Nikolopoulos<sup>18</sup>, P. Nilsson<sup>8</sup>,
- Y. Ninomiya<sup>156</sup>, A. Nisati<sup>133a</sup>, R. Nisius<sup>100</sup>, T. Nobe<sup>158</sup>, L. Nodulman<sup>6</sup>, M. Nomachi<sup>117</sup>
- I. Nomidis<sup>155</sup>, S. Norberg<sup>112</sup>, M. Nordberg<sup>30</sup>, J. Novakova<sup>128</sup>, S. Nowak<sup>100</sup>, M. Nozaki<sup>65</sup>,
- L. Nozka<sup>114</sup>, K. Ntekas<sup>10</sup>, G. Nunes Hanninger<sup>87</sup>, T. Nunnemann<sup>99</sup>, E. Nurse<sup>77</sup>, F. Nuti<sup>87</sup>,
- B.J. O'Brien<sup>46</sup>, F. O'grady<sup>7</sup>, D.C. O'Neil<sup>143</sup>, V. O'Shea<sup>53</sup>, F.G. Oakham<sup>29,d</sup>, H. Oberlack<sup>100</sup>
- T. Obermann<sup>21</sup>, J. Ocariz<sup>79</sup>, A. Ochi<sup>66</sup>, M.I. Ochoa<sup>77</sup>, S. Oda<sup>69</sup>, S. Odaka<sup>65</sup>, H. Ogren<sup>60</sup>,
- A. Oh<sup>83</sup>, S.H. Oh<sup>45</sup>, C.C. Ohm<sup>30</sup>, H. Ohman<sup>167</sup>, T. Ohshima<sup>102</sup>, W. Okamura<sup>117</sup>,
- H. Okawa<sup>25</sup>, Y. Okumura<sup>31</sup>, T. Okuyama<sup>156</sup>, A. Olariu<sup>26a</sup>, A.G. Olchevski<sup>64</sup>,
- S.A. Olivares Pino<sup>46</sup>, D. Oliveira Damazio<sup>25</sup>, E. Oliver Garcia<sup>168</sup>, D. Olivito<sup>121</sup>,
- A. Olszewski<sup>39</sup>, J. Olszowska<sup>39</sup>, A. Onofre<sup>125a,125e</sup>, P.U.E. Onyisi<sup>31,y</sup>, C.J. Oram<sup>160a</sup>,
- M.J. Oreglia<sup>31</sup>, Y. Oren<sup>154</sup>, D. Orestano<sup>135a,135b</sup>, N. Orlando<sup>72a,72b</sup>, C. Oropeza Barrera<sup>53</sup>,
- R.S. Orr<sup>159</sup>, B. Osculati<sup>50a,50b</sup>, R. Ospanov<sup>121</sup>, G. Otero y Garzon<sup>27</sup>, H. Otono<sup>69</sup>,
- M. Ouchrif<sup>136d</sup>, E.A. Ouellette<sup>170</sup>, F. Ould-Saada<sup>118</sup>, A. Ouraou<sup>137</sup>, K.P. Oussoren<sup>106</sup>,
- Q. Ouyang<sup>33a</sup>, A. Ovcharova<sup>15</sup>, M. Owen<sup>83</sup>, V.E. Ozcan<sup>19a</sup>, N. Ozturk<sup>8</sup>, K. Pachal<sup>119</sup>,
- A. Pacheco Pages<sup>12</sup>, C. Padilla Aranda<sup>12</sup>, M. Pagáčová<sup>48</sup>, S. Pagan Griso<sup>15</sup>, E. Paganis<sup>140</sup>,
- C. Pahl<sup>100</sup>, F. Paige<sup>25</sup>, P. Pais<sup>85</sup>, K. Pajchel<sup>118</sup>, G. Palacino<sup>160b</sup>, S. Palestini<sup>30</sup>, D. Pallin<sup>34</sup>,
- A. Palma<sup>125a,125b</sup>, J.D. Palmer<sup>18</sup>, Y.B. Pan<sup>174</sup>, E. Panagiotopoulou<sup>10</sup>,
- J.G. Panduro Vazquez<sup>76</sup>, P. Pani<sup>106</sup>, N. Panikashvili<sup>88</sup>, S. Panitkin<sup>25</sup>, D. Pantea<sup>26a</sup>,
- L. Paolozzi<sup>134a,134b</sup>, Th.D. Papadopoulou<sup>10</sup>, K. Papageorgiou<sup>155,j</sup>, A. Paramonov<sup>6</sup>,
- D. Paredes Hernandez<sup>34</sup>, M.A. Parker<sup>28</sup>, F. Parodi<sup>50a,50b</sup>, J.A. Parsons<sup>35</sup>, U. Parzefall<sup>48</sup>,
- E. Pasqualucci<sup>133a</sup>, S. Passaggio<sup>50a</sup>, A. Passeri<sup>135a</sup>, F. Pastore<sup>135a,135b,\*</sup>, Fr. Pastore<sup>76</sup>,
- G. Pásztor<sup>49,z</sup>, S. Pataraia<sup>176</sup>, N.D. Patel<sup>151</sup>, J.R. Pater<sup>83</sup>, S. Patricelli<sup>103a,103b</sup>, T. Pauly<sup>30</sup>,
- J. Pearce<sup>170</sup>, M. Pedersen<sup>118</sup>, S. Pedraza Lopez<sup>168</sup>, R. Pedro<sup>125a,125b</sup>, S.V. Peleganchuk<sup>108</sup>,
- D. Pelikan<sup>167</sup>, H. Peng<sup>33b</sup>, B. Penning<sup>31</sup>, J. Penwell<sup>60</sup>, D.V. Perepelitsa<sup>25</sup>,
- E. Perez Codina<sup>160a</sup>, M.T. Pérez García-Estañ<sup>168</sup>, V. Perez Reale<sup>35</sup>, L. Perini<sup>90a,90b</sup>,
- H. Pernegger<sup>30</sup>, R. Perrino<sup>72a</sup>, R. Peschke<sup>42</sup>, V.D. Peshekhonov<sup>64</sup>, K. Peters<sup>30</sup>,
- R.F.Y. Peters<sup>83</sup>, B.A. Petersen<sup>87</sup>, J. Petersen<sup>30</sup>, T.C. Petersen<sup>36</sup>, E. Petit<sup>42</sup>,
- A. Petridis<sup>147a,147b</sup>, C. Petridou<sup>155</sup>, E. Petrolo<sup>133a</sup>, F. Petrucci<sup>135a,135b</sup>, M. Petteni<sup>143</sup>,

```
N.E. Pettersson<sup>158</sup>, R. Pezoa<sup>32b</sup>, P.W. Phillips<sup>130</sup>, G. Piacquadio<sup>144</sup>, E. Pianori<sup>171</sup>,
```

- A. Picazio<sup>49</sup>, E. Piccaro<sup>75</sup>, M. Piccinini<sup>20a,20b</sup>, S.M. Piec<sup>42</sup>, R. Piegaia<sup>27</sup>, D.T. Pignotti<sup>110</sup>,
- J.E. Pilcher<sup>31</sup>, A.D. Pilkington<sup>77</sup>, J. Pina<sup>125a,125b,125d</sup>, M. Pinamonti<sup>165a,165c,aa</sup>,
- A. Pinder<sup>119</sup>, J.L. Pinfold<sup>3</sup>, A. Pingel<sup>36</sup>, B. Pinto<sup>125a</sup>, S. Pires<sup>79</sup>, C. Pizio<sup>90a,90b</sup>,
- M.-A. Pleier<sup>25</sup>, V. Pleskot<sup>128</sup>, E. Plotnikova<sup>64</sup>, P. Plucinski<sup>147a,147b</sup>, S. Poddar<sup>58a</sup>,
- F. Podlyski<sup>34</sup>, R. Poettgen<sup>82</sup>, L. Poggioli<sup>116</sup>, D. Pohl<sup>21</sup>, M. Pohl<sup>49</sup>, G. Polesello<sup>120a</sup>,
- A. Policicchio<sup>37a,37b</sup>, R. Polifka<sup>159</sup>, A. Polini<sup>20a</sup>, C.S. Pollard<sup>45</sup>, V. Polychronakos<sup>25</sup>,
- K. Pommès<sup>30</sup>, L. Pontecorvo<sup>133a</sup>, B.G. Pope<sup>89</sup>, G.A. Popeneciu<sup>26b</sup>, D.S. Popovic<sup>13a</sup>,
- A. Poppleton<sup>30</sup>, X. Portell Bueso<sup>12</sup>, G.E. Pospelov<sup>100</sup>, S. Pospisil<sup>127</sup>, K. Potamianos<sup>15</sup>,
- I.N. Potrap<sup>64</sup>, C.J. Potter<sup>150</sup>, C.T. Potter<sup>115</sup>, G. Poulard<sup>30</sup>, J. Poveda<sup>60</sup>, V. Pozdnyakov<sup>64</sup>.
- R. Prabhu<sup>77</sup>, P. Pralavorio<sup>84</sup>, A. Pranko<sup>15</sup>, S. Prasad<sup>30</sup>, R. Pravahan<sup>8</sup>, S. Prell<sup>63</sup>, D. Price<sup>83</sup>,
- J. Price<sup>73</sup>, L.E. Price<sup>6</sup>, D. Prieur<sup>124</sup>, M. Primavera<sup>72a</sup>, M. Proissl<sup>46</sup>, K. Prokofiev<sup>109</sup>,
- F. Prokoshin<sup>32b</sup>, E. Protopapadaki<sup>137</sup>, S. Protopopescu<sup>25</sup>, J. Proudfoot<sup>6</sup>, M. Przybycien<sup>38a</sup>,
- H. Przysiezniak<sup>5</sup>, E. Ptacek<sup>115</sup>, E. Pueschel<sup>85</sup>, D. Puldon<sup>149</sup>, M. Purohit<sup>25,ab</sup>, P. Puzo<sup>116</sup>,
- Y. Pylypchenko<sup>62</sup>, J. Qian<sup>88</sup>, G. Qin<sup>53</sup>, A. Quadt<sup>54</sup>, D.R. Quarrie<sup>15</sup>, W.B. Quayle<sup>165a,165b</sup>,
- D. Quilty<sup>53</sup>, A. Qureshi<sup>160b</sup>, V. Radeka<sup>25</sup>, V. Radescu<sup>42</sup>, S.K. Radhakrishnan<sup>149</sup>,
- P. Radloff<sup>115</sup>, P. Rados<sup>87</sup>, F. Ragusa<sup>90a,90b</sup>, G. Rahal<sup>179</sup>, S. Rajagopalan<sup>25</sup>,
- M. Rammensee<sup>30</sup>, M. Rammes<sup>142</sup>, A.S. Randle-Conde<sup>40</sup>, C. Rangel-Smith<sup>79</sup>, K. Rao<sup>164</sup>,
- F. Rauscher<sup>99</sup>, T.C. Rave<sup>48</sup>, T. Ravenscroft<sup>53</sup>, M. Raymond<sup>30</sup>, A.L. Read<sup>118</sup>,
- M. Reale<sup>72a,72b</sup>, D.M. Rebuzzi<sup>120a,120b</sup>, A. Redelbach<sup>175</sup>, G. Redlinger<sup>25</sup>, R. Reece<sup>138</sup>,
- K. Reeves<sup>41</sup>, L. Rehnisch<sup>16</sup>, A. Reinsch<sup>115</sup>, H. Reisin<sup>27</sup>, M. Relich<sup>164</sup>, C. Rembser<sup>30</sup>,
- Z.L. Ren<sup>152</sup>, A. Renaud<sup>116</sup>, M. Rescigno<sup>133a</sup>, S. Resconi<sup>90a</sup>, B. Resende<sup>137</sup>, P. Reznicek<sup>128</sup>,
- R. Rezvani<sup>94</sup>, R. Richter<sup>100</sup>, M. Ridel<sup>79</sup>, P. Rieck<sup>16</sup>, M. Rijssenbeek<sup>149</sup>, A. Rimoldi<sup>120a,120b</sup>,
- L. Rinaldi<sup>20a</sup>, E. Ritsch<sup>61</sup>, I. Riu<sup>12</sup>, F. Rizatdinova<sup>113</sup>, E. Rizvi<sup>75</sup>, S.H. Robertson<sup>86,i</sup>,
- A. Robichaud-Veronneau<sup>119</sup>, D. Robinson<sup>28</sup>, J.E.M. Robinson<sup>83</sup>, A. Robson<sup>53</sup>,
- C. Roda $^{123\mathrm{a},123\mathrm{b}},$  L. Rodrigues $^{30},$  S. Roe $^{30},$  O. Røhne $^{118},$  S. Rolli $^{162},$  A. Romaniouk $^{97},$
- M. Romano<sup>20a,20b</sup>, G. Romeo<sup>27</sup>, E. Romero Adam<sup>168</sup>, N. Rompotis<sup>139</sup>, L. Roos<sup>79</sup>, E. Ros<sup>168</sup>,
- S. Rosati<sup>133a</sup>, K. Rosbach<sup>49</sup>, M. Rose<sup>76</sup>, P.L. Rosendahl<sup>14</sup>, O. Rosenthal<sup>142</sup>,
- V. Rossetti<sup>147a,147b</sup>, E. Rossi<sup>103a,103b</sup>, L.P. Rossi<sup>50a</sup>, R. Rosten<sup>139</sup>, M. Rotaru<sup>26a</sup>, I. Roth<sup>173</sup>,
- J. Rothberg<sup>139</sup>, D. Rousseau<sup>116</sup>, C.R. Royon<sup>137</sup>, A. Rozanov<sup>84</sup>, Y. Rozen<sup>153</sup>, X. Ruan<sup>146c</sup>,
- F. Rubbo<sup>12</sup>, I. Rubinskiy<sup>42</sup>, V.I. Rud<sup>98</sup>, C. Rudolph<sup>44</sup>, M.S. Rudolph<sup>159</sup>, F. Rühr<sup>48</sup>,
- A. Ruiz-Martinez<sup>63</sup>, Z. Rurikova<sup>48</sup>, N.A. Rusakovich<sup>64</sup>, A. Ruschke<sup>99</sup>, J.P. Rutherfoord<sup>7</sup>,
- N. Ruthmann<sup>48</sup>, Y.F. Ryabov<sup>122</sup>, M. Rybar<sup>128</sup>, G. Rybkin<sup>116</sup>, N.C. Ryder<sup>119</sup>,
- A.F. Saavedra<sup>151</sup>, S. Sacerdoti<sup>27</sup>, A. Saddique<sup>3</sup>, I. Sadeh<sup>154</sup>, H.F-W. Sadrozinski<sup>138</sup>.
- R. Sadykov<sup>64</sup>, F. Safai Tehrani<sup>133a</sup>, H. Sakamoto<sup>156</sup>, Y. Sakurai<sup>172</sup>, G. Salamanna<sup>75</sup>,
- A. Salamon<sup>134a</sup>, M. Saleem<sup>112</sup>, D. Salek<sup>106</sup>, P.H. Sales De Bruin<sup>139</sup>, D. Salihagic<sup>100</sup>,
- A. Salnikov<sup>144</sup>, J. Salt<sup>168</sup>, B.M. Salvachua Ferrando<sup>6</sup>, D. Salvatore<sup>37a,37b</sup>, F. Salvatore<sup>150</sup>,
- A. Salvucci<sup>105</sup>, A. Salzburger<sup>30</sup>, D. Sampsonidis<sup>155</sup>, A. Sanchez<sup>103a,103b</sup>, J. Sánchez<sup>168</sup>,
- V. Sanchez Martinez<sup>168</sup>, H. Sandaker<sup>14</sup>, H.G. Sander<sup>82</sup>, M.P. Sanders<sup>99</sup>, M. Sandhoff<sup>176</sup>,
- T. Sandoval<sup>28</sup>, C. Sandoval<sup>163</sup>, R. Sandstroem<sup>100</sup>, D.P.C. Sankey<sup>130</sup>, A. Sansoni<sup>47</sup>,
- C. Santoni<sup>34</sup>, R. Santonico<sup>134a,134b</sup>, H. Santos<sup>125a</sup>, I. Santoyo Castillo<sup>150</sup>, K. Sapp<sup>124</sup>,

- A. Sapronov<sup>64</sup>, J.G. Saraiva<sup>125a,125d</sup>, B. Sarrazin<sup>21</sup>, G. Sartisohn<sup>176</sup>, O. Sasaki<sup>65</sup>,
- Y. Sasaki<sup>156</sup>, I. Satsounkevitch<sup>91</sup>, G. Sauvage<sup>5,\*</sup>, E. Sauvan<sup>5</sup>, P. Savard<sup>159,d</sup>, D.O. Savu<sup>30</sup>,
- C. Sawyer<sup>119</sup>, L. Sawyer<sup>78,k</sup>, D.H. Saxon<sup>53</sup>, J. Saxon<sup>121</sup>, C. Sbarra<sup>20a</sup>, A. Sbrizzi<sup>3</sup>,
- T. Scanlon<sup>30</sup>, D.A. Scannicchio<sup>164</sup>, M. Scarcella<sup>151</sup>, J. Schaarschmidt<sup>173</sup>, P. Schacht<sup>100</sup>,
- D. Schaefer<sup>121</sup>, R. Schaefer<sup>42</sup>, A. Schaelicke<sup>46</sup>, S. Schaepe<sup>21</sup>, S. Schaetzel<sup>58b</sup>, U. Schäfer<sup>82</sup>,
- A.C. Schaffer<sup>116</sup>, D. Schaile<sup>99</sup>, R.D. Schamberger<sup>149</sup>, V. Scharf<sup>58a</sup>, V.A. Schegelsky<sup>122</sup>,
- D. Scheirich<sup>128</sup>, M. Schernau<sup>164</sup>, M.I. Scherzer<sup>35</sup>, C. Schiavi<sup>50a,50b</sup>, J. Schieck<sup>99</sup>, C. Schillo<sup>48</sup>,
- M. Schioppa<sup>37a,37b</sup>, S. Schlenker<sup>30</sup>, E. Schmidt<sup>48</sup>, K. Schmieden<sup>30</sup>, C. Schmitt<sup>82</sup>,
- C. Schmitt<sup>99</sup>, S. Schmitt<sup>58b</sup>, B. Schneider<sup>17</sup>, Y.J. Schnellbach<sup>73</sup>, U. Schnoor<sup>44</sup>,
- L. Schoeffel<sup>137</sup>, A. Schoening<sup>58b</sup>, B.D. Schoenrock<sup>89</sup>, A.L.S. Schorlemmer<sup>54</sup>, M. Schott<sup>82</sup>,
- D. Schouten<sup>160a</sup>, J. Schovancova<sup>25</sup>, M. Schram<sup>86</sup>, S. Schramm<sup>159</sup>, M. Schreyer<sup>175</sup>,
- C. Schroeder<sup>82</sup>, N. Schuh<sup>82</sup>, M.J. Schultens<sup>21</sup>, H.-C. Schultz-Coulon<sup>58a</sup>, H. Schulz<sup>16</sup>,
- M. Schumacher<sup>48</sup>, B.A. Schumm<sup>138</sup>, Ph. Schune<sup>137</sup>, A. Schwartzman<sup>144</sup>, Ph. Schwegler<sup>100</sup>,
- Ph. Schwemling<sup>137</sup>, R. Schwienhorst<sup>89</sup>, J. Schwindling<sup>137</sup>, T. Schwindt<sup>21</sup>, M. Schwoerer<sup>5</sup>,
- F.G. Sciacca<sup>17</sup>, E. Scifo<sup>116</sup>, G. Sciolla<sup>23</sup>, W.G. Scott<sup>130</sup>, F. Scuri<sup>123a,123b</sup>, F. Scutti<sup>21</sup>,
- J. Searcy<sup>88</sup>, G. Sedov<sup>42</sup>, E. Sedykh<sup>122</sup>, S.C. Seidel<sup>104</sup>, A. Seiden<sup>138</sup>, F. Seifert<sup>127</sup>,
- J.M. Seixas<sup>24a</sup>, G. Sekhniaidze<sup>103a</sup>, S.J. Sekula<sup>40</sup>, K.E. Selbach<sup>46</sup>, D.M. Seliverstov<sup>122,\*</sup>,
- G. Sellers<sup>73</sup>, N. Semprini-Cesari<sup>20a,20b</sup>, C. Serfon<sup>30</sup>, L. Serin<sup>116</sup>, L. Serkin<sup>54</sup>, T. Serre<sup>84</sup>,
- R. Seuster<sup>160a</sup>, H. Severini<sup>112</sup>, F. Sforza<sup>100</sup>, A. Sfyrla<sup>30</sup>, E. Shabalina<sup>54</sup>, M. Shamim<sup>115</sup>,
- L.Y. Shan<sup>33a</sup>, J.T. Shank<sup>22</sup>, Q.T. Shao<sup>87</sup>, M. Shapiro<sup>15</sup>, P.B. Shatalov<sup>96</sup>, K. Shaw<sup>165a,165b</sup>.
- P. Sherwood<sup>77</sup>, S. Shimizu<sup>66</sup>, C.O. Shimmin<sup>164</sup>, M. Shimojima<sup>101</sup>, T. Shin<sup>56</sup>,
- M. Shiyakova<sup>64</sup>, A. Shmeleva<sup>95</sup>, M.J. Shochet<sup>31</sup>, D. Short<sup>119</sup>, S. Shrestha<sup>63</sup>, E. Shulga<sup>97</sup>,
- M.A. Shupe<sup>7</sup>, S. Shushkevich<sup>42</sup>, P. Sicho<sup>126</sup>, D. Sidorov<sup>113</sup>, A. Sidoti<sup>133a</sup>, F. Siegert<sup>44</sup>,
- Dj. Sijacki<sup>13a</sup>, O. Silbert<sup>173</sup>, J. Silva<sup>125a,125d</sup>, Y. Silver<sup>154</sup>, D. Silverstein<sup>144</sup>,
- S.B. Silverstein<sup>147a</sup>, V. Simak<sup>127</sup>, O. Simard<sup>5</sup>, Lj. Simic<sup>13a</sup>, S. Simion<sup>116</sup>, E. Simioni<sup>82</sup>,
- B. Simmons<sup>77</sup>, R. Simoniello<sup>90a,90b</sup>, M. Simonyan<sup>36</sup>, P. Sinervo<sup>159</sup>, N.B. Sinev<sup>115</sup>,
- V. Sipica<sup>142</sup>, G. Siragusa<sup>175</sup>, A. Sircar<sup>78</sup>, A.N. Sisakyan<sup>64,\*</sup>, S.Yu. Sivoklokov<sup>98</sup>,
- J. Sjölin<sup>147a,147b</sup>, T.B. Sjursen<sup>14</sup>, L.A. Skinnari<sup>15</sup>, H.P. Skottowe<sup>57</sup>, K.Yu. Skovpen<sup>108</sup>,
- P. Skubic<sup>112</sup>, M. Slater<sup>18</sup>, T. Slavicek<sup>127</sup>, K. Sliwa<sup>162</sup>, V. Smakhtin<sup>173</sup>, B.H. Smart<sup>46</sup>,
- L. Smestad<sup>118</sup>, S.Yu. Smirnov<sup>97</sup>, Y. Smirnov<sup>97</sup>, L.N. Smirnova<sup>98,ac</sup>, O. Smirnova<sup>80</sup>,
- K.M. Smith<sup>53</sup>, M. Smizanska<sup>71</sup>, K. Smolek<sup>127</sup>, A.A. Snesarev<sup>95</sup>, G. Snidero<sup>75</sup>, J. Snow<sup>112</sup>,
- S. Snyder<sup>25</sup>, R. Sobie<sup>170,i</sup>, F. Socher<sup>44</sup>, J. Sodomka<sup>127</sup>, A. Soffer<sup>154</sup>, D.A. Soh<sup>152,r</sup>,
- C.A. Solans<sup>30</sup>, M. Solar<sup>127</sup>, J. Solc<sup>127</sup>, E.Yu. Soldatov<sup>97</sup>, U. Soldevila<sup>168</sup>,
- E. Solfaroli Camillocci <sup>133a,133b</sup>, A.A. Solodkov <sup>129</sup>, O.V. Solovyanov <sup>129</sup>, V. Solovyev <sup>122</sup>,
- P. Sommer<sup>48</sup>, H.Y. Song<sup>33b</sup>, N. Soni<sup>1</sup>, A. Sood<sup>15</sup>, V. Sopko<sup>127</sup>, B. Sopko<sup>127</sup>, V. Sorin<sup>12</sup>,
- M. Sosebee<sup>8</sup>, R. Soualah<sup>165a,165c</sup>, P. Soueid<sup>94</sup>, A.M. Soukharev<sup>108</sup>, D. South<sup>42</sup>,
- S. Spagnolo<sup>72a,72b</sup>, F. Spanò<sup>76</sup>, W.R. Spearman<sup>57</sup>, R. Spighi<sup>20a</sup>, G. Spigo<sup>30</sup>, M. Spousta<sup>128</sup>,
- T. Spreitzer<sup>159</sup>, B. Spurlock<sup>8</sup>, R.D. St. Denis<sup>53</sup>, S. Staerz<sup>44</sup>, J. Stahlman<sup>121</sup>, R. Stamen<sup>58a</sup>,
- E. Stanecka<sup>39</sup>, R.W. Stanek<sup>6</sup>, C. Stanescu<sup>135a</sup>, M. Stanescu-Bellu<sup>42</sup>, M.M. Stanitzki<sup>42</sup>,
- S. Stapnes<sup>118</sup>, E.A. Starchenko<sup>129</sup>, J. Stark<sup>55</sup>, P. Staroba<sup>126</sup>, P. Starovoitov<sup>42</sup>,
- R. Staszewski $^{39},$  P. Stavina<br/>  $^{145a,*},$  G. Steele $^{53},$  P. Steinberg<br/>  $^{25},$  I. Stekl $^{127},$  B. Stelzer<br/>  $^{143},$

```
H.J. Stelzer<sup>30</sup>, O. Stelzer-Chilton<sup>160a</sup>, H. Stenzel<sup>52</sup>, S. Stern<sup>100</sup>, G.A. Stewart<sup>53</sup>,
J.A. Stillings<sup>21</sup>, M.C. Stockton<sup>86</sup>, M. Stoebe<sup>86</sup>, K. Stoerig<sup>48</sup>, G. Stoicea<sup>26a</sup>, P. Stolte<sup>54</sup>,
S. Stonjek<sup>100</sup>, A.R. Stradling<sup>8</sup>, A. Straessner<sup>44</sup>, J. Strandberg<sup>148</sup>, S. Strandberg<sup>147a,147b</sup>,
A. Strandlie<sup>118</sup>, E. Strauss<sup>144</sup>, M. Strauss<sup>112</sup>, P. Strizenec<sup>145b</sup>, R. Ströhmer<sup>175</sup>,
\rm D.M.~Strom^{115},~R.~Stroynowski^{40},~S.A.~Stucci^{17},~B.~Stugu^{14},~N.A.~Styles^{42},~D.~Su^{144},
J. Su<sup>124</sup>, HS. Subramania<sup>3</sup>, R. Subramaniam<sup>78</sup>, A. Succurro<sup>12</sup>, Y. Sugaya<sup>117</sup>, C. Suhr<sup>107</sup>,
M. Suk<sup>127</sup>, V.V. Sulin<sup>95</sup>, S. Sultansoy<sup>4c</sup>, T. Sumida<sup>67</sup>, X. Sun<sup>33a</sup>, J.E. Sundermann<sup>48</sup>,
K. Suruliz<sup>140</sup>, G. Susinno<sup>37a,37b</sup>, M.R. Sutton<sup>150</sup>, Y. Suzuki<sup>65</sup>, M. Svatos<sup>126</sup>, S. Swedish<sup>169</sup>,
M. Swiatlowski<sup>144</sup>, I. Sykora<sup>145a</sup>, T. Sykora<sup>128</sup>, D. Ta<sup>89</sup>, K. Tackmann<sup>42</sup>, J. Taenzer<sup>159</sup>,
A. Taffard<sup>164</sup>, R. Taffrout<sup>160a</sup>, N. Taiblum<sup>154</sup>, Y. Takahashi<sup>102</sup>, H. Takai<sup>25</sup>, R. Takashima<sup>68</sup>.
H. Takeda<sup>66</sup>, T. Takeshita<sup>141</sup>, Y. Takubo<sup>65</sup>, M. Talby<sup>84</sup>, A.A. Talyshev<sup>108,f</sup>, J.Y.C. Tam<sup>175</sup>.
M.C. Tamsett<sup>78,ad</sup>, K.G. Tan<sup>87</sup>, J. Tanaka<sup>156</sup>, R. Tanaka<sup>116</sup>, S. Tanaka<sup>132</sup>, S. Tanaka<sup>65</sup>,
A.J. Tanasijczuk<sup>143</sup>, K. Tani<sup>66</sup>, N. Tannoury<sup>84</sup>, S. Tapprogge<sup>82</sup>, S. Tarem<sup>153</sup>, F. Tarrade<sup>29</sup>,
G.F. Tartarelli<sup>90a</sup>, P. Tas<sup>128</sup>, M. Tasevsky<sup>126</sup>, T. Tashiro<sup>67</sup>, E. Tassi<sup>37a,37b</sup>,
A. Tavares Delgado<sup>125a,125b</sup>, Y. Tayalati<sup>136d</sup>, C. Taylor<sup>77</sup>, F.E. Taylor<sup>93</sup>, G.N. Taylor<sup>87</sup>,
W. Taylor<sup>160b</sup>, F.A. Teischinger<sup>30</sup>, M. Teixeira Dias Castanheira<sup>75</sup>, P. Teixeira-Dias<sup>76</sup>,
K.K. Temming<sup>48</sup>, H. Ten Kate<sup>30</sup>, P.K. Teng<sup>152</sup>, S. Terada<sup>65</sup>, K. Terashi<sup>156</sup>, J. Terron<sup>81</sup>,
S. Terzo<sup>100</sup>, M. Testa<sup>47</sup>, R.J. Teuscher<sup>159,i</sup>, J. Therhaag<sup>21</sup>, T. Theveneaux-Pelzer<sup>34</sup>,
S. Thoma<sup>48</sup>, J.P. Thomas<sup>18</sup>, J. Thomas-Wilsker<sup>76</sup>, E.N. Thompson<sup>35</sup>, P.D. Thompson<sup>18</sup>.
P.D. Thompson<sup>159</sup>, A.S. Thompson<sup>53</sup>, L.A. Thomsen<sup>36</sup>, E. Thomson<sup>121</sup>, M. Thomson<sup>28</sup>,
W.M. Thong<sup>87</sup>, R.P. Thun<sup>88,*</sup>, F. Tian<sup>35</sup>, M.J. Tibbetts<sup>15</sup>, V.O. Tikhomirov<sup>95,ae</sup>,
Yu.A. Tikhonov<sup>108,f</sup>, S. Timoshenko<sup>97</sup>, E. Tiouchichine<sup>84</sup>, P. Tipton<sup>177</sup>, S. Tisserant<sup>84</sup>,
T. Todorov<sup>5</sup>, S. Todorova-Nova<sup>128</sup>, B. Toggerson<sup>164</sup>, J. Tojo<sup>69</sup>, S. Tokár<sup>145a</sup>,
K. Tokushuku<sup>65</sup>, K. Tollefson<sup>89</sup>, L. Tomlinson<sup>83</sup>, M. Tomoto<sup>102</sup>, L. Tompkins<sup>31</sup>, K. Toms<sup>104</sup>,
N.D. Topilin<sup>64</sup>, E. Torrence<sup>115</sup>, H. Torres<sup>143</sup>, E. Torró Pastor<sup>168</sup>, J. Toth<sup>84</sup>, F. Touchard<sup>84</sup>,
D.R. Tovey<sup>140</sup>, H.L. Tran<sup>116</sup>, T. Trefzger<sup>175</sup>, L. Tremblet<sup>30</sup>, A. Tricoli<sup>30</sup>, I.M. Trigger<sup>160a</sup>,
S. Trincaz-Duvoid<sup>79</sup>, M.F. Tripiana<sup>70</sup>, N. Triplett<sup>25</sup>, W. Trischuk<sup>159</sup>, B. Trocmé<sup>55</sup>,
C. Troncon<sup>90a</sup>, M. Trottier-McDonald<sup>143</sup>, M. Trovatelli<sup>135a,135b</sup>, P. True<sup>89</sup>, M. Trzebinski<sup>39</sup>,
A. Trzupek<sup>39</sup>, C. Tsarouchas<sup>30</sup>, J.C-L. Tseng<sup>119</sup>, P.V. Tsiareshka<sup>91</sup>, D. Tsionou<sup>137</sup>,
G. Tsipolitis<sup>10</sup>, N. Tsirintanis<sup>9</sup>, S. Tsiskaridze<sup>12</sup>, V. Tsiskaridze<sup>48</sup>, E.G. Tskhadadze<sup>51a</sup>,
I.I. Tsukerman<sup>96</sup>, V. Tsulaia<sup>15</sup>, S. Tsuno<sup>65</sup>, D. Tsybychev<sup>149</sup>, A. Tua<sup>140</sup>, A. Tudorache<sup>26a</sup>,
V. Tudorache<sup>26a</sup>, A.N. Tuna<sup>121</sup>, S.A. Tupputi<sup>20a,20b</sup>, S. Turchikhin<sup>98,ac</sup>, D. Turccek<sup>127</sup>,
I. Turk Cakir<sup>4d</sup>, R. Turra<sup>90a,90b</sup>, P.M. Tuts<sup>35</sup>, A. Tykhonov<sup>74</sup>, M. Tylmad<sup>147a,147b</sup>,
M. Tyndel<sup>130</sup>, K. Uchida<sup>21</sup>, I. Ueda<sup>156</sup>, R. Ueno<sup>29</sup>, M. Ughetto<sup>84</sup>, M. Ugland<sup>14</sup>,
M. Uhlenbrock<sup>21</sup>, F. Ukegawa<sup>161</sup>, G. Unal<sup>30</sup>, A. Undrus<sup>25</sup>, G. Unel<sup>164</sup>, F.C. Ungaro<sup>48</sup>,
Y. Unno<sup>65</sup>, D. Urbaniec<sup>35</sup>, P. Urquijo<sup>21</sup>, G. Usai<sup>8</sup>, A. Usanova<sup>61</sup>, L. Vacavant<sup>84</sup>,
V. Vacek<sup>127</sup>, B. Vachon<sup>86</sup>, N. Valencic<sup>106</sup>, S. Valentinetti<sup>20a,20b</sup>, A. Valero<sup>168</sup>, L. Valery<sup>34</sup>,
S. Valkar<sup>128</sup>, E. Valladolid Gallego<sup>168</sup>, S. Vallecorsa<sup>49</sup>, J.A. Valls Ferrer<sup>168</sup>, R. Van Berg<sup>121</sup>,
P.C. Van Der Deijl<sup>106</sup>, R. van der Geer<sup>106</sup>, H. van der Graaf<sup>106</sup>, R. Van Der Leeuw<sup>106</sup>,
D. van der Ster<sup>30</sup>, N. van Eldik<sup>30</sup>, P. van Gemmeren<sup>6</sup>, J. Van Nieuwkoop<sup>143</sup>,
```

I. van Vulpen<sup>106</sup>, M.C. van Woerden<sup>30</sup>, M. Vanadia<sup>133a,133b</sup>, W. Vandelli<sup>30</sup>, R. Vanguri<sup>121</sup>,

- A. Vaniachine<sup>6</sup>, P. Vankov<sup>42</sup>, F. Vannucci<sup>79</sup>, G. Vardanyan<sup>178</sup>, R. Vari<sup>133a</sup>, E.W. Varnes<sup>7</sup>,
- T. Varol<sup>85</sup>, D. Varouchas<sup>79</sup>, A. Vartapetian<sup>8</sup>, K.E. Varvell<sup>151</sup>, V.I. Vassilakopoulos<sup>56</sup>,
- F. Vazeille<sup>34</sup>, T. Vazquez Schroeder<sup>54</sup>, J. Veatch<sup>7</sup>, F. Veloso<sup>125a,125c</sup>, S. Veneziano<sup>133a</sup>,
- A. Ventura<sup>72a,72b</sup>, D. Ventura<sup>85</sup>, M. Venturi<sup>48</sup>, N. Venturi<sup>159</sup>, A. Venturini<sup>23</sup>, V. Vercesi<sup>120a</sup>,
- M. Verducci<sup>139</sup>, W. Verkerke<sup>106</sup>, J.C. Vermeulen<sup>106</sup>, A. Vest<sup>44</sup>, M.C. Vetterli<sup>143,d</sup>,
- O. Viazlo<sup>80</sup>, I. Vichou<sup>166</sup>, T. Vickey<sup>146c,af</sup>, O.E. Vickey Boeriu<sup>146c</sup>, G.H.A. Viehhauser<sup>119</sup>,
- S. Viel<sup>169</sup>, R. Vigne<sup>30</sup>, M. Villa<sup>20a,20b</sup>, M. Villaplana Perez<sup>168</sup>, E. Vilucchi<sup>47</sup>, M.G. Vincter<sup>29</sup>,
- V.B. Vinogradov<sup>64</sup>, J. Virzi<sup>15</sup>, O. Vitells<sup>173</sup>, I. Vivarelli<sup>150</sup>, F. Vives Vaque<sup>3</sup>, S. Vlachos<sup>10</sup>,
- D. Vladoiu<sup>99</sup>, M. Vlasak<sup>127</sup>, A. Vogel<sup>21</sup>, P. Vokac<sup>127</sup>, G. Volpi<sup>47</sup>, M. Volpi<sup>87</sup>,
- H. von der Schmitt<sup>100</sup>, H. von Radziewski<sup>48</sup>, E. von Toerne<sup>21</sup>, V. Vorobel<sup>128</sup>, K. Vorobev<sup>97</sup>,
- M. Vos<sup>168</sup>, R. Voss<sup>30</sup>, J.H. Vossebeld<sup>73</sup>, N. Vranjes<sup>137</sup>, M. Vranjes Milosavljevic<sup>106</sup>,
- V. Vrba<sup>126</sup>, M. Vreeswijk<sup>106</sup>, T. Vu Anh<sup>48</sup>, R. Vuillermet<sup>30</sup>, I. Vukotic<sup>31</sup>, Z. Vykydal<sup>127</sup>,
- W. Wagner<sup>176</sup>, P. Wagner<sup>21</sup>, S. Wahrmund<sup>44</sup>, J. Wakabayashi<sup>102</sup>, J. Walder<sup>71</sup>, R. Walker<sup>99</sup>,
- W. Walkowiak<sup>142</sup>, R. Wall<sup>177</sup>, P. Waller<sup>73</sup>, B. Walsh<sup>177</sup>, C. Wang<sup>152</sup>, C. Wang<sup>45</sup>,
- F. Wang<sup>174</sup>, H. Wang<sup>15</sup>, H. Wang<sup>40</sup>, J. Wang<sup>42</sup>, J. Wang<sup>33a</sup>, K. Wang<sup>86</sup>, R. Wang<sup>104</sup>,
- S.M. Wang<sup>152</sup>, T. Wang<sup>21</sup>, X. Wang<sup>177</sup>, A. Warburton<sup>86</sup>, C.P. Ward<sup>28</sup>, D.R. Wardrope<sup>77</sup>,
- M. Warsinsky<sup>48</sup>, A. Washbrook<sup>46</sup>, C. Wasicki<sup>42</sup>, I. Watanabe<sup>66</sup>, P.M. Watkins<sup>18</sup>,
- A.T. Watson<sup>18</sup>, I.J. Watson<sup>151</sup>, M.F. Watson<sup>18</sup>, G. Watts<sup>139</sup>, S. Watts<sup>83</sup>, B.M. Waugh<sup>77</sup>,
- S. Webb<sup>83</sup>, M.S. Weber<sup>17</sup>, S.W. Weber<sup>175</sup>, J.S. Webster<sup>31</sup>, A.R. Weidberg<sup>119</sup>, P. Weigell<sup>100</sup>,
- B. Weinert<sup>60</sup>, J. Weingarten<sup>54</sup>, C. Weiser<sup>48</sup>, H. Weits<sup>106</sup>, P.S. Wells<sup>30</sup>, T. Wenaus<sup>25</sup>,
- D. Wendland<sup>16</sup>, Z. Weng<sup>152,r</sup>, T. Wengler<sup>30</sup>, S. Wenig<sup>30</sup>, N. Wermes<sup>21</sup>, M. Werner<sup>48</sup>,
- P. Werner<sup>30</sup>, M. Wessels<sup>58a</sup>, J. Wetter<sup>162</sup>, K. Whalen<sup>29</sup>, A. White<sup>8</sup>, M.J. White<sup>1</sup>,
- R. White<sup>32b</sup>, S. White<sup>123a,123b</sup>, D. Whiteson<sup>164</sup>, D. Wicke<sup>176</sup>, F.J. Wickens<sup>130</sup>,
- W. Wiedenmann<sup>174</sup>, M. Wielers<sup>130</sup>, P. Wienemann<sup>21</sup>, C. Wiglesworth<sup>36</sup>,
- L.A.M. Wiik-Fuchs<sup>21</sup>, P.A. Wijeratne<sup>77</sup>, A. Wildauer<sup>100</sup>, M.A. Wildt<sup>42,ag</sup>, H.G. Wilkens<sup>30</sup>,
- J.Z. Will<sup>99</sup>, H.H. Williams<sup>121</sup>, S. Williams<sup>28</sup>, C. Willis<sup>89</sup>, S. Willocq<sup>85</sup>, J.A. Wilson<sup>18</sup>,
- A. Wilson<sup>88</sup>, I. Wingerter-Seez<sup>5</sup>, S. Winkelmann<sup>48</sup>, F. Winklmeier<sup>115</sup>, M. Wittgen<sup>144</sup>,
- T. Wittig<sup>43</sup>, J. Wittkowski<sup>99</sup>, S.J. Wollstadt<sup>82</sup>, M.W. Wolter<sup>39</sup>, H. Wolters<sup>125a,125c</sup>,
- B.K. Wosiek<sup>39</sup>, J. Wotschack<sup>30</sup>, M.J. Woudstra<sup>83</sup>, K.W. Wozniak<sup>39</sup>, M. Wright<sup>53</sup>, M. Wu<sup>55</sup>,
- S.L. Wu<sup>174</sup>, X. Wu<sup>49</sup>, Y. Wu<sup>88</sup>, E. Wulf<sup>35</sup>, T.R. Wyatt<sup>83</sup>, B.M. Wynne<sup>46</sup>, S. Xella<sup>36</sup>,
- M. Xiao<sup>137</sup>, D. Xu<sup>33a</sup>, L. Xu<sup>33b,ah</sup>, B. Yabsley<sup>151</sup>, S. Yacoob<sup>146b,ai</sup>, M. Yamada<sup>65</sup>,
- H. Yamaguchi<sup>156</sup>, Y. Yamaguchi<sup>156</sup>, A. Yamamoto<sup>65</sup>, K. Yamamoto<sup>63</sup>, S. Yamamoto<sup>156</sup>,
- T. Yamamura<sup>156</sup>, T. Yamanaka<sup>156</sup>, K. Yamauchi<sup>102</sup>, Y. Yamazaki<sup>66</sup>, Z. Yan<sup>22</sup>, H. Yang<sup>33e</sup>,
- H. Yang<sup>174</sup>, U.K. Yang<sup>83</sup>, Y. Yang<sup>110</sup>, S. Yanush<sup>92</sup>, L. Yao<sup>33a</sup>, W-M. Yao<sup>15</sup>, Y. Yasu<sup>65</sup>,
- E. Yatsenko<sup>42</sup>, K.H. Yau Wong<sup>21</sup>, J. Ye<sup>40</sup>, S. Ye<sup>25</sup>, A.L. Yen<sup>57</sup>, E. Yildirim<sup>42</sup>, M. Yilmaz<sup>4b</sup>,
- R. Yoosoofmiya<sup>124</sup>, K. Yorita<sup>172</sup>, R. Yoshida<sup>6</sup>, K. Yoshihara<sup>156</sup>, C. Young<sup>144</sup>,
- C.J.S. Young<sup>30</sup>, S. Youssef<sup>22</sup>, D.R. Yu<sup>15</sup>, J. Yu<sup>8</sup>, J.M. Yu<sup>88</sup>, J. Yu<sup>113</sup>, L. Yuan<sup>66</sup>,
- A. Yurkewicz<sup>107</sup>, B. Zabinski<sup>39</sup>, R. Zaidan<sup>62</sup>, A.M. Zaitsev<sup>129,w</sup>, A. Zaman<sup>149</sup>, S. Zambito<sup>23</sup>,
- L. Zanello<sup>133a,133b</sup>, D. Zanzi<sup>100</sup>, A. Zaytsev<sup>25</sup>, C. Zeitnitz<sup>176</sup>, M. Zeman<sup>127</sup>, A. Zemla<sup>38a</sup>,
- K. Zengel<sup>23</sup>, O. Zenin<sup>129</sup>, T. Ženiš<sup>145a</sup>, D. Zerwas<sup>116</sup>, G. Zevi della Porta<sup>57</sup>, D. Zhang<sup>88</sup>,
- F. Zhang<sup>174</sup>, H. Zhang<sup>89</sup>, J. Zhang<sup>6</sup>, L. Zhang<sup>152</sup>, X. Zhang<sup>33d</sup>, Z. Zhang<sup>116</sup>, Z. Zhao<sup>33b</sup>,

- A. Zhemchugov<sup>64</sup>, J. Zhong<sup>119</sup>, B. Zhou<sup>88</sup>, L. Zhou<sup>35</sup>, N. Zhou<sup>164</sup>, C.G. Zhu<sup>33d</sup>, H. Zhu<sup>33a</sup>,
- J. Zhu<sup>88</sup>, Y. Zhu<sup>33b</sup>, X. Zhuang<sup>33a</sup>, A. Zibell<sup>99</sup>, D. Zieminska<sup>60</sup>, N.I. Zimine<sup>64</sup>,
- C. Zimmermann<sup>82</sup>, R. Zimmermann<sup>21</sup>, S. Zimmermann<sup>21</sup>, S. Zimmermann<sup>48</sup>, Z. Zinonos<sup>54</sup>,
- M. Ziolkowski<sup>142</sup>, R. Zitoun<sup>5</sup>, G. Zobernig<sup>174</sup>, A. Zoccoli<sup>20a,20b</sup>, M. zur Nedden<sup>16</sup>,
- G. Zurzolo<sup>103a,103b</sup>, V. Zutshi<sup>107</sup>, L. Zwalinski<sup>30</sup>.
- <sup>1</sup> Department of Physics, University of Adelaide, Adelaide, Australia
- <sup>2</sup> Physics Department, SUNY Albany, Albany NY, United States of America
- <sup>3</sup> Department of Physics, University of Alberta, Edmonton AB, Canada
- <sup>4</sup> (a) Department of Physics, Ankara University, Ankara; (b) Department of Physics, Gazi University, Ankara; (c) Division of Physics, TOBB University of Economics and Technology, Ankara; (d) Turkish Atomic Energy Authority, Ankara, Turkey
- <sup>5</sup> LAPP, CNRS/IN2P3 and Université de Savoie, Annecy-le-Vieux, France
- $^{\rm 6}$  High Energy Physics Division, Argonne National Laboratory, Argonne IL, United States of America
- <sup>7</sup> Department of Physics, University of Arizona, Tucson AZ, United States of America
- <sup>8</sup> Department of Physics, The University of Texas at Arlington, Arlington TX, United States of America
- <sup>9</sup> Physics Department, University of Athens, Athens, Greece
- <sup>10</sup> Physics Department, National Technical University of Athens, Zografou, Greece
- <sup>11</sup> Institute of Physics, Azerbaijan Academy of Sciences, Baku, Azerbaijan
- <sup>12</sup> Institut de Física d'Altes Energies and Departament de Física de la Universitat Autònoma de Barcelona, Barcelona, Spain
- $^{13}$   $^{(a)}$  Institute of Physics, University of Belgrade, Belgrade;  $^{(b)}$  Vinca Institute of Nuclear Sciences, University of Belgrade, Belgrade, Serbia
- <sup>14</sup> Department for Physics and Technology, University of Bergen, Bergen, Norway
- <sup>15</sup> Physics Division, Lawrence Berkeley National Laboratory and University of California, Berkeley CA, United States of America
- <sup>16</sup> Department of Physics, Humboldt University, Berlin, Germany
- <sup>17</sup> Albert Einstein Center for Fundamental Physics and Laboratory for High Energy Physics, University of Bern, Bern, Switzerland
- $^{18}$  School of Physics and Astronomy, University of Birmingham, Birmingham, United Kingdom
- $^{19\ (a)}$  Department of Physics, Bogazici University, Istanbul;  $^{(b)}$  Department of Physics, Dogus University, Istanbul;  $^{(c)}$  Department of Physics Engineering, Gaziantep University, Gaziantep, Turkey
- $^{20~(a)}$ INFN Sezione di Bologna;  $^{(b)}$  Dipartimento di Fisica e Astronomia, Università di Bologna, Bologna, Italy
- <sup>21</sup> Physikalisches Institut, University of Bonn, Bonn, Germany
- <sup>22</sup> Department of Physics, Boston University, Boston MA, United States of America
- <sup>23</sup> Department of Physics, Brandeis University, Waltham MA, United States of America

- <sup>24</sup> (a) Universidade Federal do Rio De Janeiro COPPE/EE/IF, Rio de Janeiro; (b) Federal University of Juiz de Fora (UFJF), Juiz de Fora; (c) Federal University of Sao Joao del Rei (UFSJ), Sao Joao del Rei; (d) Instituto de Fisica, Universidade de Sao Paulo, Sao Paulo, Brazil
- <sup>25</sup> Physics Department, Brookhaven National Laboratory, Upton NY, United States of America
- <sup>26</sup> (a) National Institute of Physics and Nuclear Engineering, Bucharest; (b) National Institute for Research and Development of Isotopic and Molecular Technologies, Physics Department, Cluj Napoca; (c) University Politehnica Bucharest, Bucharest; (d) West University in Timisoara, Timisoara, Romania
- <sup>27</sup> Departamento de Física, Universidad de Buenos Aires, Buenos Aires, Argentina
- <sup>28</sup> Cavendish Laboratory, University of Cambridge, Cambridge, United Kingdom
- <sup>29</sup> Department of Physics, Carleton University, Ottawa ON, Canada
- <sup>30</sup> CERN, Geneva, Switzerland
- <sup>31</sup> Enrico Fermi Institute, University of Chicago, Chicago IL, United States of America
- 32 (a) Departamento de Física, Pontificia Universidad Católica de Chile, Santiago; (b)

Departamento de Física, Universidad Técnica Federico Santa María, Valparaíso, Chile

- <sup>33</sup> (a) Institute of High Energy Physics, Chinese Academy of Sciences, Beijing; (b)
  Department of Modern Physics, University of Science and Technology of China, Anhui; (c)
  Department of Physics, Nanjing University, Jiangsu; (d) School of Physics, Shandong
  University, Shandong; (e) Physics Department, Shanghai Jiao Tong University, Shanghai,
  China
- <sup>34</sup> Laboratoire de Physique Corpusculaire, Clermont Université and Université Blaise Pascal and CNRS/IN2P3, Clermont-Ferrand, France
- <sup>35</sup> Nevis Laboratory, Columbia University, Irvington NY, United States of America
- <sup>36</sup> Niels Bohr Institute, University of Copenhagen, Kobenhavn, Denmark
- $^{37}$   $^{(a)}$  INFN Gruppo Collegato di Cosenza, Laboratori Nazionali di Frascati;  $^{(b)}$  Dipartimento di Fisica, Università della Calabria, Rende, Italy
- <sup>38</sup> (a) AGH University of Science and Technology, Faculty of Physics and Applied Computer Science, Krakow; (b) Marian Smoluchowski Institute of Physics, Jagiellonian University, Krakow, Poland
- <sup>39</sup> The Henryk Niewodniczanski Institute of Nuclear Physics, Polish Academy of Sciences, Krakow, Poland
- <sup>40</sup> Physics Department, Southern Methodist University, Dallas TX, United States of America
- <sup>41</sup> Physics Department, University of Texas at Dallas, Richardson TX, United States of America
- <sup>42</sup> DESY, Hamburg and Zeuthen, Germany
- <sup>43</sup> Institut für Experimentelle Physik IV, Technische Universität Dortmund, Dortmund, Germany
- <sup>44</sup> Institut für Kern- und Teilchenphysik, Technische Universität Dresden, Dresden,

## Germany

- <sup>45</sup> Department of Physics, Duke University, Durham NC, United States of America
- $^{\rm 46}$  SUPA School of Physics and Astronomy, University of Edinburgh, Edinburgh, United Kingdom
- <sup>47</sup> INFN Laboratori Nazionali di Frascati, Frascati, Italy
- <sup>48</sup> Fakultät für Mathematik und Physik, Albert-Ludwigs-Universität, Freiburg, Germany
- <sup>49</sup> Section de Physique, Université de Genève, Geneva, Switzerland
- $^{50}\ ^{(a)}$ INFN Sezione di Genova;  $^{(b)}$  Dipartimento di Fisica, Università di Genova, Genova, Italy
- <sup>51</sup> (a) E. Andronikashvili Institute of Physics, Iv. Javakhishvili Tbilisi State University, Tbilisi; (b) High Energy Physics Institute, Tbilisi State University, Tbilisi, Georgia
- <sup>52</sup> II Physikalisches Institut, Justus-Liebig-Universität Giessen, Giessen, Germany
- $^{53}$  SUPA School of Physics and Astronomy, University of Glasgow, Glasgow, United Kingdom
- <sup>54</sup> II Physikalisches Institut, Georg-August-Universität, Göttingen, Germany
- <sup>55</sup> Laboratoire de Physique Subatomique et de Cosmologie, Université Joseph Fourier and CNRS/IN2P3 and Institut National Polytechnique de Grenoble, Grenoble, France
- <sup>56</sup> Department of Physics, Hampton University, Hampton VA, United States of America
- <sup>57</sup> Laboratory for Particle Physics and Cosmology, Harvard University, Cambridge MA, United States of America
- <sup>58</sup> (a) Kirchhoff-Institut für Physik, Ruprecht-Karls-Universität Heidelberg, Heidelberg; (b) Physikalisches Institut, Ruprecht-Karls-Universität Heidelberg, Heidelberg; (c) ZITI Institut für technische Informatik, Ruprecht-Karls-Universität Heidelberg, Mannheim, Germany Faculty of Applied Information Science, Hiroshima Institute of Technology, Hiroshima, Japan
- <sup>60</sup> Department of Physics, Indiana University, Bloomington IN, United States of America
- <sup>61</sup> Institut für Astro- und Teilchenphysik, Leopold-Franzens-Universität, Innsbruck, Austria
- <sup>62</sup> University of Iowa, Iowa City IA, United States of America
- <sup>63</sup> Department of Physics and Astronomy, Iowa State University, Ames IA, United States of America
- <sup>64</sup> Joint Institute for Nuclear Research, JINR Dubna, Dubna, Russia
- <sup>65</sup> KEK, High Energy Accelerator Research Organization, Tsukuba, Japan
- <sup>66</sup> Graduate School of Science, Kobe University, Kobe, Japan
- <sup>67</sup> Faculty of Science, Kyoto University, Kyoto, Japan
- <sup>68</sup> Kyoto University of Education, Kyoto, Japan
- <sup>69</sup> Department of Physics, Kyushu University, Fukuoka, Japan
- $^{70}$ Instituto de Física La Plata, Universidad Nacional de La Plata and CONICET, La Plata, Argentina
- <sup>71</sup> Physics Department, Lancaster University, Lancaster, United Kingdom
- $^{72}\ ^{(a)}$ INFN Sezione di Lecce;  $^{(b)}$  Dipartimento di Matematica e Fisica, Università del Salento, Lecce, Italy

- <sup>73</sup> Oliver Lodge Laboratory, University of Liverpool, Liverpool, United Kingdom
- <sup>74</sup> Department of Physics, Jožef Stefan Institute and University of Ljubljana, Ljubljana, Slovenia
- $^{75}$  School of Physics and Astronomy, Queen Mary University of London, London, United Kingdom
- <sup>76</sup> Department of Physics, Royal Holloway University of London, Surrey, United Kingdom
- <sup>77</sup> Department of Physics and Astronomy, University College London, London, United Kingdom
- <sup>78</sup> Louisiana Tech University, Ruston LA, United States of America
- <sup>79</sup> Laboratoire de Physique Nucléaire et de Hautes Energies, UPMC and Université Paris-Diderot and CNRS/IN2P3, Paris, France
- <sup>80</sup> Fysiska institutionen, Lunds universitet, Lund, Sweden
- <sup>81</sup> Departamento de Fisica Teorica C-15, Universidad Autonoma de Madrid, Madrid, Spain
- 82 Institut für Physik, Universität Mainz, Mainz, Germany
- $^{\rm 83}$  School of Physics and Astronomy, University of Manchester, Manchester, United Kingdom
- <sup>84</sup> CPPM, Aix-Marseille Université and CNRS/IN2P3, Marseille, France
- <sup>85</sup> Department of Physics, University of Massachusetts, Amherst MA, United States of America
- <sup>86</sup> Department of Physics, McGill University, Montreal QC, Canada
- <sup>87</sup> School of Physics, University of Melbourne, Victoria, Australia
- <sup>88</sup> Department of Physics, The University of Michigan, Ann Arbor MI, United States of America
- <sup>89</sup> Department of Physics and Astronomy, Michigan State University, East Lansing MI, United States of America
- <sup>90</sup> (a) INFN Sezione di Milano; (b) Dipartimento di Fisica, Università di Milano, Milano, Italy
- <sup>91</sup> B.I. Stepanov Institute of Physics, National Academy of Sciences of Belarus, Minsk, Republic of Belarus
- $^{92}$  National Scientific and Educational Centre for Particle and High Energy Physics, Minsk, Republic of Belarus
- $^{93}$  Department of Physics, Massachusetts Institute of Technology, Cambridge MA, United States of America
- <sup>94</sup> Group of Particle Physics, University of Montreal, Montreal QC, Canada
- <sup>95</sup> P.N. Lebedev Institute of Physics, Academy of Sciences, Moscow, Russia
- <sup>96</sup> Institute for Theoretical and Experimental Physics (ITEP), Moscow, Russia
- <sup>97</sup> Moscow Engineering and Physics Institute (MEPhI), Moscow, Russia
- $^{98}$ D.V. Skobeltsyn Institute of Nuclear Physics, M.V. Lomonosov Moscow State University, Moscow, Russia
- <sup>99</sup> Fakultät für Physik, Ludwig-Maximilians-Universität München, München, Germany
- 100 Max-Planck-Institut für Physik (Werner-Heisenberg-Institut), München, Germany
- <sup>101</sup> Nagasaki Institute of Applied Science, Nagasaki, Japan

- $^{102}$ Graduate School of Science and Kobayashi-Maskawa Institute, Nagoya University, Nagoya, Japan
- $^{103}\ (a)$  INFN Sezione di Napoli;  $^{(b)}$  Dipartimento di Fisica, Università di Napoli, Napoli, Italy
- <sup>104</sup> Department of Physics and Astronomy, University of New Mexico, Albuquerque NM, United States of America
- <sup>105</sup> Institute for Mathematics, Astrophysics and Particle Physics, Radboud University Nijmegen/Nikhef, Nijmegen, Netherlands
- $^{106}$  Nikhef National Institute for Subatomic Physics and University of Amsterdam, Amsterdam, Netherlands
- <sup>107</sup> Department of Physics, Northern Illinois University, DeKalb IL, United States of America
- <sup>108</sup> Budker Institute of Nuclear Physics, SB RAS, Novosibirsk, Russia
- $^{109}$  Department of Physics, New York University, New York NY, United States of America
- <sup>110</sup> Ohio State University, Columbus OH, United States of America
- <sup>111</sup> Faculty of Science, Okayama University, Okayama, Japan
- $^{112}$  Homer L. Dodge Department of Physics and Astronomy, University of Oklahoma, Norman OK, United States of America
- <sup>113</sup> Department of Physics, Oklahoma State University, Stillwater OK, United States of America
- <sup>114</sup> Palacký University, RCPTM, Olomouc, Czech Republic
- <sup>115</sup> Center for High Energy Physics, University of Oregon, Eugene OR, United States of America
- <sup>116</sup> LAL, Université Paris-Sud and CNRS/IN2P3, Orsav, France
- <sup>117</sup> Graduate School of Science, Osaka University, Osaka, Japan
- <sup>118</sup> Department of Physics, University of Oslo, Oslo, Norway
- <sup>119</sup> Department of Physics, Oxford University, Oxford, United Kingdom
- <sup>120</sup> (a) INFN Sezione di Pavia; (b) Dipartimento di Fisica, Università di Pavia, Pavia, Italy
- <sup>121</sup> Department of Physics, University of Pennsylvania, Philadelphia PA, United States of America
- <sup>122</sup> Petersburg Nuclear Physics Institute, Gatchina, Russia
- $^{123}\ ^{(a)}$ INFN Sezione di Pisa;  $^{(b)}$  Dipartimento di Fisica E. Fermi, Università di Pisa, Pisa, Italy
- <sup>124</sup> Department of Physics and Astronomy, University of Pittsburgh, Pittsburgh PA, United States of America
- Laboratorio de Instrumentacao e Fisica Experimental de Particulas LIP, Lisboa; (b) Faculdade de Ciências, Universidade de Lisboa, Lisboa; (c) Department of Physics, University of Coimbra, Coimbra; (d) Centro de Física Nuclear da Universidade de Lisboa, Lisboa; (e) Departamento de Fisica, Universidade do Minho, Braga; (f) Departamento de Fisica Teorica y del Cosmos and CAFPE, Universidad de Granada, Granada (Spain); (g) Dep Fisica and CEFITEC of Faculdade de Ciencias e Tecnologia, Universidade Nova de Lisboa, Caparica, Portugal

- <sup>126</sup> Institute of Physics, Academy of Sciences of the Czech Republic, Praha, Czech Republic
- <sup>127</sup> Czech Technical University in Prague, Praha, Czech Republic
- <sup>128</sup> Faculty of Mathematics and Physics, Charles University in Prague, Praha, Czech Republic
- <sup>129</sup> State Research Center Institute for High Energy Physics, Protvino, Russia
- <sup>130</sup> Particle Physics Department, Rutherford Appleton Laboratory, Didcot, United Kingdom
- <sup>131</sup> Physics Department, University of Regina, Regina SK, Canada
- <sup>132</sup> Ritsumeikan University, Kusatsu, Shiga, Japan
- $^{133}\ ^{(a)}$ INFN Sezione di Roma;  $^{(b)}$  Dipartimento di Fisica, Sapienza Università di Roma, Roma, Italy
- $^{134}\ ^{(a)}$ INFN Sezione di Roma Tor Vergata;  $^{(b)}$  Dipartimento di Fisica, Università di Roma Tor Vergata, Roma, Italy
- $^{135}\ ^{(a)}$ INFN Sezione di Roma Tre;  $^{(b)}$  Dipartimento di Matematica e Fisica, Università Roma Tre, Roma, Italy
- <sup>136</sup> (a) Faculté des Sciences Ain Chock, Réseau Universitaire de Physique des Hautes Energies Université Hassan II, Casablanca; (b) Centre National de l'Energie des Sciences Techniques Nucleaires, Rabat; (c) Faculté des Sciences Semlalia, Université Cadi Ayyad, LPHEA-Marrakech; (d) Faculté des Sciences, Université Mohamed Premier and LPTPM, Oujda; (e) Faculté des sciences, Université Mohammed V-Agdal, Rabat, Morocco
  <sup>137</sup> DSM/IRFU (Institut de Recherches sur les Lois Fondamentales de l'Univers), CEA Saclay (Commissariat à l'Energie Atomique et aux Energies Alternatives), Gif-sur-Yvette, France
- <sup>138</sup> Santa Cruz Institute for Particle Physics, University of California Santa Cruz, Santa Cruz CA, United States of America
- <sup>139</sup> Department of Physics, University of Washington, Seattle WA, United States of America
- $^{140}$  Department of Physics and Astronomy, University of Sheffield, Sheffield, United Kingdom
- <sup>141</sup> Department of Physics, Shinshu University, Nagano, Japan
- <sup>142</sup> Fachbereich Physik, Universität Siegen, Siegen, Germany
- <sup>143</sup> Department of Physics, Simon Fraser University, Burnaby BC, Canada
- <sup>144</sup> SLAC National Accelerator Laboratory, Stanford CA, United States of America
- <sup>145</sup> (a) Faculty of Mathematics, Physics & Informatics, Comenius University, Bratislava; (b) Department of Subnuclear Physics, Institute of Experimental Physics of the Slovak Academy of Sciences, Kosice, Slovak Republic
- <sup>146</sup> (a) Department of Physics, University of Cape Town, Cape Town; (b) Department of Physics, University of Johannesburg, Johannesburg; (c) School of Physics, University of the Witwatersrand, Johannesburg, South Africa
- $^{147\ (a)}$  Department of Physics, Stockholm University;  $^{(b)}$  The Oskar Klein Centre, Stockholm, Sweden
- <sup>148</sup> Physics Department, Royal Institute of Technology, Stockholm, Sweden
- <sup>149</sup> Departments of Physics & Astronomy and Chemistry, Stony Brook University, Stony

Brook NY, United States of America

- <sup>150</sup> Department of Physics and Astronomy, University of Sussex, Brighton, United Kingdom
- <sup>151</sup> School of Physics, University of Sydney, Sydney, Australia
- $^{152}$ Institute of Physics, Academia Sinica, Taipei, Taiwan
- <sup>153</sup> Department of Physics, Technion: Israel Institute of Technology, Haifa, Israel
- <sup>154</sup> Raymond and Beverly Sackler School of Physics and Astronomy, Tel Aviv University, Tel Aviv, Israel
- <sup>155</sup> Department of Physics, Aristotle University of Thessaloniki, Thessaloniki, Greece
- $^{156}$  International Center for Elementary Particle Physics and Department of Physics, The University of Tokyo, Tokyo, Japan
- $^{157}$  Graduate School of Science and Technology, Tokyo Metropolitan University, Tokyo, Japan
- <sup>158</sup> Department of Physics, Tokyo Institute of Technology, Tokyo, Japan
- <sup>159</sup> Department of Physics, University of Toronto, Toronto ON, Canada
- $^{160\ (a)}$  TRIUMF, Vancouver BC;  $^{(b)}$  Department of Physics and Astronomy, York University, Toronto ON, Canada
- <sup>161</sup> Faculty of Pure and Applied Sciences, University of Tsukuba, Tsukuba, Japan
- <sup>162</sup> Department of Physics and Astronomy, Tufts University, Medford MA, United States of America
- <sup>163</sup> Centro de Investigaciones, Universidad Antonio Narino, Bogota, Colombia
- <sup>164</sup> Department of Physics and Astronomy, University of California Irvine, Irvine CA, United States of America
- $^{165~(a)}$ INFN Gruppo Collegato di Udine, Sezione di Trieste, Udine;  $^{(b)}$ ICTP, Trieste;  $^{(c)}$ Dipartimento di Chimica, Fisica e Ambiente, Università di Udine, Udine, Italy
- <sup>166</sup> Department of Physics, University of Illinois, Urbana IL, United States of America
- <sup>167</sup> Department of Physics and Astronomy, University of Uppsala, Uppsala, Sweden
- <sup>168</sup> Instituto de Física Corpuscular (IFIC) and Departamento de Física Atómica, Molecular y Nuclear and Departamento de Ingeniería Electrónica and Instituto de Microelectrónica de Barcelona (IMB-CNM), University of Valencia and CSIC, Valencia, Spain
- <sup>169</sup> Department of Physics, University of British Columbia, Vancouver BC, Canada
- <sup>170</sup> Department of Physics and Astronomy, University of Victoria, Victoria BC, Canada
- <sup>171</sup> Department of Physics, University of Warwick, Coventry, United Kingdom
- <sup>172</sup> Waseda University, Tokyo, Japan
- <sup>173</sup> Department of Particle Physics, The Weizmann Institute of Science, Rehovot, Israel
- <sup>174</sup> Department of Physics, University of Wisconsin, Madison WI, United States of America
- $^{175}$  Fakultät für Physik und Astronomie, Julius-Maximilians-Universität, Würzburg, Germanv
- <sup>176</sup> Fachbereich C Physik, Bergische Universität Wuppertal, Wuppertal, Germany
- <sup>177</sup> Department of Physics, Yale University, New Haven CT, United States of America
- <sup>178</sup> Yerevan Physics Institute, Yerevan, Armenia
- <sup>179</sup> Centre de Calcul de l'Institut National de Physique Nucléaire et de Physique des

- Particules (IN2P3), Villeurbanne, France
- <sup>a</sup> Also at Department of Physics, King's College London, London, United Kingdom
- <sup>b</sup> Also at Institute of Physics, Azerbaijan Academy of Sciences, Baku, Azerbaijan
- $^{c}$  Also at Particle Physics Department, Rutherford Appleton Laboratory, Didcot, United Kingdom
- $^d$  Also at TRIUMF, Vancouver BC, Canada
- <sup>e</sup> Also at Department of Physics, California State University, Fresno CA, United States of America
- f Also at Novosibirsk State University, Novosibirsk, Russia
- <sup>g</sup> Also at CPPM, Aix-Marseille Université and CNRS/IN2P3, Marseille, France
- <sup>h</sup> Also at Università di Napoli Parthenope, Napoli, Italy
- <sup>i</sup> Also at Institute of Particle Physics (IPP), Canada
- $^{j}$  Also at Department of Financial and Management Engineering, University of the Aegean, Chios, Greece
- $^k$  Also at Louisiana Tech University, Ruston LA, United States of America
- <sup>l</sup> Also at Institucio Catalana de Recerca i Estudis Avancats, ICREA, Barcelona, Spain
- $^{m}$  Also at CERN, Geneva, Switzerland
- <sup>n</sup> Also at Ochadai Academic Production, Ochanomizu University, Tokyo, Japan
- <sup>o</sup> Also at Manhattan College, New York NY, United States of America
- <sup>p</sup> Also at Institute of Physics, Academia Sinica, Taipei, Taiwan
- <sup>q</sup> Also at Department of Physics, Nanjing University, Jiangsu, China
- <sup>r</sup> Also at School of Physics and Engineering, Sun Yat-sen University, Guangzhou, China
- $^s$  Also at Academia Sinica Grid Computing, Institute of Physics, Academia Sinica, Taipei, Taiwan
- $^t$  Also at Laboratoire de Physique Nucléaire et de Hautes Energies, UPMC and Université Paris-Diderot and CNRS/IN2P3, Paris, France
- $^{u}$  Also at School of Physical Sciences, National Institute of Science Education and Research, Bhubaneswar, India
- $^{v}$  Also at Dipartimento di Fisica, Sapienza Università di Roma, Roma, Italy
- $^{\it w}$  Also at Moscow Institute of Physics and Technology State University, Dolgoprudny, Russia
- <sup>x</sup> Also at Section de Physique, Université de Genève, Geneva, Switzerland
- $^{y}$  Also at Department of Physics, The University of Texas at Austin, Austin TX, United States of America
- $^{z}$ Also at Institute for Particle and Nuclear Physics, Wigner Research Centre for Physics, Budapest, Hungary
- aa Also at International School for Advanced Studies (SISSA), Trieste, Italy
- $^{ab}$  Also at Department of Physics and Astronomy, University of South Carolina, Columbia SC, United States of America
- ac Also at Faculty of Physics, M.V.Lomonosov Moscow State University, Moscow, Russia
- ad Also at Physics Department, Brookhaven National Laboratory, Upton NY, United States

of America

- $^{ae}$  Also at Moscow Engineering and Physics Institute (MEPhI), Moscow, Russia
- af Also at Department of Physics, Oxford University, Oxford, United Kingdom
- $^{ag}$  Also at Institut für Experimentalphysik, Universität Hamburg, Hamburg, Germany
- $^{ah}$  Also at Department of Physics, The University of Michigan, Ann Arbor MI, United States of America
- ai Also at Discipline of Physics, University of KwaZulu-Natal, Durban, South Africa
- \* Deceased