A CHARGE-COUPLED DEVICE PHOTOMETRIC STUDY OF SOUTH HEMISPHERIC CONTACT BINARY AE PHOENICIS

J.-J. HE^{1,2,3}, S.-B. QIAN^{1,2,3}, E. FERNÁNDEZ LAJÚS^{4,5}, AND C. FARIÑA^{4,5}

¹ National Astronomical Observatories/Yunnan Observatory, Chinese Academy of Sciences, P.O. Box 110, 650011 Kunming, People's Republic of China; hejiajiacn@gmail.com

² United Laboratory of Optical Astronomy, Chinese Academy of Sciences (ULOAC), 100012 Beijing, People's Republic of China Graduate School of the Chinese Academy of Sciences, Beijing 100039, People's Republic of China ⁴ Facultad de Ciencias Astronómicas y Geofísicas, Universidad Nacional de La Plata, 1900 La Plata, Buenos Aires, Argentina ⁵ Instituto de Astrofsica de La Plata (CCT La Plata-CONICET, UNLP), Argentina Received 2008 November 24; accepted 2009 September 5; published 2009 October 6

ABSTRACT

The complete charge-coupled device light curves in B, V, R, and I bands of the short-period binary system, AE Phe, are presented. It is found that the light curves of AE Phe belong to typical EW-type light variation. Photometric solutions were derived by using the 2003 version of the Wilson-Devinney code. It showed that AE Phe is a Wsubtype shallow-contact system ($f = 14.6\%(\pm 0.5\%)$) with a mass ratio of $q = 2.5491(\pm 0.0092)$. The temperature difference between the two components is 227 K. Analysis of the O-C curve suggests that the period of AE Phe shows a long-term continuous increase at a rate of $dP/dt = +6.17(\pm 0.44) \times 10^{-8}$ days year⁻¹. The longterm period increase, the marginal-contact configuration, and the astrophysical parameters of the binary system, all suggest that it is a shallow-contact binary undergoing a thermal relaxation oscillation evolving into a detached binary.

Key words: binaries: close – binaries: eclipsing – stars: evolution – stars: individual (AE Phe)

1. INTRODUCTION

The variability of AE Phe (GSC 08043-00440, HD 9528) was initially detected on Bamberg plates and was reported by Strohmeier et al. (1964). Since its discovery as a W UMa variable in the southern hemisphere by Avery & Sievers (1968), AE Phe has been studied fairly regularly by photoelectric photometry. The photometric investigations of Duerbeck (1978) indicate that the orbit of AE Phe is elliptical. The first photoelectric observations in the *UBV* system were published by Williamon (1975) who determined system elements by the Russell-Merrill method (Russell & Merrill 1952). By combining 35 photographically determined times of minimum reported by Avery & Sievers (1968), Williamon determined a period of $0^{d}36237459(\pm0.00000025)$ for AE Phe and did not find any period change over a short period of time. It was suggested that the two following light elements should be used for time of minimum calculations:

Primary minimum = HJD24408578140 +
$$0^{136237459} \times E$$
; (1)

Secondary minimum = $HJD2440857.8162 + 0.36237459 \times E$.

Williamon (1975) and Grønbech (1976) found that the light curves of AE Phe were asymmetric from their observations. Grønbech (1976) found that a maximum brightness occurs at phase 0.25, which is 0.02 mag brighter in the *I* band. Williamon (1975) found that the secondary eclipse was asymmetric. One year later, Grønbech (1976) used all available times of primary minimum and improved the linear ephemeris as

$$\text{Min I} = \text{HJD2441699.57074}(\pm 0.00004)
 + 0.36237186(0.00000016) \times E.
 (3)$$

Because of the asymmetries and the variability of the light curves of AE Phe, comparison with synthetic light curves was difficult. Niarchos & Duerbeck (1991) analyzed four B,

V light curves of AE Phe observed between 1970 and 1978 using the Wilson-Devinney (W-D) code. System parameters derived from light-curve fitting showed that although results were in good agreement, the mean photometric mass ratio of $q_{\rm phot} = 0.391$ was 13% lower than the mean spectroscopic mass ratio $q_{\rm sp} \sim 0.45$. Whereas the earlier unspotted modeling by Maceroni et al. (1981) obtained reasonable model fits to B and V band light curves, a later paper (Maceroni & van't Veer 1994 (hereafter M94)) resulted in much improved fits by allowing for the presence of either hot or cool spots. They also gave a linear ephemeris in JD

$$Min I = JD2447852.69824(\pm 0.00007) + 0d.36237274(0.00000007) × E.$$
 (4)

The most recent analysis of the AE Phe system was reported by Barnes et al. (2004). They presented high-resolution Doppler images of AE Phe. They used Doppler imaging through use of high-resolution spectroscopy to analyze the AE Phe system.

2. THE CCD PHOTOMETRIC LIGHT CURVES

The observations of AE Phe in the B, V, R, and I bands were carried out on 2007 November 3, 4, 5, 6, 7, and 8 with the 0.6 m Helen Sawyer Hogg reflector telescope (f/15 Cassegrain) at Complejo Astronómico El Leoncito observatory, San Juan, Argentina. The field of view of the charge-coupled device (CCD) photometric system is 4 arcmin × 4 arcmin. The comparison star, TYC 8043-424-1, is 4.3 mag fainter than AE Phe (at maximum). It was the only reasonable choice, considering the field of our frames $4' \times 4'$. The check star, 2Mass J01324426-4931146, is about 1.7 mag fainter than the comparison star. This star is so faint that it is of limited use when assessing the comparison star for non-variability. The scatter (checkcomparison) is about 0.1 mag, but there are no measurable systematic variations. The coordinates of the variable star, the comparison star, and the check star are listed in Table 1. Calibrations images (sky flats, darks, bias) were not available

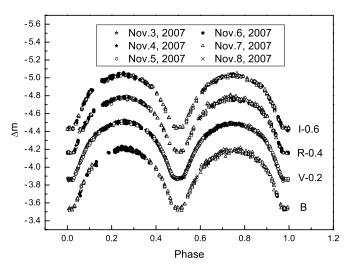


Figure 1. CCD photometric observations of AE Phe obtained in 2007.

 Table 1

 Coordinates of AE Phe, the Comparison, and the Check Stars

Stars	α_{2000}	δ_{2000}
AE Phe	01h32m32s9	-49°31′40′.′8
The comparison	$01^{h}32^{m}33^{s}.4$	-49°28′54″.3
The check	01h32m44s3	-49°31′13″.7

 Table 2

 New CCD Times of Light Minimum for AE Phe

No.	JD (Hel.)	Error (days)	Method	Min	Filter
1	2454409.6791	± 0.0001	CCD	I	\overline{V}
2	2454410.5842	± 0.0002	CCD	II	V
3	2454410.7661	± 0.0001	CCD	I	V
4	2454411.6718	± 0.0003	CCD	II	\underline{B}
	2454411.6714	± 0.0003	CCD	II	R
	2454411.6719	± 0.0002	CCD	II	I
5	2454412.5780	± 0.0003	CCD	I	B
	2454412.5781	± 0.0002	CCD	I	R
	2454412.5779	± 0.0002	CCD	I	I
6	2454412.7589	± 0.0003	CCD	II	B
	2454412.7583	± 0.0003	CCD	II	R
	2454412.7589	± 0.0003	CCD	II	I

for every night, mainly because of bad weather conditions to acquire sky flats at twilight. Also, this telescope does not have a reliable system for acquiring dome flats and hence we do not calibrate the images. In case of any second-order flat-fielding errors (arising from use of limited calibration frames from night to night), the three stars (AE Phe, comparison, and check) were kept on the same pixels of the frame throughout the observing run. The PHOT task (which measures magnitudes for a list of stars) in the IRAF⁶ aperture photometry package was used to reduce the observed images. The complete CCD light curves in B, V, R, and I bands with respect to the linear ephemeris of Equation (5) are shown in Figure 1. By using a least-squares parabolic fitting method, the CCD times of light minimum were determined and listed in Table 2.

Table 3 (O-C) Values of Light Minimum Times for AE Phe

(0 - c) values of Eight William Times for AE The					
2400000+	Min	E	(O-C)	Residual	Reference
40857.6355(4)	II	-19303.5	0.00456	0.0015	Williamon (1975)
40857.8125	I	-19303	0.00037	-0.0027	Williamon (1975)
40858.5391	I	-19301	0.00222	-0.0009	Williamon(1975)
40860.7137(2)	I	-19295	0.00259	-0.0005	Williamon (1975)
40867.5979	I	-19276	0.00170	-0.0014	Williamon (1975)
40867.7817(2)	II	-19275.5	0.00431	0.0012	Williamon (1975)
41969.57079(6)	I	-16235	-0.00192	-0.0031	Grønbech (1976)
41972.65165(6)	II	-16226.5	-0.00123	-0.0024	Grønbech (1976)
41972.83204(6)	I	-16226	-0.00203	-0.0032	Grønbech (1976)
41973.73875(6)	II	-16223.5	-0.00125	-0.0024	Grønbech (1976)
42634.8892	I	-14399	-0.00047	-0.0008	W88
42654.8197	I	-14344	-0.00048	-0.0008	W88
42662.7922	I	-14322	-0.00019	-0.0005	W88
42663.8793	I	-14319	-0.00021	-0.0005	W88
42667.8656	I	-14308	-0.00001	-0.0003	W88
42671.8517	I	-14297	-0.00002	-0.0003	W88
42996.9009	I	-13400	0.00054	0.0006	W88
43003.7860	I	-13381	0.00055	0.0006	W88
43020.8177	I	-13334	0.00072	0.0008	W88
43040.7512	I	-13279	0.00370	0.0038	W88
43053.7950	I	-13243	0.00207	0.0022	W88
43064.6664	I	-13213	0.00227	0.0024	W88
43080.6108	I	-13169	0.00226	0.0024	W88
43442.6206	I	-12170	0.00136	0.0018	W88
43732.8819	I	-11369	0.00183	0.0025	W88
43753.8998	I	-11311	0.00209	0.0027	W88
43777.8166	I	-11245	0.00227	0.0029	W88
43797.7474	I	-11190	0.00255	0.0032	W88
47851.79213(4)		-2.5	-0.00002	-0.0008	M94
47852.69841(4)		0	0.00028	-0.0005	M94
48213.62149(4)		996	0.00002	-0.0013	M94
48214.70932(7)		999	0.00067	-0.0006	M94
48215.61454(4)		1001.5	-0.00009	-0.0014	M94
48216.70165(4)		1004.5	-0.00016	-0.0014	M94
48217.60758(4)		1007	-0.00021	-0.0015	M94
48218.69470(4)		1010	-0.00027	-0.0016	M94
48219.60063(4)		1012.5	-0.00032	-0.0016	M94
54409.6791(1)	II	18094.5	0.02008	0.0007	This paper
54410.5842(2)	I	18097	0.01925	-0.0001	This paper
54410.7661(1)	II	18097.5	0.01997	0.0006	This paper
54411.6717(3)	I	18100	0.01963	0.0003	This paper
54412.5780(3)	II	18102.5	0.02000	0.0006	This paper
54412.7587(3)	I	18103	0.01951	0.0002	This paper

3. ORBITAL PERIOD CHANGE OF AE PHE

To study the variations of the orbital period, we collect all the available photoelectric and CCD times of light minimum from the literature (Williamon 1975; Grønbech 1976; Walter & Duerbeck 1988 (hereafter W88); M94). We revised the M94 published JD times of light minimum to HJD. All the photoelectric and CCD times of light minimum are listed in the first column of Table 3. Using all the available times of light minimum, we obtained a new ephemeris

$$Min I = HJD2447852.6995 + 0^{!}36237307 \times E.$$
 (5)

The (O-C) values (observational times of light minimum-calculational times of light minimum) calculated by Equation (5) are listed in the fourth column of Table 3 and plotted in the upper panel of Figure 2. In Table 3, the first six minima are taken over a period of around 11 days. And yet, the scatter in the O-C is around 0.005. We believe that this scatter is in fact very likely

⁶ IRAF is distributed by the National Optical Astronomy Observatory, which is operated by the Association of Universities for Research in Astronomy, Inc., under cooperative agreement with the National Science Foundation.

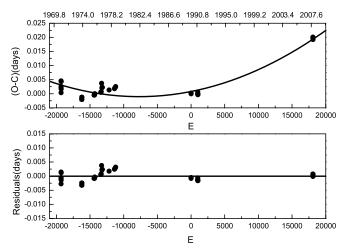


Figure 2. (O - C) diagram of the short-period close binary AE Phe based on all available photometric and CCD times of light minimum. The quadratic fit (solid line) showed a long-term period decrease. Residuals with respect to the quadratic ephemerides are shown in the lower panel.

Table 4 Photometric Solutions for AE Phe

Parameters	Photometric	Errors	Parameters	Photometric	Errors	
	Elements			Elements		
$g_1 = g_2$	0.32	Assumed	$q(M_2/M_1)$	2.5491	±0.0092	
$A_1 = A_2$	0.5	Assumed	$\Omega_{ m in}$	6.0120		
x_{1bol}	0.644	Assumed	$\Omega_{ m out}$	5.4011		
x_{2bol}	0.646	Assumed	T_2	6083K	$\pm 4K$	
y ₁ bol	0.233	Assumed	i	86.45	± 0.24	
y _{2bol}	0.224	Assumed	$L_1/(L_1+L_2)(B)$	0.3475	± 0.0028	
x_{1B}	0.814	Assumed	$L_1/(L_1+L_2)(V)$	0.3357	± 0.0022	
x_{2B}	0.825	Assumed	$L_1/(L_1+L_2)\left(R\right)$	0.3288	± 0.0019	
y_{1B}	0.221	Assumed	$L_1/(L_1+L_2)$ (<i>I</i>)	0.3234	± 0.0017	
y_{2B}	0.195	Assumed	$\Omega_1 = \Omega_2$	5.9230	± 0.0031	
x_{1V}	0.724	Assumed	$r_1(pole)$	0.2879	± 0.0003	
x_{2V}	0.739	Assumed	$r_1(\text{side})$	0.3011	± 0.0003	
y_1v	0.271	Assumed	$r_1(\text{back})$	0.3388	± 0.0005	
y_2v	0.260	Assumed	$r_2(pole)$	0.4408	± 0.0002	
x_{1R}	0.631	Assumed	$r_2(\text{side})$	0.4723	± 0.0003	
x_{2R}	0.647	Assumed	$r_2(back)$	0.5014	± 0.0004	
y_{1R}	0.278	Assumed	f	14.6%	$\pm 0.5\%$	
y_{2R}	0.270	Assumed	$\Sigma\omega(O-C)^2$	0.01220		
x_{1I}	0.539	Assumed				
x_{2I}	0.554	Assumed				
<i>y</i> 1 <i>I</i>	0.264	Assumed				
<i>y</i> 2 <i>I</i>	0.258	Assumed				
T_1	6310K	Assumed				

due to measurement uncertainty. And the uncertainty of all the O-C points will effect on the uncertainty of result. As shown in this figure, the orbital period of AE Phe is visible. A least-squares solution yields the following ephemeris

$$(O-C)_1 = 2447852.7002(\pm 0.0024) + 0.36237354$$

 $\times (\pm 0.00000002) \times E + 3.06(\pm 0.22)$
 $\times 10^{-11} \times E^2.$ (6)

With the quadratic term of this ephemeris, a continuous period increase, at a rate of $dP/dt = 3.06(\pm 0.22) \times 10^{-11} \times 2 \times 365.24/0.36237354 = +6.17(\pm 0.44) \times 10^{-8}$ days year⁻¹ is determined. The residuals from Equation (6) are showed in the lower panel of Figure 2.

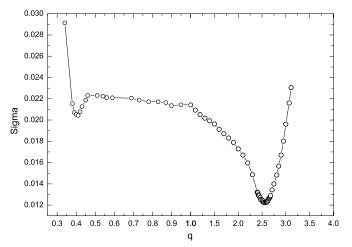


Figure 3. Relation between Sigma and q for AE Phe.

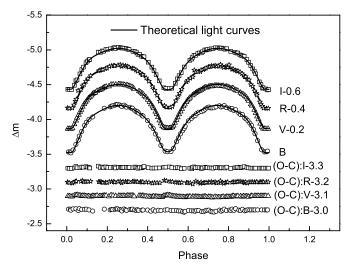


Figure 4. Observed light curves of AE Phe in *B*, *V*, *R*, and *I* bands and their fits by theoretical light curves by using the W–D code. The lower parts are the scattering of observed light curves and theoretical light curves.

4. PHOTOMETRIC SOLUTIONS OF AE PHE

The light curves displayed in Figure 1 are almost symmetric (the differences of the two light maximum in all light curves in four bands are all less than 0.01 mag) and show typical EWtype variations, which enable to determine reliable photometric parameters of the binary star. In order to obtain photometric solutions and understand the evolutionary state of the binary system, we analyze the present B, V, R, and I light curves with the fourth version of the W-D code (Wilson & Devinney 1971; Wilson 1990, 1994; Wilson & Van Hamme 2003). The temperature of star 1 (star eclipsed at primary light minimum) was chosen as $T_1 = 6310 \text{ K}$ (Barnes et al. 2004). As shown in Figure 1, the light curves are typical EW type where the depths of both minima are nearly the same indicating the nearly same temperature of both components. Therefore, we take the same values of the gravity-darkening coefficients and the bolometric albedo for both components, i.e., $g_1 = g_2 = 0.32$ (Lucy 1967) and $A_1 = A_2 = 0.5$ (Rucinski 1969). The limb-darkening coefficients were used according to Claret & Gimenez (1990) (x and y are the bolometric and bandpass limb-darkening coefficients). The adjustable parameters were the orbital inclination i; the mean temperature of star 2, T_2 ;

the monochromatic luminosity of star 1, L_{1B} , L_{1V} , L_{1R} , and L_{1I} ; and the dimensionless potential of star 1 ($\Omega_1 = \Omega_2$, mode 3 for overcontact configuration). A q-search method was used to determine the mass ratio of the system. Solutions were carried out for a series of values of the mass ratio. For each value of q, the calculation started at mode 2 (detached mode) and we found that the solutions usually converged to mode 3 (overcontact configuration). The relation between the resulting sum Σ of weighted square deviations and q is plotted in Figure 3.

A minimum value was obtained at q=2.56. Therefore, we chose the initial value of q as 2.56 and made it an adjustable parameter. Then, we performed a differential correction until it converged and final solutions were derived. The solution converged at $q=2.5491(\pm0.0092)$. The photometric solutions are listed in Table 4 and the theoretical light curves computed with those photometric parameters are plotted in Figure 4. The solution reveals that AE Phe is a shallow-contact binary system with a low degree of overcontact of $f=14.6\%(\pm0.5\%)$.

5. DISCUSSIONS AND CONCLUSIONS

Williamon (1975) and Grønbech (1976) found that the light curves of AE Phe were asymmetric from their observations. Grønbech (1976) found that a maximum brightness occurs at phase 0.25, which is 0.02 mag brighter in the *I* band. Williamon (1975) found that the secondary eclipse was asymmetric. In Figure 1, one can see that the asymmetries of the *B*, *V*, *R*, and *I* bands are all less than 0.01 mag.

Our light-curve solution using W-D code indicates that AE Phe is a shallow-contact binary system with a mass ratio of $q = 2.5491(\pm 0.0092)$ (or $q = m_1/m_2 = 0.3923$). The mass ratio obtained by us is close to the spectroscopic mass ratio $q = m_1/m_2 = 0.3935$ obtained by Barnes et al. (2004) and $q_{\text{phot}} = 2.5332 \text{ for } 1970, 2.6067 \text{ for } 1973, 2.5226 \text{ for } 1975, \text{ and}$ 2.5675 for 1978 obtained by Niarchos & Duerbeck (1991) who analyzed four B and V light curves of AE Phe observed between 1970 and 1978 also using the W-D code. The orbital inclination of $i = 86.45(\pm 0.24)$ obtained by us is close to the spectroscopic orbital inclination of $i = 86^{\circ}.25(\pm 0^{\circ}.05)$ obtained by Barnes et al. (2004) and $i = 84^{\circ}.402$ for 1970, 86°.006 for 1973, 86°.172 for 1975, and 85°.339 for 1978 obtained by Niarchos & Duerbeck (1991). We have shown that the W–D code can be used to search for the mass ratio of the binary system using an iterative algorithm from the CCD photometric study for the high orbital inclination contact binary system. The less massive component has a temperature up to $\Delta T = 227$ K higher than the more massive one. The temperature difference of two components 227 K is lower than 410 K obtained by Barnes et al. (2004) from their spectroscopic observations. The degree of geometrical contact, defined by $f = (\Omega_{\rm in} - \Omega)/(\Omega_{\rm in} - \Omega_{\rm out})$, is 14.6%(± 0.5 %), meaning that AE Phe is a W-subtype shallow-contact binary system. The degree of contact 14.6% is less than these obtained by Niarchos & Duerbeck (1991) (28% for 1970, 25% for 1973, 19% for 1975, 20% for 1978). We believe our solutions are more reliable because they are based on four different band light curves and all the light curves are almost symmetric.

The period analysis in Section 3 indicates that the period of AE Phe is increasing continuously at a rate of dP/dt = $+6.17 \times 10^{-8}$ days year⁻¹, which can be explained by mass transfer from the secondary to the primary component. Based on the period changes of 30 W-subtype contact binaries, Qian (2001) found that systems showing period increase usually have a higher mass ratio (q > 0.4), while the period of low-mass ratio systems (q < 0.4) show secular decreases. The conclusion was later expanded by Qian (2003) to both W- and A-subtype contact binaries who gave the relations between the period variation and the mass ratio and the orbital period. And the long-term period increase of AE Phe is in agreement with the conclusions. Secular period variations, both decreasing and increasing, are common for W UMa-type binaries. Qian (2003) obtained some statistical relations of contact binaries and pointed out that the combination of the thermal relaxation oscillation (TRO) and the variable angular momentum loss (AML) should drive W UMa-type binaries to oscillate around a critical mass ratio, while the critical mass ratio varies with the mass of the primary component. The long-term period increase may suggest that AE Phe is on the TRO-controlled stage of the evolutionary scheme. As shown in the residual plot of Figure 2, we do not know whether AE Phe shows shorter timescale variations because of the insufficiency of times of light minimum between epochs -11190 and epochs -2.5 and between epochs 1012.5 and epochs 18094.5. To further understand the properties of the variation of the light curve and the orbit period of the south hemispheric contact binary AE Phoenicis, long-term photometric monitoring is needed.

This work is partly supported by Yunnan Natural Science Foundation (Nos. 2005A0059M and 2008CD157), the National Key Fundamental Research Project through grant 2007CB815406, and Special Foundation of President of the Chinese Academy of Sciences. CCD photometric observations of AE Phe were obtained with the 0.6 m Helen Sawyer Hogg telescope at Complejo Astronómico El Leoncito, Argentina.

REFERENCES

```
Avery, R., & Sievers, J. 1968, Veröff. Remeis-Sternw. Bamberg 7, No. 76
Barnes, J. R., Lister, T. A., Hilditch, R. W., & Collier Cameron, A. 2004,
    MNRAS, 348, 1321
Claret, A., & Gimenez, A. 1990, A&A, 230, 412
Duerbeck, H. W. 1978, Acta Astron., 27, 51
Grønbech, B. 1976, A&AS, 24, 399
Lucy, L. B. 1967, Zert. Astrophys., 65, 89
Maceroni, C., Milano, L., Russo, G., & Sollazzo, C. 1981, A&AS, 45, 187
Maceroni, C., & van't Veer, F. 1994, A&A, 289, 871
Niarchos, P. G., & Duerbeck, H. W. 1991, A&A, 247, 399
Qian, S. B. 2001, MNRAS, 328, 635
Qian, S. B. 2003, MNRAS, 342, 1260
Rucinski, S. M. 1969, A&A, 19, 245
Russell, H. N., & Merrill, J. E. 1952, Princeton Univ. Obs. Contrib. No. 26
Strohmeier, W., Knigge, R., & Ott, H. 1964, IBVS, 70
Walter, K., & Duerbeck, H. W. 1988, A&A, 189, 89
Williamon, R. M. 1975, AJ, 80, 140
Wilson, R. E. 1990, ApJ, 356, 613
Wilson, R. E. 1994, PASP, 106, 921
Wilson, R. E., & Devinney, E. J. 1971, ApJ, 166, 605
Wilson, R. E., & Van Hamme, W. 2003, Computing Binary Stars Observables
   (W-D Program, 4th ed.; Gainesville, FL: Univ. Florida)
```