Surface and curvature properties of charged strangelets in compact objects

G. Lugones¹ and A. G. Grunfeld^{2,3}

¹Universidade Federal do ABC, Centro de Ciências Naturais e Humanas, Avenida dos Estados 5001-Bangú, CEP 09210-580, Santo André, SP, Brazil ²CONICET, Godoy Cruz 2290, Buenos Aires, Argentina

³Departamento de Física, Comisión Nacional de Energía Atómica, Av. Libertador 8250, (1429) Buenos Aires, Argentina

(Received 12 October 2020; revised 22 February 2021; accepted 17 March 2021; published 29 March 2021)

Droplets of absolutely stable strange quark matter (strangelets) immersed in a lepton background may be the energetically preferred composition of strange star crusts and may also constitute the interior of a new class of stellar objects known as strangelet dwarfs. In this work we calculate the surface tension σ and the curvature coefficient γ of charged strangelets as a function of the baryon number density, the temperature, the chemical potential of trapped neutrinos, the strangelet size, the electric potential, and the electric charge at their boundary. Strange quark matter in chemical equilibrium and with global electric charge neutrality is described within the MIT bag model. We focus on three different astrophysical scenarios, namely, cold strange stars, protostrange stars, and postmerger strange stars, characterized by the temperature and the amount of neutrinos trapped in the system. Finite-size effects are implemented within the multiple reflection expansion framework. We find that σ decreases significantly as the strangelet's boundary becomes more positively charged. This occurs because σ is dominated by the contribution of s quarks which are the most massive particles in the system. Negatively charged s-quarks are suppressed in strangelets with a large positive electric charge, diminishing their contribution to σ and resulting in smaller values of the total surface tension. We also verify that the more extreme astrophysical scenarios, with higher temperatures and higher neutrino chemical potentials, allow higher positive values of the strangelet's electric charge at the boundary and consequently smaller values of σ . In contrast, γ is strongly dominated by the density of light (u and d) quarks and is quite independent of the charge-per-baryon ratio, the temperature and neutrino trapping. We discuss the relative importance of surface and curvature effects as well as some astrophysical consequences of these results.

DOI: 10.1103/PhysRevC.103.035813

I. INTRODUCTION

It has been conjectured some decades ago that the so called strange quark matter (SQM), made up of roughly the same amounts of up, down and strange quarks, could be the true ground state of strongly interacting matter [1–4]. Such possibility attracted much interest in the 1980s (see the papers in Ref. [5] and references therein) and several applications of SQM in physics and astrophysics were investigated, including the possible existence of *strangelets* (tiny quark lumps of SQM) and *strange stars* (compact stars where SQM extends from the stellar center all the way to the stellar surface).

The interface between quarks and the vacuum is of crucial importance for understanding the properties of stellar objects made of SQM. In the pioneer study of Alcock, Farhi and Olinto [6], it was suggested that strange stars would be characterized by an enormous density gradient at the surface and may have a thin crust with the same composition as the pre-neutron drip outer layer of a conventional neutron star crust, supported by a large outward-directed electric field due to quarks. This possibility was reexamined more recently by Jaikumar, Reddy and Steiner [7] who suggested that a homogeneous and locally charged neutral phase of quarks and electrons could become unstable to phase separation at small pressures. Instead, a mixed phase made up of strangelets embedded in a uniform electron background would be energetically favored if the quark matter surface tension is below some critical value. The stability of these strangelets was further analysed in detail taking into account electrostatic effects, including Debye screening, and an arbitrary surface tension at the interface between vacuum and quark matter [8]. It was found that below a critical surface tension of the order of a few MeV/fm², large strangelets are unstable to fragmentation and the surface of a strange star will form a crust consisting of a crystal of charged strangelets immersed in a neutralizing background of electrons. At the surface of this crust there would be no electric field. The width of this strangelet-crystal crust was then calculated by Alford and Eby [9]. They showed that for a star of radius 10 km and mass $1.5M_{\odot}$ we can expect a thickness ranging from zero to hundreds of meters. When the strange quark is heavier and the surface tension is smaller the crust tends to be larger. For smaller quark stars it will be even thicker.

As emphasized by Alford, Han, and Reddy [10], in the scenario of low surface tension strange stars are not selfbound compact objects, i.e., the strangelet crust is bound to the star gravitationally and not by strong interactions as in traditional strange stars. In this sense, they resemble stars made of nuclear matter and the mass-radius relation has a branch of compact stars and another branch of low-mass large-radius objects (analogous to white dwarfs) denominated strangelet dwarfs [10].

In this work we will study the surface tension and the curvature coefficient of strangelets that would compose the strangelet crust of strange stars or the interior of strangelet dwarfs described before. In large strangelets, Debye screening causes the positive charge density to migrate towards the surface, resulting in a charged skin whose thickness is of order the Debye length λ_D (~5 fm in quark matter) and a neutral interior [8]. In contrast, in small enough strangelets electric charge will be distributed all along their interiors. However, the surface tension is determined by the thermodynamic state within a *thin layer* below the strangelet boundary. The thickness of this layer must be of the order of the strong interaction's length scale; therefore, it is extremely thin $(\ll \lambda_D)$. To let the analysis as general as possible, we will not describe in this work the internal structure of these strangelets within a self-consistent formalism but rather calculate the surface tension taking as inputs the values of the relevant thermodynamic quantities at the strangelet boundary. We will assume that strange quark matter is a mixture of u, d, and s quarks described within the MIT bag model plus electrons and neutrinos, all them in chemical equilibrium under weak interactions. We will adopt typical thermodynamic conditions prevailing in cold strange stars, hot leptonized protostrange stars, and hot postbinary merger strange stars. Finite-size effects will be included by means of the multiple reflection expansion (MRE) formalism [11–17].

This paper is organized as follows. In Sec. II we summarize the MRE formalism and describe the thermodynamic constrains imposed on strange quark matter such as chemical equilibrium, neutrino trapping and global electric charge neutrality. In Sec. III we present our results and in Sec. IV our main conclusions.

II. SURFACE TENSION OF CHARGED STRANGELETS

A. The model

Let us consider an electrically charged strangelet composed by u, d, and s quarks, electrons, and neutrinos, all in chemical equilibrium under weak interactions. Surface tension is determined by the state of strange quark matter at the strangelet's boundary, thus, we will focus on particles in that region. The single-particle dispersion relation for quarks and electrons has the form

$$E = (k^2 + m^2)^{1/2} + q|e\phi|, \qquad (1)$$

where ϕ is the electric potential at the boundary, *m* is the particle's mass, *k* its momentum, *E* its energy, and we have $q_u = 2/3$, $q_d = -1/3$, $q_s = -1/3$, $q_e = -1$ for quarks *u*, *d*, *s*, and electrons, respectively. In general, the electric potential is a function of the position inside the strangelet and its surface value ϕ should be determined self-consistently by means of the Poisson equation (see, e.g., Ref. [8]). However, to keep

TABLE I. Infrared cutoff Λ_{IR} for different particle masses *m* and different values of the drop's radius *R*.

Particles	m[MeV]	<i>R</i> [fm]	$\Lambda_{\rm IR} [{\rm MeV}]$
Quarks <i>u</i> , <i>d</i>	5	3	51.33
	5	5	32.47
	5	10	18.02
Quark s	150	3	96.89
	150	5	63.00
	150	10	33.65

our analysis as general as possible, we will treat ϕ as an input parameter in this work.

Effects due to the finite size of the strangelet will be taken into account within the MRE framework [11-14]. In this formalism, the modified density of states of a finite spherical droplet is given by

$$\rho_{\text{MRE},i}(k, m_i, R) = 1 + \frac{6\pi^2}{kR} f_{S,i} + \frac{12\pi^2}{(kR)^2} f_{C,i}, \qquad (2)$$

where

$$f_{S,i}(k) = -\frac{1}{8\pi} \left(1 - \frac{2}{\pi} \arctan \frac{k}{m_i} \right)$$
(3)

is the surface contribution to the new density of states, and the curvature contribution is given in the Madsen ansatz [12]

$$f_{C,i}(k) = \frac{1}{12\pi^2} \left[1 - \frac{3k}{2m_i} \left(\frac{\pi}{2} - \arctan \frac{k}{m_i} \right) \right].$$
(4)

When finite-size effects are added, the thermodynamic integrals are obtained from the bulk ones by means of the following replacement [18,19]:

$$\int_0^\infty \cdots \frac{k^2 dk}{2\pi^2} \longrightarrow \int_{\Lambda_{\rm IR}}^\infty \cdots \frac{k^2 dk}{2\pi^2} \rho_{\rm MRE},\tag{5}$$

where Λ_{IR} is the largest solution of the equation $\rho_{MRE}(k) = 0$ with respect to the momentum k. Λ_{IR} depends on m and R and its values are given in Table I. Since leptons form a uniform background, the above prescription applies only to quarks, which feel the strong interaction and are confined within a finite spherical region.

We will describe quark matter by means of the grand thermodynamic potential of the MIT bag model including finite-size effects:

$$\Omega = -\sum_{i=u,d,s} \frac{g_i V}{6\pi^2} \int_{\Lambda_{\rm IR,i}}^{\infty} \frac{\partial E_i}{\partial k} (F_i + \bar{F}_i) \rho_{\rm MRE,i} k^3 dk + BV - \sum_{i=e,v_e} \frac{g_i V}{6\pi^2} \int_0^{\infty} \frac{(F_i + \bar{F}_i)}{\sqrt{k^2 + m_i^2}} k^4 dk, \qquad (6)$$

where *B* is the bag constant, and g_i is the particle's degeneracy (6 for quarks, 2 for electrons, and 1 for neutrinos). The

Fermi-Dirac distribution functions for particles and antiparticles are

$$F_{i} = \frac{1}{e^{(E_{i} - \mu_{i})/T} + 1},$$

$$\bar{F}_{i} = \frac{1}{e^{(E_{i} + \mu_{i})/T} + 1},$$
(7)

where μ_i is the chemical potential. Equation (6) can be rearranged as

$$\Omega = -PV + \sigma S + \gamma C, \tag{8}$$

where the pressure *P*, the surface tension σ and the curvature coefficient γ can be obtained, respectively, from the volume $(V = \frac{4}{3}\pi R^3)$, the surface $(S = 4\pi R^2)$, and the curvature $(C = 8\pi R)$ contribution to the thermodynamic potential (see Refs. [18,19] for further details):

$$P = \sum_{u,d,s} \frac{g_i}{6\pi^2} \int_{\Lambda_{\rm IR,i}}^{\infty} \frac{(F_i + \bar{F}_i)}{\sqrt{k^2 + m_i^2}} k^4 dk - B + \sum_{e,\nu_e} \frac{g_i}{6\pi^2} \int_0^{\infty} \frac{(F_i + \bar{F}_i)}{\sqrt{k^2 + m_i^2}} k^4 dk,$$
(9)

$$\sigma = \sum_{u,d,s} \sigma_i = \sum_{u,d,s} \frac{g_i}{3} \int_{\Lambda_{\rm IR,i}}^{\infty} \frac{(F_i + \bar{F}_i) f_{S,i} k^3 dk}{\sqrt{k^2 + m_i^2}},$$
 (10)

$$\gamma = \sum_{u,d,s} \gamma_i = \sum_{u,d,s} \frac{g_i}{3} \int_{\Lambda_{\mathrm{IR},i}}^{\infty} \frac{(F_i + \bar{F}_i) f_{C,i} k^2 dk}{\sqrt{k^2 + m_i^2}}.$$
 (11)

Notice that *B* is absorbed in the pressure *P* and therefore, the surface tension and the curvature coefficient are independent of the bag constant in the present model. Since we focus here only on σ and γ , we will not adopt any specific *B*, but we will assume that its value is such that the energy per baryon of bulk quark matter at vanishing pressure and temperature is lower than the neutron's mass (the so called Bodmer-Witten-Terazawa conjecture [2,3]).

The particle number density n_i for the *i*th quark species is

$$n_i = \frac{g_i}{2\pi^2} \int_{\Lambda_{\mathrm{IR},i}}^{\infty} (F_i - \bar{F}_i) \rho_{\mathrm{MRE},i} k^2 dk, \qquad (12)$$

and for electrons and electron neutrinos we have

$$n_{i} = \frac{g_{i}}{2\pi^{2}} \int_{0}^{\infty} (F_{i} - \bar{F}_{i})k^{2}dk, \qquad (13)$$

with the dispersion relations $E_e = (k^2 + m_e^2)^{1/2} - |e\phi|$ and $E_v = k$, respectively.

B. Thermodynamic constrains

In this work we are interested in SQM nuggets immersed in a leptonic background at the crust of strange stars or the interior of strangelet dwarfs. In this situation quark matter is in chemical equilibrium under weak interactions, which means that the chemical potentials of different species are related by

$$\mu_d = \mu_u + \mu_e - \mu_{\nu_e}, \tag{14}$$

$$\mu_s = \mu_d. \tag{15}$$

Additionally, charge neutrality should be imposed globally (not locally). In this work, we will focus on the electric charge of quark matter near the strangelet's boundary because σ is calculated there. We will write the global charge neutrality condition in a form that expresses the fact that matter at the boundary can be locally charged:

$$\left(\frac{2}{3}n_u - \frac{1}{3}n_d - \frac{1}{3}n_s - n_e\right) = n_Q \ge 0.$$
 (16)

The charge density n_Q at the boundary must be positive because the lepton background is composed by negative particles (in our model only electrons). Similar to ϕ , the value of n_Q should be determined self consistently using the Poisson equation for each specific strangelet. In fact, this is the approach adopted in Ref. [8] where explicit profiles of these quantities are obtained. However, notice that in the calculations of Ref. [8] the surface tension enters as a free parameter. In our work we will adopt a different (and in some sense complementary) approach. We will treat n_Q as a free input quantity to determine the sensitivity of the surface tension to changes in this variable. For convenience, we will write the charge density in terms of the charge-per-baryon ratio,

$$\xi \equiv \frac{n_Q}{n_B},\tag{17}$$

and will span all possible values of ξ . Therefore, our condition for the electric charge density will read

$$\frac{2}{3}n_u - \frac{1}{3}n_d - \frac{1}{3}n_s - n_e = \xi n_B.$$
(18)

Notice that, unlike Ref. [8], our focus here is not to determine the mechanical and chemical equilibrium between both sides of a drop's interface, but to study the microscopic behavior of the thermodynamic coefficients σ and γ . Because of this reason, electrostatic corrections to the pressure and the energy density do not play a role in our calculations, although they are certainly important for determining self consistently the size and internal profiles of strangelets.

C. Astrophysical scenarios

We consider here three different astrophysical scenarios characterized by the temperature as well as by the amount of trapped neutrinos in the strange star:

- (i) Cold deleptonized strange stars (CSS). This is the case of most strange stars a few minutes after their birth. The thermodynamic state can be characterized by a very low temperature (typically below 1 MeV) and no trapped neutrinos because their mean free path is much larger that the stellar radius. As a representative case, we shall consider here T = 1 MeV and $\mu_{\nu_e} = 0$.
- (ii) Hot lepton rich protostrange stars (PSS). This would be the case during the first few minutes after their birth [20]. Matter is at high temperatures (typically up to ~40 MeV) and there is a large amount of trapped neutrinos in the system (neutrino chemical potential μ_{ν_e} up to ~150 MeV). As a representative case we consider here T = 30 MeV and $\mu_{\nu_e} = 100$ MeV.
- (iii) Postmerger strange stars (PMSS). The LIGO/Virgo collaboration has recently detected the first signal of gravitational waves coming from the binary neutron

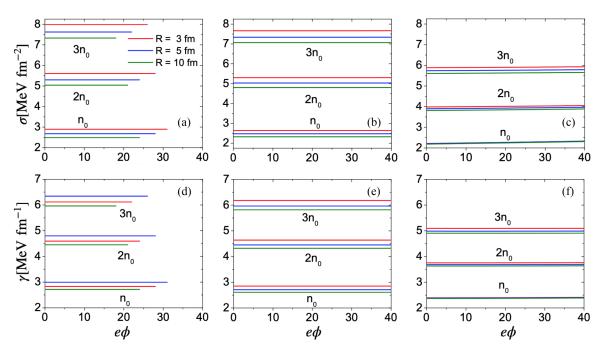


FIG. 1. Surface tension and curvature coefficient of strangelets as a function of the electric potential ϕ at the strangelet's boundary for: cold strange stars [panels (a) and (d)], hot lepton-rich protostrange stars (panels *b* and *e*) and strange stars formed after a binary merger event [panels (c) and (f)]. We show three groups of curves with baryon number densities $n_B = n_0$, $2n_0$, $3n_0$.

star merger GW170817 [21]. Numerical simulations of these events that include quark matter cores suggest that the postmerger object may attain very high temperatures (several tens of MeV [22]) and contain a huge amount of trapped neutrinos. To the best of our knowledge, simulations for the specific case of a postmerger object made up of self-bound strange quark matter are not available yet. As a limiting case we consider here T = 100 MeV and $\mu_{\nu_e} = 200$ MeV.

III. RESULTS AND DISCUSSION

We present here our results for the surface tension σ and the curvature coefficient γ , obtained by means of Eqs. (10) and (11) and supplemented by the conditions of chemical equilibrium [Eqs. (14) and (15)] and finite electric charge [Eq. (18)]. As explained in previous sections, σ and γ are determined by the state of matter at the strangelet's boundary. To obtain the boundary's state, the profile of all thermodynamic quantities inside the strangelet should be determined selfconsistently by imposing global charge neutrality and solving the Poisson equation for a strangelet surrounded by electrons located within a Wigner-Seitz cell (see, e.g., Ref. [8]). However, in this work we adopt a different approach. The boundary values of the electric potential ϕ , the baryon number density n_B , the charge-per-baryon ratio ξ , the neutrino chemical potential μ_{ν_e} and the temperature T will be treated as input parameters, as well as the strangelet radius R. Since strangelets with radii much larger than λ_D are not expected to form, we will consider R = 3 fm, 5 fm and 10 fm, which are of the order of magnitude of λ_D . The values of T and μ_{ν_e} are fixed according to the three different astrophysical scenarios presented before.

In Fig. 1 we show σ and γ as functions of the boundary's electric potential ϕ . According to Refs. [8,9], the electric field is zero at the strangelet's center and grows roughly linearly up to a few MeV/fm at the strangelet's boundary. For $R \sim \lambda_D \sim 5$ fm and a surface electric field of 4 MeV/fm (see Refs. [8,9]) we find that the electric potential ϕ at the boundary is around 20 MeV. In Fig. 1 we let ϕ vary up to 50 MeV. The three different groups of lines correspond to different baryon number densities at the boundary, namely n_0 , $2n_0$, and $3n_0$ (being n_0 the nuclear saturation density). Both σ and γ change significantly with density but are quite insensitive to ϕ , in the three astrophysical scenarios considered here. Due to that fact we will adopt $\phi = 0$ in the rest of our numerical calculations. Notice that some curves do not span the whole range of the dependent variable. This happens because the electron chemical potential goes to zero as one approaches to the right end of the curve. Solutions beyond this point would have negative electron chemical potential corresponding to an excess of positrons inside the strangelet, thus increasing its positive charge. Such possibilities are not relevant in our case. This behavior is present in all figures shown here.

In Fig. 2 we show the behavior of the surface tension and the curvature coefficient, with the charge-per-baryon ratio ξ for the three values of the density considered before. Similarly to the previous figure, σ and γ increase significantly with the density for a fixed value of ξ . Within each group of constant density, σ and γ get larger as the size becomes smaller. At low temperatures and high densities, the strangelet size has a nonnegligible role in σ and γ , but the curves for different radii get closer as the *T* grows and/or n_B decreases. In the CSS case [Fig. 2(a)], we see that σ slightly decreases with ξ for all the densities considered. In the PSS and PMSS cases [Figs. 2(b) and 2(c)], we observe a more significant decline of σ as the

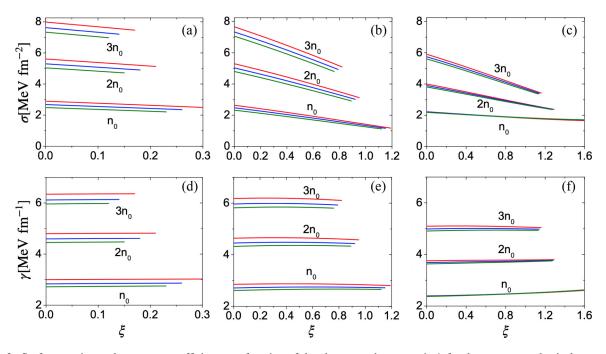


FIG. 2. Surface tension and curvature coefficient as a function of the charge-per-baryon ratio ξ for the same astrophysical scenarios and the same densities as in previous figure. Notice that the range of ξ is different in each panel. Colors have the same meaning as in Fig. 1.

positive electric charge at the strangelet's boundary becomes greater. This behavior can be understood as follows. The value of σ is dominated by the contribution of *s* quarks, because they are the most massive particles in the system. If the strangelet is forced to have a large positive electric charge (large ξ), then negatively charged *s*-quarks will be suppressed in the system and their contribution to σ will diminish, resulting in smaller values of the surface tension. However, γ depends mainly on the *u* and *d* quarks contribution (see below) and is quite insensitive to ξ in all astrophysical scenarios.

In Fig. 3 we show σ and γ as functions of *T* for three values of the density n_0 , $2n_0$, and $3n_0$ (solid, dashed, and dotted lines, respectively). For a given value of *T*, both σ and γ grow with the density and decrease for larger drops. In CSSs, the surface tension and the curvature coefficient are insensitive to the temperature. In PSSs, there is a small decrease of both σ and γ with *T* for the highest density considered here $(3n_0)$. For PMSSs, both σ and γ decrease with *T* for the cases of $2n_0$ and $3n_0$. As seen in previous figures, we notice that strangelets with larger positive charges are allowed in the most extreme astrophysical scenarios [ξ may have larger values in Figs. 3(b) and 3(c)].

In Fig. 4 we display σ and γ as functions of n_B/n_0 for the same scenarios as in previous figures. In all cases we find that the surface tension and the curvature coefficient considerably grow with increasing n_B , with a roughly linear dependence. At low temperatures large values of ξ are not allowed because they would lead to $\mu_e < 0$.

We display in Fig. 5 each flavor contribution to the surface tension and curvature, as a function of n_B/n_0 , for the specific case with R = 3 fm and the three astrophysical scenarios of Sec. II C. Notice that σ_s (panel c) is one order of magnitude larger than σ_u and σ_d [Figs. 5(a) and 5(b)], while γ_u and γ_d [Figs. 5(d) and 5(e)] are roughly twice γ_s [Fig. 5(f)].

This behavior can be understood if one keeps in mind that for massless particles $f_S = 0$ and $f_C = -1/(24\pi^2)$ (as shown in Ref. [12]) while for $m \to \infty$ both f_C and f_S remain finite. This means that light quarks tend to have a minor contribution to the surface tension, but have a dominant role in the curvature contribution. On the other hand, both effects, surface and curvature, are relevant in principle for massive enough species. This can be seen in Fig. 6 where we show the ratio $\gamma C/(\sigma S) = 2\gamma/(R\sigma)$ between surface and curvature terms in the grand thermodynamic potential as way of assessing the relative influence of each contribution. In general, the curvature contribution is significant in all cases but becomes more relevant for smaller drop sizes. For typical densities above $2n_0$ the ratio is roughly constant. For R = 10 fm, the curvature term has a contribution of about 20% with respect to the surface one. For R = 3 fm, this contribution grows above 50% for CSSs and is even larger (70-80%) in the PMSSs case. For lower densities the ratio increases even more.

IV. SUMMARY AND CONCLUSIONS

In the present work we have studied the surface tension and the curvature coefficient of positively charged strangelets in global electric charge equilibrium with an electron background. Strange quark matter composed by u, d, and s quarks, electrons, and neutrinos in chemical equilibrium under weak interactions was described within the MIT bag model. Electrons and neutrinos do not contribute explicitly to σ and γ because quarks are embedded in a uniform leptonic background (we assume that there is no boundary for leptons). However, electrons have a significant indirect role on σ and γ because of their contribution to global charge neutrality and chemical equilibrium. Similarly, trapped neutrinos are relevant because they shift the chemical equilibrium conditions.

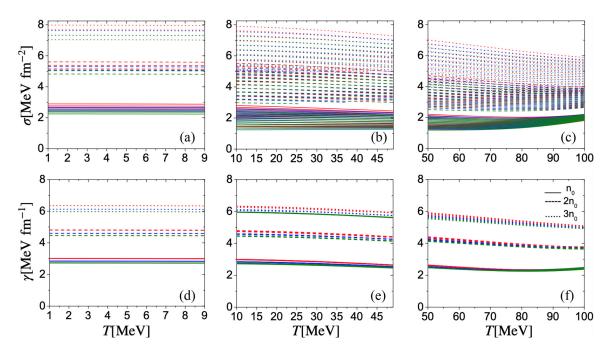


FIG. 3. Surface tension and curvature coefficient of strangelets as a function of the temperature. We spanned a different range of T for each astrophysical scenario, namely 1 MeV < T < 9 MeV for CSSs [panel (a)], 10 MeV < T < 49 MeV for PSSs [panel (b)] and 50 MeV < T < 100 MeV for PMSSs [panel (c)]. For each density, the upper curve has $\xi = 0$ (local charge neutrality), and the curves below it have ξ that increases in steps of 0.1 (charged strangelets).

Finite-size effects were included within the MRE framework for strangelets with radii 3 fm, 5 fm, and 10 fm which are of the order of the Debye length in strange quark matter $(\lambda_D \sim 5 \text{ fm})$.

The surface tension and the curvature coefficient are determined by the state of quark matter within a thin layer below the strangelet's boundary. To let the analysis as general as possible, we did not determine the internal structure

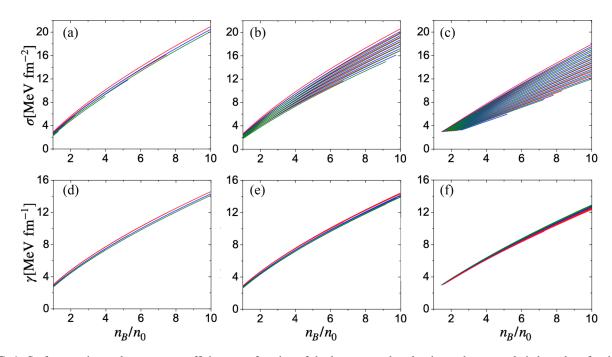


FIG. 4. Surface tension and curvature coefficient as a function of the baryon number density at the strangelet's boundary for the same astrophysical scenarios of previous figures. The upper curvue has $\xi = 0$ (local charge neutrality), and the curves below it have ξ that increases in steps of 0.1 (charged strangelets). Note that the axes in panel *c* have a different scale.

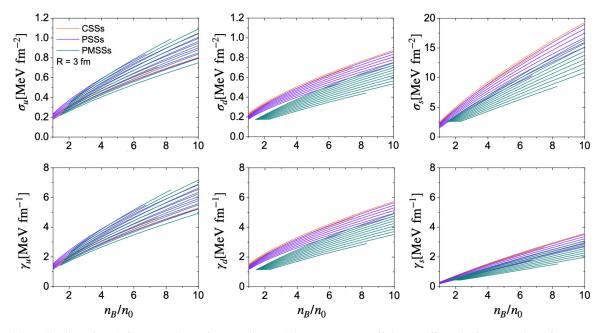


FIG. 5. Contribution of each flavor to the surface tension and the curvature coefficient. Differently from previous figures, each panel contains results for the three astrophysical scenarios of Sec. II C.

of strangelets but calculated σ and γ taking as inputs the boundary values of the electric potential ϕ , the baryon number density n_B , the charge-per-baryon ratio ξ , the neutrino chemical potential μ_{ν_e} and the temperature T, as well as the strangelet radius R. For typical values of the electric potential at the strangelet's boundary [8,9], our results show that σ and γ are quite insensitive to ϕ in all astrophysical scenarios. We also explored the dependence of the surface tension and the curvature coefficient with the charge-per-baryon ratio ξ . In general, σ decreases as the strangelet's boundary becomes more positively charged. This effect may be large in some cases; for example in the PSS and PMSS cases, σ may be reduced by a significant factor when comparing a charge neutral strangelet ($\xi = 0$) with maximally charged strangelets $(\xi > 1)$ at $n_B = 1 n_0$. This occurs because σ is dominated by the contribution of s quarks which are the most massive particles in the system. Negatively charged s-quarks are suppressed in strangelets with a large positive electric charge (large ξ), diminishing their contribution to σ and resulting in smaller values of the total surface tension. We also find that smaller strangelets admit slightly more positive electric charge than larger strangelets, and that σ decreases a few percent when the radius increases from 3 to 10 fm. On the contrary, the curvature coefficient has contributions from all three flavors, with a dominance of u and d quarks, which makes γ quite insensitive to ξ in all astrophysical scenarios.

The surface tension and the curvature coefficient grow significantly with the baryon number density at the strangelet's boundary. The values for σ range between 3 MeV/fm^2 for $n_B = 1n_0$ to 20 MeV/fm^2 for $n_B = 10n_0$, while γ varies between 3 MeV/fm for $n_B = 1n_0$ and 15 MeV/fm for $n_B = 10n_0$. In this work we are interested mainly in strangelets within the crust which have presumably densities below $\sim 3n_0$. For these densities, the surface tension does not exceed the value $\sim 8 \text{ MeV/fm}^2$ in agreement with the early calculations of Ref. [23] and γ is below 6 MeV/fm. We also verified that the most extreme astrophysical scenarios, with higher temperatures and higher neutrino chemical potentials, allow

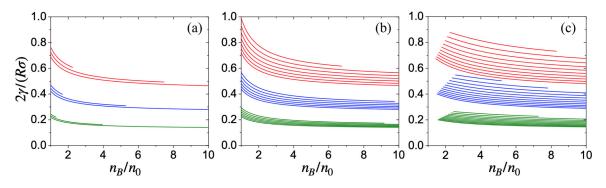


FIG. 6. Ratio of the curvature and the surface terms in the grand thermodynamic potential. Each panel corresponds to an astrophysical scenario of Sec. II C: (a) CSSs, (b) PSSs, and (c) PMSSs. Colors have the same meaning as in Fig. 1. For each color, the lowest curve has $\xi = 0$ (local charge neutrality), and the curves above it have ξ that increases in steps of 0.1 (charged strangelets).

higher positive values of the strangelet's electric charge at the boundary and consequently smaller values of σ .

To estimate the relative influence of surface and curvature effects on strangelets we explored the ratio between the surface and curvature contributions in the grand thermodynamic potential. We find that the curvature contribution is significant in all cases. For R = 10 fm, the curvature term has a contribution of about 20% with respect to the surface one. For R = 3 fm, this contribution grows above 50% for CSSs and is even larger (70–80%) in the PMSSs case. For lower densities the ratio increases even more.

Let us compare our results with previous works and explore some astrophysical consequences. It has been shown within a model independent approach, that there exists a critical surface tension σ_{crit} below which quark star surfaces will fragment into a crystalline crust made of charged strangelets immersed in an electron gas. The critical value is obtained by requiring that the strangelet and the leptonic background are in chemical and mechanical equilibrium and that the energy cost of surface and electrostatic contributions increase the overall energy with respect to the normal strange quark matter state. The critical value is given by [8]

$$\sigma_{\rm crit} = 0.1325 \frac{n_{Q,0}^2}{\sqrt{4\pi\alpha\chi_Q^{3/2}}},\tag{19}$$

where $\alpha = 1/137$, $n_{Q,0}$ is the charge density of quark matter at zero electric charge chemical potential and χ_Q is the electric charge susceptibility of quark matter. If $\sigma < \sigma_{crit}$, then the energetically favored structure for the crust would be a strangelet crystal and not a simple sharp surface as assumed in the early works on strange stars. Additionally, low-mass large-radius objects analogous to white dwarfs, called strangelet dwarfs would be possible [10]. Assuming noninteracting three-flavor quark matter to the lowest nontrivial order in m_s , we have [7,9]

$$n_{Q,0} = \frac{m_s^2 \mu}{2\pi^2}, \qquad \chi_Q = \frac{2\mu^2}{\pi^2},$$
 (20)

from where one gets

$$\sigma_{\rm crit} = 36 \left(\frac{m_s}{150 {\rm MeV}}\right)^3 \frac{m_s}{\mu} {\rm MeV/fm}^2.$$
(21)

- N. Itoh, Hydrostatic equilibrium of hypothetical quark stars, Prog. Theor. Phys. 44, 291 (1970).
- [2] A. Bodmer, Collapsed nuclei, Phys. Rev. D 4, 1601 (1971).
- [3] E. Witten, Cosmic separation of phases, Phys. Rev. D 30, 272 (1984).
- [4] E. Farhi and R. L. Jaffe, Strange matter, Phys. Rev. D 30, 2379 (1984).
- [5] J. Madsen and P. Haensel (eds.), Strange quark matter in physics and astrophysics, Proceedings of the International Workshop, Aarhus, Denmark, 20–24 May 1991, Nucl. Phys. B (Proc. Suppl.) 24B (1991).
- [6] C. Alcock, E. Farhi, and A. Olinto, Strange stars, Astrophys. J. 310, 261 (1986).

Assuming $m_s = 150 \text{ MeV}$ and $300 \text{ MeV} < \mu < 450 \text{ MeV}$ we obtain $\sigma_{\text{crit}} \approx 12 - 18 \text{ MeV/fm}^2$. However, it is important to remark that the latter condition has been derived without considering the role of curvature effects. Since our results show that curvature effects are significant, the above equation should be improved to include them.

For the typical physical conditions considered in our calculations, the surface tension is comfortably below the critical value favoring the existence of a strangelet crust (cf. Ref. [7]). Moreover, we have shown that low densities, high temperatures, neutrino trapping and high enough electric charge at the strangelet's boundary decrease the surface tension favoring values below $\sigma_{\rm crit}$. However, since curvature effects at densities around $\sim 1 - 3 n_0$ can be of the order of surface ones, such conclusion may be significantly altered. Additionally, notice that depending on the considered equation of state, $\sigma_{\rm crit}$ may vary significantly (see for example the results of Ref. [9] where $\sigma_{\rm crit} = 0.5-12 \,\text{MeV/fm}^2$ is obtained). Thus, in a scenario of sufficiently small $\sigma_{\rm crit}$, our results would disfavor strangelet crusts and strangelet dwarfs.

Finally, it is worth mentioning that it has been recently conjectured that u and d quark matter can be more stable than strange quark matter [24]. Although such possibility is precluded within the standard MIT bag model, we can give some clues on the behavior of finite-size effects on nonstrange quark matter. In such a case the role of the surface tension is much less relevant that in the case of uds matter because σ_u and σ_d are negligible. On the contrary, all finite-size effects would arise from the curvature contribution, which would determine the existence (or not) of compact star crust containing absolutely stable ud nuggets immersed in a leptonic background.

ACKNOWLEDGMENTS

A.G.G. acknowledges CONICET for financial support under Grant No. PIP17-700. G.L. acknowledges the Brazilian agency Conselho Nacional de Desenvolvimento Científico e Tecnológico (CNPq) for financial support.

- [7] P. Jaikumar, S. Reddy, and A. W. Steiner, The Strange Star Surface: A Crust with Nuggets, Phys. Rev. Lett. 96, 041101 (2006).
- [8] M. G. Alford, K. Rajagopal, S. Reddy, and A. W. Steiner, Stability of strange star crusts and strangelets, Phys. Rev. D 73, 114016 (2006).
- [9] M. G. Alford and D. A. Eby, Thickness of the strangelet-crystal crust of a strange star, Phys. Rev. C 78, 045802 (2008).
- [10] M. G. Alford, S. Han, and S. Reddy, Strangelet dwarfs, J. Phys. G 39, 065201 (2012).
- [11] R. Balian and C. Bloch, Distribution of eigenfrequencies for the wave equation in a finite domain. 1. Three-dimensional problem with smooth boundary surface, Ann. Phys. 60, 401 (1970).

- [12] J. Madsen, Shell model versus liquid drop model for strangelets, Phys. Rev. D 50, 3328 (1994).
- [13] O. Kiriyama and A. Hosaka, Chiral phase properties of finitesize quark droplets in the Nambu-Jona-Lasinio model, Phys. Rev. D 67, 085010 (2003).
- [14] O. Kiriyama, Colour-superconducting strangelets in the Nambu-Jona-Lasinio model, Phys. Rev. D 72, 054009 (2005).
- [15] G. Lugones and A. G. Grunfeld, Critical spectrum of fluctuations for deconfinement at protoneutron star cores, Phys. Rev. D 84, 085003 (2011).
- [16] G. Lugones, From quark drops to quark stars: Some aspects of the role of quark matter in compact stars, Eur. Phys. J. A 52, 53 (2016).
- [17] G. Lugones, A. G. Grunfeld, and M. A. Ajmi, Surface tension and curvature energy of quark matter in the Nambu-Jona-Lasinio model, Phys. Rev. C 88, 045803 (2013).
- [18] G. Lugones and A. G. Grunfeld, Surface tension of hot and dense quark matter under strong magnetic fields, Phys. Rev. C 99, 035804 (2019).

- [19] G. Lugones and A. G. Grunfeld, Surface tension of highly magnetized degenerate quark matter, Phys. Rev. C 95, 015804 (2017).
- [20] J. A. Pons, A. W. Steiner, M. Prakash, and J. M. Lattimer, Evolution of Protoneutron Stars with Quarks, Phys. Rev. Lett. 86, 5223 (2001).
- [21] B. Abbott *et al.* (LIGO Scientific, Virgo), GW170817: Observation of Gravitational Waves from a Binary Neutron Star Inspiral, Phys. Rev. Lett. **119**, 161101 (2017).
- [22] E. R. Most, L. J. Papenfort, V. Dexheimer, M. Hanauske, S. Schramm, H. Stöcker, and L. Rezzolla, Signatures of Quark-Hadron Phase Transitions in General-Relativistic Neutron-Star Mergers, Phys. Rev. Lett. **122**, 061101 (2019).
- [23] M. S. Berger and R. L. Jaffe, Radioactivity in strange quark matter, Phys. Rev. C 35, 213 (1987).
- [24] B. Holdom, J. Ren, and C. Zhang, Quark Matter May not be Strange, Phys. Rev. Lett. 120, 222001 (2018).