
Aquatic Insect Assemblages of Man-Made Permanent Ponds, Buenos Aires City, Argentina

M S Fontanarrosa, M B Collantes & A O Bachmann

Neotropical Entomology

ISSN 1519-566X Volume 42 Number 1

Neotrop Entomol (2013) 42:22-31 DOI 10.1007/s13744-012-0093-1





Your article is protected by copyright and all rights are held exclusively by Sociedade Entomológica do Brasil. This e-offprint is for personal use only and shall not be selfarchived in electronic repositories. If you wish to self-archive your work, please use the accepted author's version for posting to your own website or your institution's repository. You may further deposit the accepted author's version on a funder's repository at a funder's request, provided it is not made publicly available until 12 months after publication.



ECOLOGY, BEHAVIOR AND BIONOMICS



Aquatic Insect Assemblages of Man-Made Permanent Ponds, Buenos Aires City, Argentina

MS FONTANARROSA¹, MB COLLANTES², AO BACHMANN³

¹Lab Limnología, Depto Ecología, Genética y Evolución, FCEN, UBA CONICET, Buenos Aires, Argentina ²Museo Argentino de Ciencias Naturales (MACN) CONICET, Buenos Aires, Argentina ³Lab Entomología, Depto de Biodiversidad y Biología Experimental, FCEN, UBA, Buenos Aires, Argentina

Keywords

Aquatic insect, artificial ponds, richness estimation, urban environment, urban management

Correspondence

MS Fontanarrosa, Lab Limnología, Depto Ecología, Genética y Evolución, FCEN, UBA CONICET, Ciudad Universitaria Pab II, 4° piso, C1428EHA, Buenos Aires, Argentina; fontanarrosa@ege.fcen.uba.ar

Edited by Fernando B Noll – UNESP

Received 13 December 2011 and accepted 1 September 2012 Published online 2 November 2012

© Sociedade Entomológica do Brasil 2012

Introduction

Urban environments are heterogeneous mosaics of residential dwellings, commercial properties, parks, and other land-use types that provide an array of habitats for arthropods (McIntyre 2000). In terms of biological diversity, urban habitats are usually regarded as poorer due to their high anthropogenic degradation as compared with agriculture or forestry neighbouring areas (Koperski 2010). Urbanisation leads to ecosystem destruction, habitat fragmentation, and species extinction (Vermonden *et al* 2009); hence, restoration, preservation, and enhancement of

Abstract

Freshwater habitats are important elements within urban green space and they are endangered by various types of human activity. With the aim to increase the knowledge about species biodiversity in urban ecosystems, we characterised the assemblages of aquatic insects in four permanent man-made ponds in Buenos Aires city (Argentina) during a 1year period. We recorded 32 species with Sigara spp. (Hemiptera) as the most abundant. The removal of aquatic vegetation from the studied ponds may have affected both the establishment and permanence of the insect community. Swimmers were the dominant group in the studied sites, followed by burrowers and sprawlers, and only a few strictly climbers were collected. Therefore, all sampled ponds were dominated by collectors (principally gatherers), secondarily by predators and only few shredders were detected, which was much affected by the removal of macrophytes. Non-parametric abundance indexes estimated a number of species very close to the observed number in each site. Conversely, the incidence indexes estimated more species because there were many more taxa present only in one sample than those represented by few individual in a sample. Our data provides some insights on the community of man-made ponds that can improve the management of these aquatic urban habitats. Considering that macrophytes affect animal assemblages due to their role as physical structures that increase the complexity or heterogeneity of habitats, they should not be removed by authorities in order to promote biodiversity.

> biodiversity in urban areas are becoming increasingly important (Savard *et al* 2000). The consequences of urbanisation include changes in the richness, composition, and individual species abundance of animal and plant assemblages (Smith *et al* 2006). Particularly, the loss of urban green space jeopardises the overall biodiversity of urban and suburban areas, and forces us to consider the importance of existing urban nature more carefully in the planning process (Yli-Pelkonen & Niemelä 2005). Niemelä (1999) pointed out several reasons to consider the value of urban settings in ecological studies. First, as most people live in urban areas (50% worldwide, 80% in industrialised

countries), ecological knowledge of the effects that humans have on urban ecosystems is imperative to create healthy and pleasant environments. Second, in urban areas, ecological processes are comparable to those outside them. Third, the considerable variation in urban habitats and their species diversity has been poorly documented and finding explanations for the phenomena involved and predicting changes as urbanisation proceeds are challenges for urban ecologists.

Important elements within urban green space are freshwater habitats, and they are endangered by various types of human activities (Gledhill et al 2008). Most research on specific water body types has focused on rivers, streams, and lakes with little data describing other smaller natural or man-made habitats such as ditches, ponds, headwater streams, springs, and flushes (Williams et al 2003). Particularly, with a few notable exceptions, the wider ecology of ponds had been almost entirely neglected and, as a habitat, ponds were largely ignored by freshwater biologists and policy makers (Biggs et al 2005). Fortunately, it has become increasingly clear that research activity focusing upon ponds and other small water bodies has risen significantly over the past few years (Oertli et al 2009). A study conducted in an anthropogenic disturbed region revealed that ponds can contribute highly to freshwater biodiversity at a regional level, with recent evidence showing that they often support considerably more species, more unique species and more scarce species than other water body types (Williams et al 2003).

There are relatively few general studies on arthropods in urban environments excluding those related to pest control or epidemiology (McIntyre 2000). Insects are good bioindicators of environmental changes, air and water pollution and quality of environment, and it is well known that studies on their communities may be applied in urban planning, design, and management (Zapparoli 1997). Therefore, we aimed to describe the structure of aquatic insect assemblages in man-made permanent ponds and to analyse their functional aspects considering functional feeding groups and habits in the Buenos Aires city, Argentina.

Material and Methods

Study area

Buenos Aires city $(34^{\circ}35'S, 58^{\circ}29'W)$ is located at 25 m asl, on the right margin of the Río de la Plata River, an estuary of approximately 50 km of width in this section. The diameter of this almost circular city is approximately 16 km and its surface area covers ca. 204 km². Its population of 2.9 million inhabitants constitutes the core of a huge megalopolis of 12.8 million people (INDEC 2010). The climate is humid temperate, with four definite seasons, mean annual precipitation of 1,076 mm and mean annual temperature of 17.4° C (Instituto Geográfico Militar 1998).

Sampling sites were located in one of the largest (\approx 80 ha) green spaces of the city, known as "Parques de Palermo" (Fig 1). This parkland is daily used as a recreational area and frequently is cleaned by the customary collection of garbage and lawn cutting. Four man-made permanent freshwater habitats were selected for the present study. These habitats were classified as ponds according to the following definitions: (a) water bodies between 1 m^2 and 2 ha in area, which may be permanent or seasonal, including both man-made and natural water bodies (Biggs et al 2005) and (b) a water body with a maximum depth of no more than 8 m, offering water plants the possibility to colonise almost the entire area of the pond (Oertli et al 2000). The main characteristics of the four studied ponds are summarised in Table 1. Water chemical values recorded on January 2004 were provided by the city authorities. These urban ponds are eutrophic, with differences on their chemical variables. P1, usually shadowing, showed the highest conductivity, chlorides, hardness and the lowest value of dissolved oxygen. Conversely, P4 was the most oxygenated may be due to the great photosynthetic activity, with the highest value of pH, total phosphorus and ammonium. In these ponds, no free-floating plant was observed and the removal of submerged vegetation by the park authorities was observed on each sample date. The surface water temperature of each water body was measured on every sample date with a digital thermometer. The surface areas of water bodies were calculated from aerial photographs provided by the Instituto Geográfico Militar (1998; scale 1:15,000) using GIS-Arc View 3.1.

Sampling and laboratory methods

Ponds were sampled monthly from October 2003 through September 2004. Capture stations were established every 200 steps along the whole perimeter of each pond; i.e. the number of stations was proportional to the size of the water body. Insect samples were collected with rectangular hand nets, 10×7.5 cm frame, 350 µm mesh size, during 3 min per station. Samples were immediately fixed in situ, in 80% ethanol to avoid predation. All the specimens collected were identified to the lowest taxonomic level as possible and also identifying their developmental stages (larva, pupa, and adult), due to the fact that some groups and young larvae are difficult to identify to species level. Taxonomic identifications were performed using the appropriate systematic keys and specialised literature on the local fauna: general insects (Merritt & Cummins 1984, Lopretto & Tell 1995), Coleoptera (Archangelsky 1997, Oliva et al 2002), Diptera (Paggi 2001), Ephemeroptera (Domínguez et al 2001), Hemiptera (Schnack

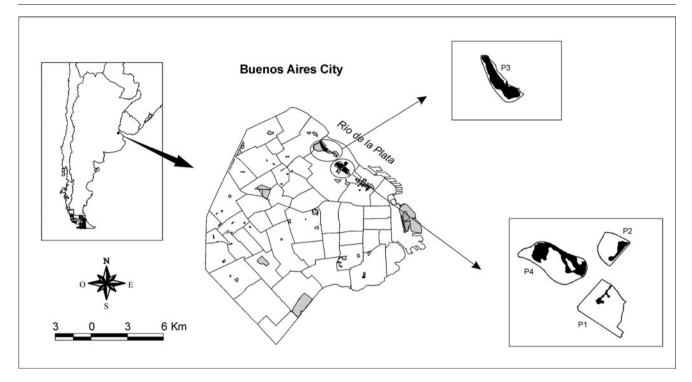


Fig 1 Geographic location of the study area showing green spaces (grey) and the studied ponds (black).

1976, Bachmann 1981, Bachmann & López Ruf 1994), and Odonata (Rodrigues Capítulo 1992).

Data analyses

The specimens collected were assigned to different Functional Feeding Groups (FFG) and habits following Merritt & Cummins (1984) and the mentioned literature on local fauna. The percentages of individual abundances of each FFG and habit were described. Several non-parametric estimators of richness were calculated for each pond: Chao1, Chao2, abundance-based coverage estimator (ACE), incidence-based coverage estimator (ICE), and Jack 2 (a second-order jackknife). Each sample date represents all of the data collected every 200 steps grouping. The EstimateS 8.2 (Colwell 2009) was used to calculate all non-parametric estimators over 500 randomised iterations of the species accumulation. To evaluate the similarity in species composition among ponds, the classic Sørensen (incidence based) and Morisita-Horn (abundance based) sample similarity indices were computed (Magurran 2004). In addition, the Chao's Sørensen abundance-based similarity index, which considers unseen species, was computed (Chao et al 2005). These indexes are designed to equal 1 in cases of complete similarity and 0 if the sites are totally dissimilar. Also Chao's shared species estimator for all pairs of sites was used to estimate the number of species shared by them. The EstimateS 8.2 (Colwell 2009) was used to compute all the applied indexes.

Results

The overall species richness recorded was 32. A total of 3,082 individuals belonging to five insect orders were identified as follows: 12 morphospecies in four families of Coleoptera, 11 in five families of Hemiptera, five in three families of Diptera, two families of Odonata, and two genera of Ephemeroptera (Table 2). Considering all ponds together, Hemiptera and Ephemeroptera were the most abundant orders in the insect assemblages throughout the study period. Among Hemiptera, nymphs and adults of Corixidae constituted 96% of this group, and was mainly represented by Sigara chrostowskii Jaczewski and Sigara platensis Bachmann. In Ephemeroptera, 99% was represented by larvae of *Caenis* sp., principally recorded on P3. Nevertheless, considering each pond individually, only P3 was characterised by the above mentioned taxa; in the other ponds (P1-P2-P4) Sigara spp. and Chironominae represented 72%, 97%, and 63%, respectively, of the insect assemblage. The lowest observed taxa richness was detected in P1 (7 taxa), the highest in P4 (23 taxa), and intermediate value in P2 and P3 (14 and 15 taxa).

The analysis of FFG showed a high dominance of collectors with lower abundances of predators and scrapers (Fig 2A). The collector–gatherers group was mainly represented by *Sigara* spp. and Ephemeroptera, and collector– filterers by Chironominae. Considered the habits categorization, swimmers (mobile forms in the water column) dominated the pond communities (Fig 2B), following by

Table 1 Main characteristics of four po	Table 1 Main characteristics of four ponds in Buenos Aires city (Argentina), water chemical values were recorded on January 2004.	er chemical values were recorded	on January 2004.	Insec
	P1	P2	P3	P4
Area (m²)	4,700	9,500	002'66	46,400
Max. depth (m)	≈ 1	ĩ	≈5	∑.
Substrate	Natural	Natural	Natural	Natural
Shoreline	Natural	Concrete and granite (sloping)	Concrete and granite (sloping)	Concrete (vertical)
Aquatic vegetation	Poorly represent and frequently removed	Poorly represent and frequently removed	Poorly represent and frequently removed	Poorly represent and frequently u u removed
Annual water temperature (°C) mean (min-max)	20.30 (13.6–27)	21.2 (13.9–28.5)	21.75 (14.3–29.2)	19.95 (12.8–27.1)
Hd	8.33	8.53	7.40	9.86
Hardness (mg CaCo ₃ /l)	425	124	10.4	72.6
Conductivity (µS/cm)	3,820	2,520	229	1,610
Chloride (Cl ⁻ mg/l)	1110	497	37.2	277
Total phosphorus (mg/l)	0.06	0.12	0.04	0.19
Ammonium (NH ₃ mg/l)	<0.01	<0.01	0.11	o.56
January water temperature (°C)	24.40	27.20	28	27.30
Dissolved oxygen (mg/l)	2.90	5	6.30	8.14
Turbidity—Secchi (m)	bottom	bottom	1.60	0.20
Fishes	Cnesterodon decemmaculatus (Jenyns)	C. decemmaculatus	C. decemmaculatus, Hoplias malabaricus (Bloch), Australoheros facetus (Jenyns), Cyprinus carpio Linnaeus, Prochilodus lineatus (Valenciennes), Gymnoyeophagus sp. (Eigenmann)	C. decemmaculatus, A. facetus

Min minimum, *Max* maximum

Таха	P1	P2	Р3	P4	FFG	Hab
Ephemeroptera						
Baetidae						
Callibaetis sp. (l)			+	+	CG	SW-CL
Caenidae						
Caenis sp. (I)	+	+	+		CG	SP
Odonata						
Anisoptera (I)						
Libellulidae (I)		+			PR	SP
Zygoptera (I)						
Coenagrionidae (I)		+	+	+	PR	CL
Heteroptera						
Belostomatidae						
Belostoma sp. (I)		+		+	PR	CL-SW
B. elegans (Mayr) (a)	+				PR	CL-SW
Corixidae						
<i>Sigara argentiniensis</i> Hungerford (a)	+		+		CG-PR	SW-CL
S. chrostowskii Jaczewski (a+l)		+	+	+	CG-PR	SW-CL
S. denseconscripta		+			CG-PR	SW-CL
(Breddin) (a) <i>S. platensis</i>	+	+	+	+	CG-PR	SW-CL
Bachmann (a+l) <i>S. rubyae</i> (Hungerford)		+		+	CG-PR	SW-CL
(a+l) Nepidae						
<i>Ranatra sjostedti</i> Montandon (a) Notonectidae				+	PR	CL
Buenoa sp. (I)			+	+	PR	SW
Notonecta sp. (I)		+			PR	SW
Pleidae						
Neoplea maculosa	+			+	PR	SW-CL
(Berg) (a) Coleoptera						
Dryopidae						
Pelonomus sp. (a)				+	SC	SW-CL
Dytiscidae						
<i>Brachyvatus acuminatus</i> (Steinheil) (a)				+	PR	SW-CL
Desmopachria concolor Sharp (a)				+	PR	SW-CL
Liodessus sp. (a)			+	+	PR	SW-CL
Hydrophilidae						
Berosus sp. (a+l)			+	+	SC(a)-PR(l)	SW-DI
Paracymus sp. (a)				+	SC	SW-DI
<i>Tropisternus burmeisteri</i> Fernández & Bachmann (a)				+	SC	SW-DI
T. ignoratus Knisch (a)				+	SC	SW-DI
T. lateralis (Brullé) (a)				+	SC	SW-DI
T. setiger (Germar) (a)	+			+	SC	SW-DI
Noteridae <i>Hydrocanthus</i> sp. (a)			+		PR	CL
nyurocuntnus sp. (aj					111	

Table 2	(continued)

Таха	P1	P2	Р3	P4	FFG	Hab
Suphisellus sp. (a)			+		PR	CL
Diptera						
Chironomidae						
Chironominae (l,p)		+	+	+	CF	BU-CL
Orthocladiinae (l,p)			+	+	CG	BU
Tanypodinae (l,p)		+		+	PR	SP-SW
Ephydridae (l,p)		+	+		?	BU-SP
Muscidae (l,p)		+	+	+	PR	SP

(a) adults, (I) larva, (p) pupa, FFG functional feeding groups assigned to taxa collected, CF collectors–filterers, CG collector–gatherers, PR predators, SC scrapers, Hab habits assigned, BU burrowers, SP sprawlers, SW swimmers, CL climbers, and DI divers

burrowers (sedentary forms), except in P3 where the sprawlers was the second group in importance (inhabiting fine sediments). A clear seasonal pattern of richness and abundance was observed in all ponds. From January to July, all the ponds recorded the lowest richness, represented by less than 10 individuals per site. Conversely, the highest richness and abundance were recorded during the spring months (Fig 3).

According to all non-parametric richness indexes (except Chao 2 for P4), no increment was observed when all the samples have been accumulated (Fig 4). The abundance indexes (Chao 1 and ACE) and Jack 2 estimated a number of species very close to the observed number in each site. On the contrary, the incidence indexes estimated more species than the abundance ones. A comparison of Chao 1 with Chao 2 and ACE with ICE reveals that the insect assemblages were heterogeneous. This pattern arises because there were many more unique (i.e. species represented only in one sample) than singleton species (i.e. species represented by one individual in a sample).

The analysis of similarity indexes (Table 3) suggested opposing patterns. According to the binary similarity Sørensen index, P3 and P4 were the most similar ponds (in these ponds were detected the greatest number of species) and P1 and P4 showed the major dissimilarity (in which the extremes numbers of species were recorded). Conversely, when quantitative indexes were considered, P3 and P4 showed the greatest dissimilarity. Particularly, Chao's Sørensen Abundance-based similarity index expressed a great similitude between P2 and P3 habitats, following P2–P4 and P1–P3.

Discussion

The habitats included in the present study were man-made ornamental ponds placed in one of the largest green space

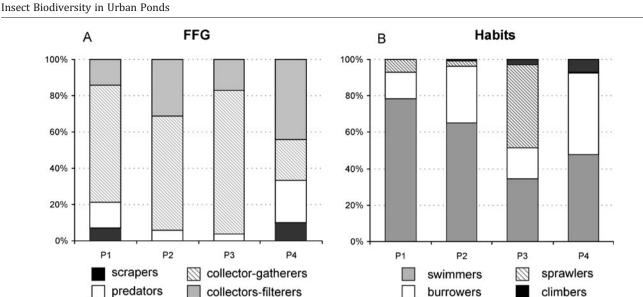


Fig 2 Percentage of abundances of individuals according to A functional feeding groups (FFG) and B habits of the collected aquatic insects in the study ponds (P1-4).

of Buenos Aires City. The number of insect taxa recorded in our survey suggests that these permanent ponds support a poor insect community in comparison with temporary ponds of the city (Fischer *et al* 2000, Fontanarrosa *et al* 2004, 2009) or natural ponds situated in an ecological reserve on the margin of the city (Fontanarrosa *et al* 2004). Almost all the taxa recorded here were common species previously detected in other ponds of the city (Fischer *et al* 2000, Fontanarrosa *et al* 2004, 2009). The only exception was the larvae of *Caenis* sp., which was detected for first time in ponds of Buenos Aires City.

The information available on macroinvertebrates assemblage in urban ponds is really scarce, or focuses on a specific group. Gledhill *et al* (2005) also found a low number of aquatic invertebrate species (mean=6 species, range between 0 and 19) in 10 urban ponds in the Northwest of England. Another work, dealing with eight urban ponds of Texas (Wolf *et al* 1999), reported a great number of

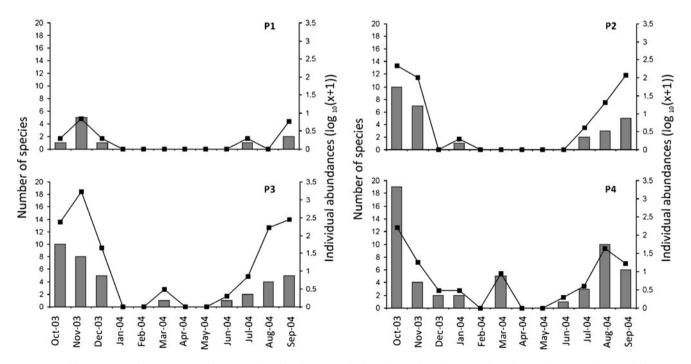


Fig 3 Monthly patterns of the number of species (*bars*) and individual abundances (*lines*) recorded in the study man-made ponds (P1–4); period Oct 2003–Sep 2004.

Author's personal copy

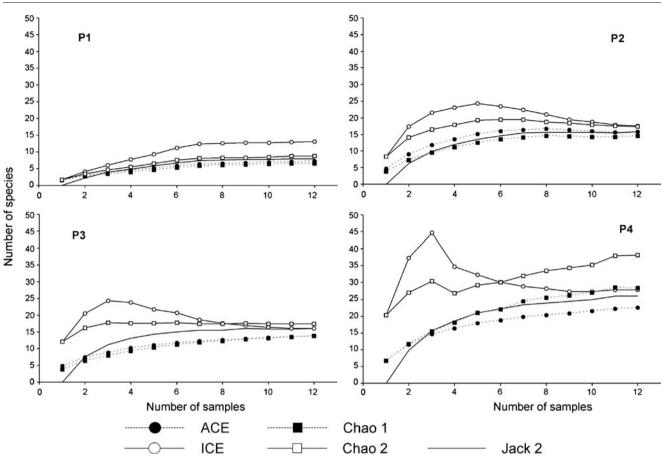


Fig 4 Performance of the five richness estimator indexes used on each pond (P1-4). Abundance-based indexes: Chao 1 and ACE; incidence-based indexes: Chao 2, ICE and Jack 2.

macroinvertebrate taxa (94), ranging from 15 to 49 per pond. Nevertheless, we had to consider that these ponds had a natural origin and were larger than our man-made ponds. The authors reported some differences in macroinvertebrate diversity among pond related to general habitat features and found few relationships between water quality and species composition of the communities. They recorded great macroinvertebrate abundances and diversity in ponds with extensive macrophyte assemblages, and conversely, the ones with no littoral vegetation had the lowest number of insect taxa and lowest overall diversity of macroinvertebrates. Moreover, studies on urban water focused on chironomid assemblages recorded the same three subfamilies observed in our study (Freimuth & Bass 1994, Hamerlik & Brodersen 2010). Chironominae was the most abundant subfamilies in our permanent ponds, in concordance with other studies, suggesting that this subfamily prefers permanent habitats according to their survival strategies, their large body size and huge number of progeny (Bazzanti *et al* 1997, 2003, Hamerlík *et al* 2011).

Table 3 Values of observed species richness (S_{obs}), observed number of shared species among ponds, estimated number of shared species among ponds (Chao shared estimated), and estimated values of

different similarity indexes among ponds (*Søren* Sørensen Classic Index, *M*–*H* Morisita–Horn, *Chao–Søren* Chao–Sørensen, *Est* abundance based).

1st Pond	2nd pond	S _{obs} 1st pond	S_{obs} 2nd pond	Shared S_{obs}	Chao shared estimated	Søren	M-H	Chao–Sørensen
P1	P2	7	14	5	12	0.48	0.52	0.73
P1	P3	7	15	4	4	0.36	0.44	0.86
P1	P4	7	23	5	7	0.33	0.49	0.79
P2	P3	14	15	7	7	0.48	0.55	0.98
P2	P4	14	23	9	13	0.49	0.68	0.87
P3	P4	15	23	10	12	0.53	0.39	0.65

The relative few species recorded may be due to diverse factors, and between them we have to highlight that in the studied ponds the aquatic plants are frequently removed. The aquatic vegetation acts in different ways for aquatic insects, including oviposition site, food source, substrate, refuge to prey species, and ambush site to predator species (Merritt & Cummins 1984, Cremona et al 2008). Species richness and abundance of aquatic vegetation influence macroinvertebrates assemblage in temporary and permanent ponds, providing more diversified and suitable habitats, which in turn increase both taxonomic and functional (feeding mechanisms and habits) macroinvertebrates diversity (Bazzanti & Della Bella 2004, Cremona et al 2008). The removal of aquatic vegetation from the study ponds may affect both the establishment and permanence of the insect community. Therefore, swimmers were the dominant group, followed by burrowers and sprawlers, only a few strictly climbers were observed. Accordingly, all the ponds were dominated by collectors (principally gatherers), secondarily by predators and only few shredders were detected, which was much affected by the extraction of macrophytes. Other studies which considered the macroinvertebrates distribution within ponds, observed fewer number of macrofaunal species in sediments without vegetation compared with vegetated areas (Della Bella et al 2005, Arocena 2007, Bazzanti et al 2010), supporting our reasoning. The authors attributed the difference in composition and structure of the macroinvertebrate community to the high habitat heterogeneity provided by aquatic plants.

The presence of fishes also influences insect communities. Juveniles and adults of almost all the species collected in these ponds included insects in their diets (Ringuelet et al 1967, Froese & Pauly 2008). Again, the lack of aquatic plants reduces refuge availability for prey species (Peckarsky 1984), increasing the pressure of predation by fish. In a recent study, Vermonden et al (2009) concluded that to optimise biodiversity in urban ponds, water management should aim at stimulating vegetation (diversity of habitat structure), lowering nutrient levels and increasing transparency, which are key factors for macroinvertebrate diversity. Moreover, Bazzanti et al (2010) confirmed the role of submerged and emergent vegetation in maintaining high biodiversity and suggested that all microhabitats should be considered to provide both an exhaustive collection of species for pond management and conservation and basic insights into the functioning of pond communities.

Regarding the seasonality, to our knowledge there is no study assessing seasonal fluctuation of the richness or abundance of aquatic insects from man-made permanent ponds in temperate South America. Some studies from this region focused on natural permanent ponds found highest values in spring and autumn and the lowest in winter and summer (von Ellenrieder & Fenández 2000, von Ellenrieder & Perez Goodwyn 2000). On the other hand, studies on temporary

ponds of the region registered different seasonal patterns mainly associated to hydroperiod records (von Ellenrieder & Fenández 2000, von Ellenrieder & Perez Goodwyn 2000, Fischer *et al* 2000, Fontanarrosa *et al* 2009). In our study, we observed a clear seasonal pattern of richness and abundance but with lowest values during summer and autumn in all the ponds. As hydroperiod has no effect on artificial permanent ponds, our results could be related to human intervention in urbanised areas (e.g. chemical or physical alterations). Further research is needed to investigate the reasons behind observed patterns in our man-made ponds.

Community evenness, sampling intensity, and the true level of species richness indirectly influence the performance of non-parametric estimators via the fraction of all the species found in a sample or sample coverage (Brose et al 2003), and therefore, different estimators should be considered. The richness observed in each pond was apparently well estimated compared with the abundance species richness indexes used, and underestimated when it was compared with the incidence indexes. The later estimated more species because there were many more taxa in only one sample than those represented by few individual in a sample. Our investigation was not aimed at evaluating the performance of the aforementioned estimators in the studied environments, but a previous study (Foggo et al 2003) indicated that the both Chao and ICE may represent significant improvements over the non-parametric estimators, with ICE in fact proving to be the most reliable and accurate estimator among the tested ones. These results also indicate that counting individuals beyond the abundance of two yields, adds little information if the aim is simply to quantify the maximum species richness in a pond. The main application of these techniques might be an improvement of the accuracy of rapid biodiversity assessments, where the ranking of habitats on observed richness is used to determine conservation priorities and richness estimates could perhaps best be used in conjunction with the identity of the species encountered to improve the quality of such studies (Foggo et al 2003).

The assessment of similarity among study ponds produced contradictory results. The classic Sørensen index estimates a mayor coincidence between P3–P4 whereas the quantitative indexes indicated an extreme dissimilarity. Due to the presence of many taxa in one sample (rare species) and the difference in sample effort (proportional to the pond area), we consider that quantitative indexes are the most appropriate to characterise our ponds. The Chao's Sørensen abundance-based index estimated more similarity between P2–P3, ponds with very dissimilar area and depth but similar sloping margins of concrete and granite. The extreme dissimilar ponds (P3–P4) had comparable area but differ in depth and margin structure. Brauns *et al* (2007) demonstrated that, independently of the lake type, the shoreline characteristic (e.g. natural, beaches, retaining walls, or ripraps) affects eulittoral macroinvertebrates richness

through the availability of more complex habitat for species establishment. Even more, the authors suggested that artificial enhancement of habitat complexity may offer a promising strategy in urban lakes that are subjected to several types of human shoreline development. A further study is necessary to assess which variables may determine the difference observed among our ponds. It is noteworthy to mention that the ecological value of a single pond may be less important than that of the network or "pondscape" as a whole (Boothby 2000). Gledhill et al (2008) in a study carried out on 37 urban ponds reported that while factors such as water chemistry, aquatic vegetation structure, and shade may determine the precise composition of the invertebrate and plant communities within a pond or cluster of ponds, the pond density appears as a greater determinant of species richness. These findings have significance for those involved in planning and managing urban environments, further strengthening the need for functional ecological connectivity in urban areas.

Oertli et al (2005) have emphasised that although the value of a pond as a freshwater habitat begins to be acknowledged, studies on these habitats in urban environments are still scarce. These authors stressed that the political recognition of ponds as entities and as important parts of the water environment remains insignificant throughout Europe. On the other hand, enhancement of biodiversity in urban ecosystems can have a positive impact on the quality of life and education of urban dwellers and thus facilitate the preservation of biodiversity in natural ecosystems (Savard et al 2000). In South America, studies carried out on urban ponds are not common, particularly those focused on artificial ponds. The present study contributes with some knowledge that can improve the management of these urban habitats. It is widely recognised that macrophytes affect animal assemblages and promote biodiversity due to their role of as physical structures that increase the complexity or heterogeneity of habitats (Thomaz & Ribeiro de Cunha 2010). In this sense, there is no doubt that authorities' actions on these urban ponds have been unfavourable to the aquatic insect community and biodiversity conservation.

Acknowledgments The authors wish to acknowledge the authority of the government of Buenos Aires City, Dirección General de Control de la Calidad Ambiental, for the data of chemical variables provided. This work was supported by Consejo Nacional de Investigaciones Científicas y Tecnológicas (CONICET, PIP 02541).

References

Archangelsky M (1997) Studies on the biology, ecology, and systematics of the immature stages of New World Hydrophiloidea (Coleoptera: Staphyliniformia). Bull Ohio Biol Survey, New Series 12:1–207

- Arocena R (2007) Effects of submerged aquatic vegetation on macrozoobenthos in a costal lagoon of the Southwestern Atlantic. Int Rev Hydrobiol 95:33–47
- Bachmann AO (1981) Insecta, hemiptera, corixidae. In: Ringuelet RA (ed) Fauna de agua dulce de la República Argentina; vol 35(2). Cooperativa gráfica General Belgrano, Buenos Aires, p 305
- Bachmann AO, López Ruf ML (1994) Los Pleoidea de la Argentina (Insecta: Hemiptera). In: de Castellanos ZA (ed) Fauna de agua dulce de la República Argentina; vol 35(3). Estudio Sigma SRL, La Plata, p 32
- Bazzanti M, Della Bella V (2004) Functional feeding and habit organization of macroinvertebrate communities in permanent and temporary ponds in central Italy. J Freshw Ecol 19:493–497
- Bazzanti M, Seminara M, Baldoni S (1997) Chironomids (Diptera: Chironomidae) from three temporary ponds of different wet phase duration in central Italy. J Freshw Ecol 12:89–99
- Bazzanti M, Della Bella V, Seminara M (2003) Factors affecting macroinvertebrates communities in astatic ponds in central Italy. J Freshw Ecol 18:537–548
- Bazzanti M, Coccia C, Dowgiallo MG (2010) Microdistribution of macroinvertebrates in a temporary pond of central Italy: taxonomic and functional analyses. Limnologica 40:291–299
- Biggs J, Williams P, Whitfield M, Nicolet P, Weatherby A (2005) 15 years of pond assessment in Britain: results and lessons learned from the work of Pond Conservation. Aquat Conserv: Mar Freshw Ecosyst 15:693–714
- Boothby J (ed) (2000) A landscape worth saving: final report of the pond biodiversity survey of northwest England. The Pond Life Project, Liverpool (England), p 130
- Brauns M, Garcia XF, Walz N, Pusch MT (2007) Effects of human shoreline development on littoral macroinvertebrates in lowland lakes. J Appl Ecol 44:1138–1144
- Brose U, Martinez ND, Richard JW (2003) Estimating species richness: sensitivity to sample coverage and insensitivity to spatial patterns. Ecology 84:2364–2377
- Chao A, Chazdon RL, Colwell RK, Shen T (2005) A new statistical approach for assessing similarity of species composition with incidence and abundance data. Ecol Lett 8:148–159
- Colwell RK (2009) EstimateS: Statistical estimation of species richness and shared species from samples. Version 8.2. User's guide and application [2009 Jul 20]. Available from: http://viceroy.eeb. uconn.edu/EstimateSPages/
- Cremona F, Planas D, Lucotte M (2008) Biomass and composition of macroinvertebrates communities associated with different types of macrophyte architectures and habitats in a large fluvial lake. Fund Appl Limnol 171(2):119–130
- Della Bella V, Bazzanti M, Chiarotti F (2005) Macroinvertebrate diversity and conservation status of mediterranean ponds in Italy: water permanence and mesohabitat influence. Aquat Conserv: Mar Freshw Ecosyst 15:583–600
- Domínguez E, Hubbard MD, Pescador ML, Molineri C (2001) Ephemeroptera, p. 17–53. In: Fernández HR, Domínguez E (eds) Guía para la determinación de los artrópodos bentónicos sudamericanos. Imprenta Central de la Universidad Nacional de Tucumán, Tucumán, p 282
- Fischer S, Marinone MC, Fontanarrosa MS, Nieves M, Schweigmann N (2000) Urban rain pools: seasonal dynamics and entomofauna in a park of Buenos Aires. Hydrobiologia 441:45–53
- Foggo A, Rundle SD, Bilton DT (2003) The net result: evaluating species richness extrapolation techniques for littoral pond invertebrates. Freshw Biol 48:1756–1764
- Fontanarrosa MS, Torres PLM, Michat MC (2004) Comunidades de insectos acuáticos de charcos temporarios y lagunas en la ciudad de Buenos Aires (Argentina). Rev Soc Entomol Arg 63:55–65
- Fontanarrosa MS, Collantes MB, Bachmann AO (2009) Seasonal patterns of the insect community structure in urban rain pools of

temperate Argentina. J Insect Sci 9(article10):1–18, Available from: insectscience.org/9.10

- Freimuth P, Bass D (1994) Physicochemical conditions and larval Chironomidae (Diptera) of an urban pond. Proc Okla Acad Sci 74:11–16
- Froese R, Pauly D (eds) (2008) FishBase. [2011 Feb] Available from: http://www.fishbase.org
- Gledhill DG, James P, Davies DH (2005) Urban pond: a landscape of multiple meanings. Paper presented at: 5th International Postgraduate Research Conference in The Built and Human Environment, University of Salford, United Kingdom, pp 857–868
- Gledhill DG, James P, Davies DH (2008) Pond density as a determinant of aquatic species richness in an urban landscape. Landsc Ecol 23:1219–1230
- Hamerlik L, Brodersen KP (2010) Non-biting midges (Diptera: Chironomidae) from fountains of two European cities: micro-scale island biogeography. Aquat Insect 32:67–79
- Hamerlík L, Jacobsen D, Brodersen KP (2011) Low species richness of non-biting midges (Diptera: Chironomidae) in Neotropical artificial urban water bodies. Urban Ecosyst, Published online: 08 February 2011. Available from: http://www.springerlink.com/content/ b1701w4288741q00/fulltext.pdf
- Militar IG (1998) Atlas geográfico de la República Argentina. Instituto Geográfico Militar, Buenos Aires, p 95
- [INDEC] Instituto Nacional de Estadística y Censos (2010) Censo Nacional de Población, Hogares y Viviendas 2010: total del país, resultados provisionales. Primera edición. Argentina: Ministerio de Economía y Finanzas Públicas, Available from: http://www.indec.mecon.ar
- Koperski P (2010) Urban environments as habitats for rare aquatic species: the case of leeches (Euhirudinea, Clitellata) in Warsaw freshwaters. Limnologica 40:233–240
- Lopretto EC, Tell G (eds) (1995) Ecosistemas de aguas continentales. Metodologías para su estudio. Vol. III. Ediciones Sur, La Plata, p 1401
- Magurran AE (2004) Measuring biological diversity. Blackwell, Oxford, 256
- McIntyre NE (2000) Ecology of urban arthropods: a review and a call to action. Ann Entomol Soc Am 93:825–835
- Merritt RW, Cummins KW (eds) (1984) An introduction to the aquatic insects of North America, 2nd edn. Kendal/Hunt, Dubuque, p 722
- Niemelä J (1999) Ecology and urban planning. Biodivers Conserv 8:119–131
- Oertli B, Auderset Joye D, Castella E, Juge R, Lachavanne J (2000) Technical report: Diversité biologique et typologie écologique des étangs et petits lacs de Suisse. Genève (Switzerland): Laboratoire d'écologie et de biologie aquatique, Université de Genève, 434p. Available from: http://leba.unige.ch/PLOCH/rapport/ ploch1234.htm
- Oertli B, Biggs J, Céréghino R, Grillas P, Joly P, Lachavanne J (2005) Conservation and monitoring of pond biodiversity: introduction. Aquat Conserv: Mar Freshw Ecosyst 15:535–540
- Oertli B, Céréghino R, Hull A, Miracle R (2009) Pond conservation: from science to practice. Hydrobiologia 634:1–9

- Oliva A, Fernández LA, Bachmann AO (2002) Sinópsis de los Hydrophiloidea acuáticos de la Argentina (Insecta, Coleoptera). Monogr Museo Arg Cs Nat 2:1–67
- Paggi AC (2001) Chironomidae, p. 167–193. In: Fernández HR, Domínguez E (eds) Guía para la determinación de los artrópodos bentónicos sudamericanos. Imprenta Central de la Universidad Nacional de Tucumán, Tucumán, p 282
- Peckarsky BL (1984) Predator–prey interactions among aquatic insects, p. 196–254. In: Resh VH, Rosenberg DM (eds) The ecology of aquatic insects. Praeger, New York, p 625
- Ringuelet RA, Aramburu RH, Alonso de Aramburu A (1967) Los peces argentinos de agua dulce. Comisión de Investigaciones Científicas de la Provincia de Buenos Aires, Buenos Aires, p 602
- Rodrigues Capítulo A (1992) Los Odonata de la República Argentina (Insecta). In: de Castellanos ZA (ed) Fauna de agua dulce de la República Argentina, vol 34. Estudio Sigma SRL, La Plata, p 91
- Savard JL, Clergeau P, Mennechez G (2000) Biodiversity concepts and urban ecosystems. Landsc Urban Plan 48:131–142
- Schnack JA (1976) Insecta, hemiptera, belostomatidae. In: Ringuelet RA (ed) Fauna de agua dulce de la República Argentina, vol 35(1). Buenos Aires, Fundación para la educación, la ciencia y la cultura, p 66
- Smith RM, Gaston KJ, Warren PH, Thompson K (2006) Urban domestic gardens (VIII): environmental correlates of invertebrate abundance. Biodivers Conserv 15:2515–2545
- Thomaz SM, Ribeiro de Cunha E (2010) The role of macrophytes in habitat structuring in aquatic ecosystems: methods of measurement, causes and consequences on animal assemblages'compositon and biodiversity. Acta Limnol Brasil 22:218–236
- Vermonden K, Leuven RSEW, van der Velde G, van Katwijk MM, Roelofs JGM, Hendriks AJ (2009) Urban drainage systems: an undervalued habitat for aquatic macroinvertebrates. Biol Conserv 142:1105–1115
- von Ellenrieder N, Fenández L (2000) Aquatic coleoptera in the subtropical-pampasic ecotone (Argentina, Buenos Aires): species composition and temporal changes. Coleopt Bull 54:23–35
- von Ellenrieder N, Perez Goodwyn PJ (2000) Species composition and temporal variation of aquatic Heteroptera (Insecta) in the subtropicalpampasic ecotone in Argentina. Rev Brasil Etomol 44:43–50
- Williams P, Whitfield M, Biggs J, Bray S, Fox G, Nicolet P, Sear D (2003) Comparative biodiversity of rivers, streams, ditches and ponds in an agricultural landscape in Southern England. Biol Conserv 115:329–341
- Wolf CF, Moorhead DL, Willig MR (1999) Urban playas of the southern high plains. The influence of water quality on macroinvertebrate diversity and community structure, p. 667–689. In: Batzer DP, Rader RB, Wissinger SA (eds) Invertebrate in freshwater wetlands of North American: Ecology and Management. Wiley, New York, p 1120
- Yli-Pelkonen V, Niemelä J (2005) Linking ecological and social systems in cities: urban planning in Finland as a case. Biodiver Conserv 14:1947–1967
- Zapparoli M (1997) Urban development and insect biodiversity of the Rome area, Italy. Landsc Urban Plan 38:77–86